

ACCESSIBLE TOURISM TO MADRID



MADRID!

AZA MAYOR TOURIST CENTER

Plaza Mayor 27, 28012 Madrid Phone: 34 91 454 44 10

turismo@esmadrid.com www.esmadrid.com/en







SELECT A CATEGORY







INFORMATION





THEATRES



MONUMENTS



TRADE FAIRS



SHOPPING



LEISURE



GASTRONOMY



TRANSPORT



+ INFORMATION



ACCOMMODATION











ROUTES







MUSEUMS



THEATRES



MONUMENTS



TRADE FAIRS



SHOPPING



RECREATIONAL ACTIVITIES



GASTRONOMY



PLAZA MAYOR TOURIST CENTER Plaza Mayor 27, 28012 Madrid Tel: +34 91 454 44 10

MADRID FOR ALL
ACCESSIBLE TOURISM GUIDE

Metro: Sol/Ópera

turismo@esmadrid.com +info: www.esmadrid.com/en **TRANSPORT**



+INFORMATION







1.	INTRODUCTION4
2.	METHODOLOGY 5
3.	HOW TO USE THE GUIDE7
4.	ACCESSIBLE TOURISM ROUTES
	ROUTE 1: Paseo del Arte or Art Walk 10
	ROUTE 2: Royal Palace and
	its surroundings
	ROUTE 3: Gran Vía
	ROUTE 4: Barrio de las Letras or
	Writers Quarter
	ROUTE 5: Salamanca District
	ROUTE 6: Chueca District
	ROUTE 7: Argüelles
5.	ACCESSIBLE TOURISM RESOURCES 39
	Madrid City Hall's tourist assistance and 39 information centres and information points
	Ouided tour programme
	Museums and exhibition spaces 55
	Theatres and cinemas
	Monuments
	Congress and trade fair facilities

	Shopping centres	309
	▼ Recreational activities	323
	Restaurants	341
6.	TRANSPORT	397
	Madrid Barajas Airport	398
	Metro network	398
	Municipal bus network	402
	Eurotaxi	404
	► Long distance and suburban trains	404
	Adapted vehicle rentals	405
	Accessible public parking	406
7.	ADDITIONAL INFORMATION OF INTEREST	410
	Available care-giver services	410
	Miring and purchasing of specialisedhelp services	411
	Repair workshops and technical assistance	413
	Clinics and hospitals equipped to deal with people with disabilities	413
	Emergency telephone numbers for Madrid	414
	Entities related to accessible tourism	415
8.	GLOSSARY	417



elcome to Madrid, undoubtedly one of the world's most vibrant and exciting cities. An all-encompassing city, with an endless array of leisure, art and culture, entertainment, gastronomy and shopping activities... Committed to accessibility and tourism, in recent years the city has taken great strides to adapt and improve its tourism infrastructures.

Providing visitors with this tool, the guide, now in its second edition, is a wonderful example of the major social integration programme headed by Madrid City Hall. The aim of this guide is to help visitors to Madrid, whether on holiday or on business, to plan their stay better. The easy-to-read format contains practical and accurate information about accessibility to tourist establishments, as well as guides to discover the city.

To this end, the guide has engaged the professional services of accessibility experts, particularly PREDIF (Spanish Representative Platform for the Physically Disabled), as well as different associations and entities with ties to tourism, and we would especially like to highlight the collaboration of hotels and hostels, restaurants, public transport operators, museums, cinemas and theatres, shopping centres, markets, trade fair and conference centres. They have all carried out a wonderful job for which we would like to thank them.

In addition to this guide, other activities within the tourism sector involving accessibility issues are also being carried out, such as the annual guided tour programme that has been specially developed for people with disabilities, as well as the continued adaptation and modernising of the tourist information centres. We hope that by providing you with this guide, you can make the very most of their visit to Madrid - truly a city for all.





ne of the regular requests made by disabled people is that they receive detailed information about accessibility to tourist attractions, their characteristics and services available, so that they too can get on with their daily activities just like everyone else by being able to select establishments that are best adapted to their particular needs.

To this end, the Madrid Visitors & Convention Bureau has produced this guide, which provides detailed and objective information about tourist activities and accommodation of different kinds and in different parts of the city that are accessible to those with physical, visual and hearing disabilities.

The guide does not subjectively rate the level of disabled access offered by individual establishments. It does, however, describe the specific characteristics of each one, thus enabling each person to choose the hotel, restaurant or other attraction which best suits their needs.

Prior to the compilation of this guide, the Madrid Visitors & Convention Bureau Tourist Office carried out an analytical and diagnostic study of accessibility to Madrid's tourist resources and accommodation, supported by PREDIF (Spanish Representative Platform for the Physically Disabled), and with the collaboration of tourism business associations such as the AEHM (Madrid Hotel Business Association) and the AEHCAM (Madrid Hostel and Guest House Business Association).

As a first step, a telephone survey was carried out to pinpoint those places to stay in Madrid which have at least one room reserved for people with reduced mobility (PRM). Once identified, these sites were visited by PREDIF's technical team, who performed an evaluation of each one's accessibility and highlighted both the positive points, and areas where there was room for improvement.

To help disabled visitors make the most of their stay in Madrid, the guide identifies 7 city tours that are accessible, or are at least feasible for people with reduced mobility. Tourist resources along each route which meet minimum standards of disabled accessibility have been identified so as to ensure that visitors with disabilities can access, use and enjoy the majority of services provided. These resources include museums, theatres, cinemas, restaurants and shopping centres, amongst others.

Other Madrid resources have also been evaluated which, even though not included on any of the routes mentioned above, are of particular interest to visitors. Other museums, restaurants and shopping centres have been included, details of which have been obtained through secondary sources.

To complete the study of all establishments, Diagnostic Accessibility Forms were used to determine the minimum standards which had to be met in order for any given establishment to be considered accessible. This tool was agreed to and endorsed by various specialist organizations, such as CEAPAT (the National Centre for Personal Autonomy and Specialised Assistance, under the auspices of the Ministry of Health, Social Services and Equality), PREDIF, FESORCAM (Community of Madrid Federation for the Deaf), and Via Libre (a company belonging to the ONCE Foundation).

The information gathered from this field work was used to prepare diagnostic reports, which were subsequently sent to the surveyed establishments.

It is worth highlighting the fact that specialised consultancy services in universal access and design for all were provided free of charge to tourist establishments to dispel any doubts and provide advice on possible accessibility solutions and improvements.

It should be pointed out that not all the establishments that appear in this guide are 100% accessible. All of them do however meet certain minimum criteria and provide amenities which ensure that visitors with special needs can gain access to, and enjoy the services provided.

The making of this guide would not have been possible without the participation of the city's tourism sector, especially that of the city's hoteliers, restaurateurs, cultural institutions and leisure facilities. They have all shown great interest and made a huge effort, aware of the importance of accessibility in our society, and they are to be thanked for their great work and high degree of professionalism.



ACCESSIBLE TOURIST ROUTES

The guide suggests a total of seven interesting tourist routes that are suitable for people with reduced mobility (PRMs). For each one, accessible tourism resources are clearly marked along the route, such as tourism offices, museums, theatres, restaurants, monuments, shopping centres and recreational activities.

ACCESSIBLE TOURISM RESOURCES

This section provides information on accessibility to the main tourism resources in Madrid, and about the services they provide to people with disabilities. The information provided allows visitors to assess if the establishment and the services it provides are suitable for their particular disability and their requirements.

Resources have been classified into the following categories:

- Tourism offices
- Museums and exhibition spaces
- Theatres and cinemas
- **Monuments**
- Congress and trade fair facilities
- Shopping Centres
- Recreational activities
- Restaurants

Of the 127 resources published in this guide, 95 received on-site visits and assessments by the Madrid Visitors & Convention Bureau, checking their degree of accessibility, whereas the information concerning the remaining 32 resources have been obtained through secondary sources.

¹ The public opening times of all tourist facilities published in this guide correspond to those of 2012.



HOW TO USE THE GUIDE

TRANSPORT

So that visitors can immediately, easily and conveniently get around the whole city, the guide also contains information about Madrid's public transport infrastructures and networks, both mass public transport, and services that take you from door to door.

- Madrid-Barajas Airport
- Metro network
- Municipal bus network
- Long distance and suburban trains
- Renting adapted vehicles
- Accessible public parking

A number of contacts numbers are also provided where information can be requested about services available to people with reduced mobility.

ADDITIONAL INFORMATION OF INTEREST TO VISITORS WITH DISABILITIES

- Available care-giver services
- Hiring and purchasing of specialised help services
- Repair workshops and technical assistance
- Clinics and hospitals equipped to deal with people with disabilities
- Emergency telephone number for Madrid
- Entities related to Accessible Tourism


ACCOMMODATION

The CD also contains an additional file with comprehensive information about the 162 places to stay in Madrid that have at least one room reserved for People with Reduced Mobility (PRMs).















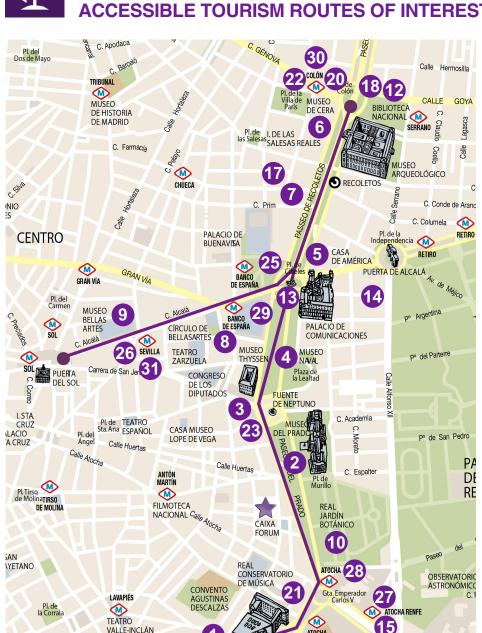


PASEO DEL ARTE OR ART WALK

ROUTE 1: PASEO DEL ARTE OR ART WALK

Discover one of the world's most incredible tourist and cultural routes. Admire its museums, its architecture, gardens, avenues, fountains and monuments which adorn the length of the Paseo del Prado, Calle de Alcalá, Puerta del Sol and the Paseo de Recoletos.

It's worth noting that this part of Madrid is home to 3 of the world's most prestigious art museums: the Prado, the Reina Sofia and the Thyssen-Bornemisza. You can also visit other less well-known but equally interesting museums and art galleries in the same area, such as the Naval Museum, the Royal Botanical Gardens, San Fernando Royal Academy of Fine Arts or Casa de América.





Monuments. Museums and Exhibition Rooms

- Reina Sofía Museum
- Prado Museum
- Thyssen Bornemisza Museum
- 4 Naval Museum
- Casa de América or Museum of the Americas
- Wax Museum
- Mapfre Foundation
- Circle of Fine Arts
- 9 San Fernando Royal Academy of Fine Arts and the National Museum of Chalcography
- 10 Royal Botanical Gardens
- 1 Royal Tapestry Factory
- National Library
- Centrocentro Cultural Centre
- Museum of Decorative Arts
- 15 National Museum of Anthropology
- Casa Encendida Cultural Centre

Theatres and Show Halls

María Guerrero Theatre (National Drama Centre)

- 18 Fernán Gómez Theatre and **Exhibition Rooms**
- Oirco Price Theatre

Tourist Information Points

- Colón Tourism Centre
- Art Walk Tourist Information **Point**

Restaurants and Bars

- 22 VIPS C/ Génova 27
- VIPS Plaza Cánovas del Castillo
- Restaurant at the Reina Sofía Museum

Parking

- 25 Cintra Public Parking, Plaza Cibeles
- 26 Sevilla 24hr Parking, Calle Alcalá 3

Metro Stations

- 27 Atocha Renfe 🔕 🔇
 - Atocha (
- Banco de España 🔝
- Colón (A)
- Sevilla 🔕
- See Caixa Forum on route 4

CIRCO

ENCENDIDA

CENTRO DE ARTE

REINA SOFIA

MONUMENTO VÍCTIMAS 11-M

ATOCHA 11



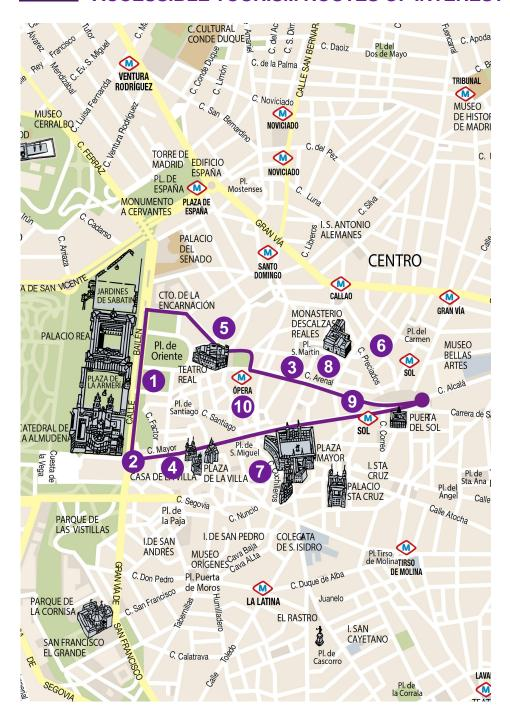




ROUTE 2: ROYAL PALACE AND ITS SURROUNDINGS

Starting from the heart of Madrid, the Puerta del Sol, kilometre zero, the starting point for all of Spain's major arterial road, one can pass through one of the city's biggest pedestrianized areas, free or architectural barriers, home to a wide range of shopping, cultural and leisure activities. Recently pedestrianized, enjoy a stroll along Calle del Arenal, through Plaza de Isabel II and around the magnificent and unforgettable Plaza de Oriente, where the majestic eighteenth-century, classic-baroque styled Royal Palace, stands beside the Almudena Cathedral, dedicated to the Patron Saint of Madrid.

ACCESSIBLE TOURISM ROUTES OF INTEREST





Monuments, Museums and Exhibition Rooms

- Royal Palace
- Almudena Cathedral
- Casa de las Alhajas, Caja Madrid Foundation
- Centro Sefarad Israel

Theatres and Show Halls

6 Royal Theatre

Restaurants and Bars

- 6 El Corte Inglés Restaurant, Calle Preciados
- San Miguel Market

Parking

8 24 hr parking. Plaza de las Descalzas

Metro Stations

- 9 Sol 🔕 🚯
- Ópera





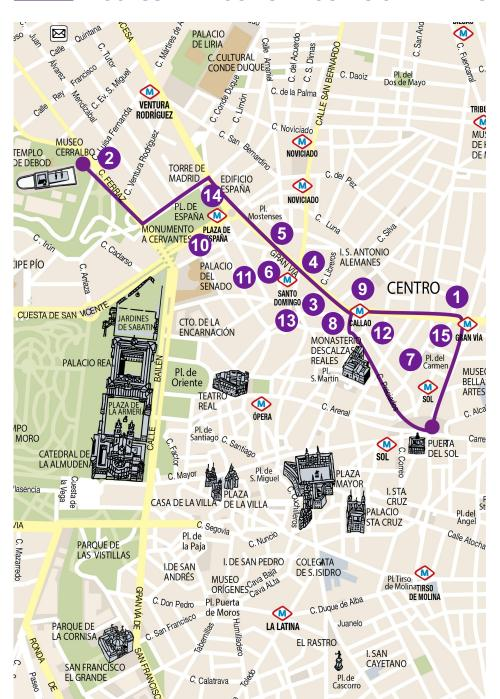


GRAN VÍA

ROUTE 3: GRAN VÍA

It could quite easily be known as either the shopping route or the show route, as most of the route takes you along the Gran Via, the colossal avenue in the centre of Madrid, which celebrated its centenary in 2010, and is chock-a-block with major theatres, cinemas and show halls, all manner of shops, hotels, cafes and restaurants; all housed in beautiful buildings designed by such prominent architects as Antonio Palacios, Pedro Muguruza and José López Sallaberry. We also suggest a stroll along Calle Montera and Calle Preciados, the latter being one of the most vibrant and most expensive shopping streets in the world, replete with some wonderful shopping opportunities.

ACCESSIBLE TOURISM ROUTES OF INTEREST





ROUTE 03

Monuments, Museums and Exhibition Rooms

- 1 Telefónica Foundation
- 2 Cerralbo Museum

Theatres and Show Halls

- 3 Rialto Theatre
- 4 Compac Theatre
- 6 Coliseum Theatre
- Lope de Vega Theatre

Restaurants and Bars

- Garbo Restaurant
- 8 El Corte Inglés Restaurant, Plaza de Callao

Parking

- 9 24 hr parking, Plaza María Soledad Torres
- 10 24 hr parking, Plaza España
- 10 24 hr parking, Calle Isabel la Católica No. 12

Metro Stations

- 12 Callao 🔕 🚯
- Santo Domingo
- Plaza de España (§)
- Gran Vía



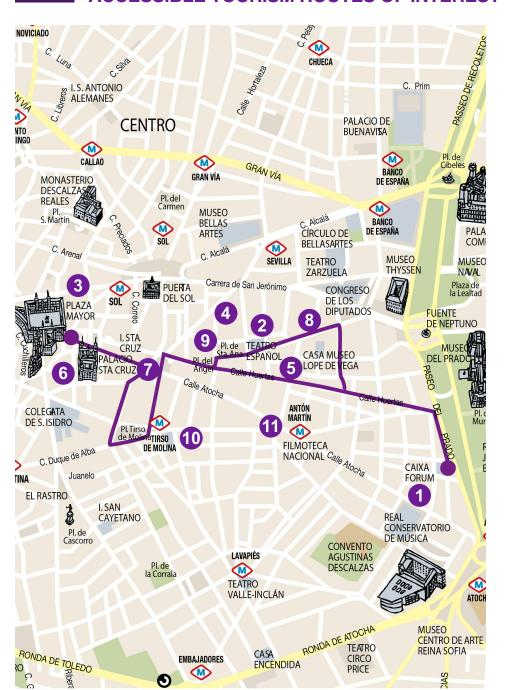




ROUTE 4: BARRIO DE LAS LETRAS OR WRITERS' QUARTER

The route connects the Plaza Mayor, the very heartland of Hapsburg Madrid, with the final stretch of the Paseo del Prado, home to the Caixa Forum, a social and cultural centre and one of the city's best examples of contemporary architecture, providing activities suitable for all audiences in an unbeatable location, and which has been adapted for people with disabilities. The route stays mostly within the Barrio de las Letras or Writers' Quarter, one of the most picturesque areas, and very popular for taking a walk. For the most part pedestrianized, with recent improvements to the accessibility of its streets and squares, notably Plaza de Santa Ana, Plaza de Tirso de Molina and Calle de las Huertas.

ACCESSIBLE TOURISM ROUTES OF INTEREST





ROUTE **04**

Monuments, Museums and Exhibition Rooms

Caixa Forum

Theatres and Show Halls

2 Español Theatre

Tourist Information Points

Plaza Mayor Tourism Centre

Restaurants and Bars

- Mesón Cinco Jotas
- 5 Tapas Bar Restaurant

Parking

- 6 Underground parking, Plaza Mayor
- Underground parking, Plaza de Jacinto Benavente
- Underground parking, Plaza de las Cortes
- Underground parking, Plaza de Santa Ana

Metro Stations

- Tirso de Molina 🐧
- 1 Antón Martín 🔝





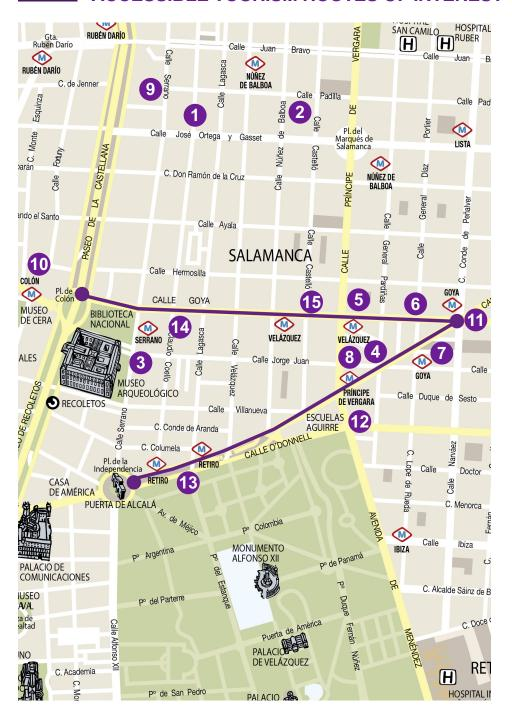


SALAMANCA DISTRICT

ROUTE 5: SALAMANCA DISTRICT

Discover the Barrio de Salamanca, which gets its name from the Marqués de Salamanca, the man behind the start of its construction in 1857. Its streets boast numerous nineteenth- and twentieth-century buildings of great architectural importance. On cultural fronts, the district is home to the National Archaeology Museum and the Juan March Foundation, a wonderful venue for concerts, temporary exhibitions and fascinating seminars. The route culminates with the Puerta de Alcala, one of Madrid's most emblematic structures. In addition to its wonderful setting, this privileged area of the city is renowned for its shopping, with the proliferation of boutiques along Calles Goya, Serrano, Lagasca, Ortega y Gasset and Hermosilla, known as Madrid's Golden Mile.

ACCESSIBLE TOURISM ROUTES OF INTEREST





ROUTE 05

Monuments, Museums and Exhibition Rooms

- Carlos Amberes Foundation
- 2 Juan March Foundation
- 3 National Archaeology Museum

Theatres and Show Halls

- 4 Nuevo Alcalá Theatre
- 5 Conde Duque Cinema, Goya

Restaurants and Bars

- 6 El Corte Inglés Restaurant "La Máquina"
- El Corte Inglés Restaurant Calle Goya 76
- VIPS Calle Alcalá

Shopping Centres

ABC Serrano

Metro Stations

- Oclón 🔝
- 🛈 Goya 🔊 🚷
- 😰 Príncipe de Vergara ᠺ
- 13 Retiro 🔕
- 🋂 Serrano 🕓
- 15 Velázquez





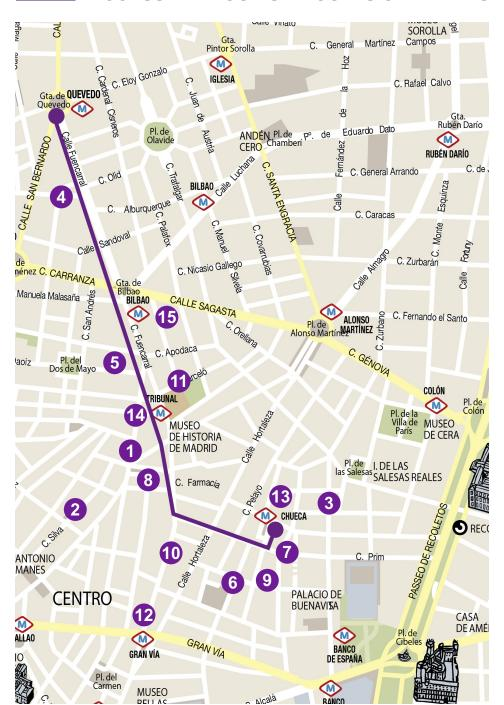


CHUECA

ROUTE 6: CHUECA

The district of Chueca-Fuencarral is located in the very heart of Madrid and forms part of the city's historic centre. It gets its name from well-known Spanish composer, Federico Chueca, and is an area of the city replete with history and monuments and with the added attraction of being one of the areas renowned for its great nightlife and shopping. Nowadays it is known the world over as "Chueca" and is the gay district of Madrid par excellence. It is home to numerous shops, bars and restaurants that cater specifically to GLBT clientele and tourists.

ACCESSIBLE TOURISM ROUTES OF INTEREST







ROUTE 06

Monuments, Museums and Exhibition Rooms

- San Ildefonso Parish Church
- 2 San Antonio de los Alemanes Church

Theatres and Show Halls

- Marquina Theatre
- 4 Roxy-B Cinema

Restaurants and Bars

- 5 VIPS, GINOS, STARBUCKS, C/ Fuencarral 101
- STARBUCKS, C/ Infanta 40
- San Antón Market

Shopping Centres

Mercado de Fuencarral

Parking with a lift

- Underground parking, Plaza del Rey 8
- Underground parking, Plaza Vázquez de Mella 4
- 10 Underground parking, Plaza Tribunal

Metro Stations

- 12 Gran Vía 🚺
- 13 Chueca (A)
- 🛂 Tribunal ᠺ
- 15 Bilbao 🔝





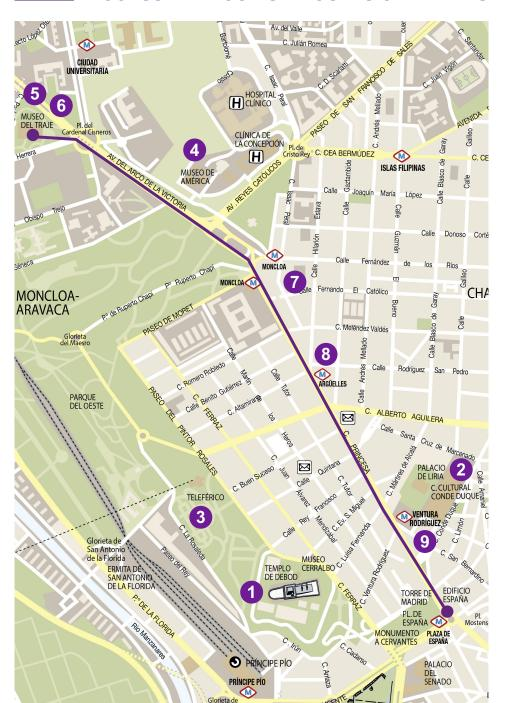
ARGÜELLES

ROUTE 7: ARGÜELLES

The Argüelles tour primarily focuses on the Calle Princesa, one of the city's main thoroughfares. It is named in honour of Princess Isabel de Borbón (1851-1931) who was a local resident. She was greatly admired by the people of Madrid, who gave her the endearing name of "La Chata".

Argüelles comprises spacious tree-lined avenues, a great place to take a stroll as you admire the wonderful 19th and 20th Century residential architecture. Renowned also as one of the great shopping areas of the city, visitors can also enjoy tapas, and the great night life as well as sprawling parkland areas such as the Del Oeste Park, and the Ciudad Universidad campuses. Its rich cultural heritage includes the Debod Temple, dating back over 2000 years, with spectacular views over the city. Not to be missed is a visit to the Conde Duque Cultural Centre, currently one of the most popular galleries and exhibition centres in the city, located in a 18th Century building with its impressive Spanish Baroque main entranceway. And why not finish off the tour with a visit to the National Museum of the Americas and the National Costume Museum.

ACCESSIBLE TOURISM ROUTES OF INTEREST





Monuments, Museums and Exhibition Rooms

- 1 The Debod Temple
- 2 "Conde Duque" Cultural Centre
- Museum of America
- 5 The Costume Museum

Theatres and Show Halls

Madrid Cable-car (Station: Pintor Rosales)

Restaurants and Bars

6 Restaurant Bokado

Metro Stations

- Moncloa (§)
- 8 Argüelles ()











MADRID CITY HALL'S TOURIST ASSISTANCE 39 **AND INFORMATION CENTRES AND INFORMATION POINTS**

1. Plaza Mayor Tourism Centre	41
2. Colón Tourism Centre	44
3. Tourist assistance and information points	47
4. Foreign tourist assistance service (SATE)	50

Madrid Tourism Centre - Plaza Mayor. Awarded the Universal Accessibility Management System Certification - UNE 170001-2



Tourist Assistance and Information Services. Awarded the Q for Quality Tourism Standard Certification - UNE 187003 for Tourist Offices







ZA MAYOR TOURISM CENTRE





PLAZA MAYOR TOURISM CENTRE

Plaza Mayor, 27 28012 Madrid

Web: www.esmadrid.com/en www.madrid.es Email: turismo@esmadrid.com

Opening times: Open every day from 9:30 to

Metro and Cercanías (suburban train network)
with lift: Sol

Bus: 3, 5, 15, 17, 18, 20, 23, 31, 35, 50, 51, 52, 53, 65 and 150

Accessible parking: Parking Plaza Mayor

CUSTOMER CARE

- Customer care personnel have some knowledge of the Spanish Sign Language (SSL). There is a magnetic induction loop available at one of the customer care desks.
- Visitors are provided an accessible tourism guide with comprehensive information for people with a physical disability, the visually and hearing impaired about tourism resources in Madrid (accommodation, culture, restaurants. shopping, transport, etc.).
- Guide dogs and assistance dogs are allowed.
- Specially adapted guided tours of the city's historic centre are available, suitable for the physically and mentally disabled, and the visually and hearing impaired. There are some standard tours for people with or without disabilities.
- The Tourism Centre has been awarded the Universal Accessibility Management System Certification by AENOR.

ACCESS

- Access is via the entrance of the old Casa de la Panaderia. It has double doors which lead to the interior, and which always remain open during public opening hours. The doorway is more than 1.50 m wide. On the outside of the building, in front of the door, is a stairway lowered by means of a ramp with an incline of 19.4%. the ramp is 40 cm long, and is the same width as the doorway.
- Next to the entrance is the door through which one enters directly into the office of tourism. This door is made of glass and opens on both sides. Its presence is indicated by a strip of contrasting colour, and it is 97 cm wide. It has a stainless steel pull handle at a height of 1.06 m.



MADRID CITY HALL'S TOURIST ASSISTANCE AND INFORMATION CENTRES AND INFORMATION POINTS











ACCESSIBILITY - PHYSICALLY DISABLED

Customer service desk

Located in the main hall, with a height of 80 cm and an approach area suitable for wheelchair users.

Information and ticket-sales desk for guided tours

With a height of **86 cm** and an approach area suitable for wheelchair users.

Other amenities	Location	Access	Main characteristics
Foyer 1. Tourist information, self-help, guided tours	Ground floor		Rest area equipped with benches with armrests.
Foyer 2. Tourist information and new technology	Ground floor	Accessible	The foyer is equipped with a virtual access point to tourist information, comprising 4 tactile screens with an interactive software which provides visitors with the information they require. A screen is located at a height suitable for wheelchairs users. Information can be printed off and later collected from the customer care desk.
Shop	Ground floor	Accessible	The interior of the shop has been reduced to allow for turning manoeuvres by wheelchair users.
Internet access point	Ground floor	Accessible	Equipped with 3 computers with Internet access that are provided for visitors. None of them are at a suitable height for wheelchair users.



ACCESSIBILITY - VISUALLY IMPAIRED

Information, signage and customer care

Plan in relief and in Braille at the 2nd door showing tours and services available. Tactile footpaths from the 2nd door up to the customer care desk and the shop.

Customer care desk with the legend in Braille to indicate the different services available.

Visitors are provided a variety of different brochures with information on Madrid in Braille.

The computers with access to the Internet is not equipped with a screen reader.

Specially adapted guided tours for the visually impaired. Standard guided tours aimed at people with or without disabilities, that are suitable for people with some visually impairment.

Mp4 and iPod device for downloading 2 self-guided tours: Paseo del Arte (Art Walk) and Madrid de los Austrias (Hapsburg Madrid).



ACCESSIBILITY - HEARING IMPAIRED

Information and customer care

Equipped with a magnetic induction loop.

Customer care staff have some knowledge of Spanish Sign Language (SSL). Specially adapted guided tours for the hearing impaired.



CCESSIBILITY - MENTALLY DISABLED

Customer care

There are specially adapted tours for the mentally disabled.





MADRID CITY HALL'S TOURIST ASSISTANCE AND





COLÓN TOURISM CENTRE

Plaza de Colón (underground pedestrian walkway accessed from the Paseo de la Castellana (on the Calle Génova side) and Calle Gova) 28046 Madrid

Web: www.esmadrid.com/en Email: turismo@esmadrid.com

Opening times: Open every day from 9:30 to 20:30

Metro without lift: Colón

Bus: 5, 14, 27, 45, 53 and 150

Accessible parking: Underground parking in Paseo de Recoletos

ACCESS

- The Colón tourism centre is located in the former underground pedestrian walkway in Plaza de Colón which was transformed in 2007 into a tourist information centre for visitors and which continues to be used as a pedestrian walkway.
- There are **4** entranceways, **3** with stairs and one via a panoramic lift with which you can gain direct access to the centre from the street.
- Two of the entranceways via stairs are identified visually on the outdoor screens and posters which show information about the city and the notice boards of the Centre.
- The access doors to the centre which correspond to the 3 stairways, each have automatic sliding glass doors. They are indicated by large circles with a contrasted colour. The width is greater than 1.20 m.
- All rooms at the centre are located on the same floor.









ACCESSIBILITY - PHYSICALLY DISABLED

ROUTE

Customer service desks: there is one at each end of the office. Height: 74 cm **Panoramic Lifts** No. of lifts: 1. connects with the centre Route: accessible up to the door Height of call buttons: 87 cm Door width: 100 cm Width and depth of cab: 196 and 152 cm Height of lift buttons: 86-94 cm Height of handrail: 82 cm

Other amenities	Location	Access	Main characteristics
service rooms	Ground floor next to the entranceways at either end.		Equipped with benches to allow visitors to rest.
"Discovery" room	Ground floor	Accessible	This is an enclosed room with a capacity of 72 . Chairs are removable. Wheelchair users can access the platform via a ramp with a width of 90 cm and a length of 2.05 m with an incline of 15.9% .
Access Internet point	Ground floor	Accessible	There are 8 computers with Internet access available to visitors. None of them are at a height that is suitable for wheelchair users.

CUSTOMER CARE Guide dogs and assistance dogs are allowed. Customer care staff have some knowledge of Spanish Sign Language (SSL). ■ Visitors are provided an accessible tourism guide with comprehensive information for people with a physical disability, the visually and hearing impaired about tourism resources in Madrid (accommodation, culture, restaurants, shopping, transport, etc.).



MADRID CITY HALL'S TOURIST ASSISTANCE AND **INFORMATION CENTRES AND INFORMATION POINTS**



ACCESSIBILITY - VISUALLY IMPAIRED

Information and Signage

At the Calle Goya entranceway, after going down the stairs, there is a plan in relief and in Braille with the design of the centre and the services that the centre provides.

Visitors are provided tourist information brochures about Madrid in Braille.

Computers with access to the Internet not equipped with a screenreader.

Panoramic Lift		
Cab with audio signals: yes	Lift buttons in contrasting colour: yes	
Keypad with numbers in relief: yes	Keypad with numbers in Braille: yes	
Access stairwell		
Edge of stairs marked with a non-slip strip in a contrasting colour: no	Side protection skirting board of ≥ 12 cm on both sides: yes	
Steps have a riser: yes Steps have nosing: no	All steps are the same height: yes	
The space under the stairs is blocked off: there is none	Handrail on either side: yes	
Continuous handrails on half-landings: yes	Handrail extends at top and bottom of stairs: yes	
Strip of surface of a different texture and contrasting colour at the		



ACCESSIBILITY - HEARING IMPAIRED

Service desk and audiovisual rooms

top and bottom of the stairs: no

Not equipped with a magnetic induction loop.

Lifts

/isual signs indicating the floor and	Emergency button with a light to
lirection of movement, both	show that the emergency call has
nside and outside the cab: ves	been received: ves











TOURIST ASSISTANCE AND INFORMATION POINTS

PLAZA MAYOR TOURISM CENTRE

Plaza Mayor, 27 (Casa de la Panadería)

3, 5, 15, 17, 18, 20, 23, 31, 35, 50, 51, 52, 53, 65 and 150

Sol / Ópera ((with lift)

Monday to Sunday from 09:30 to 20:30.

COLÓN TOURISM CENTRE

Plaza de Colón (underground pedestrian walkway between calles Génova and Goya) 5, 14, 27, 45, 53 and 150

Colón / Serrano (without lift)

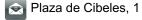


Monday to Sunday from 09:30 to



MADRID CITY HALL'S TOURIST ASSISTANCE AND **INFORMATION CENTRES AND INFORMATION POINTS**

CENTROCENTRO. PALACIO DE CIBELES



1, 2, 5, 9, 10, 14, 15, 20, 27, 34, 37, 45, 51, 52, 53, 74, 146, 150, 202 and 203

Banco de España (without lift) Atocha Renfe, Line 1 (with lift)

Tuesday to Sunday and public holidays, from 10:00 to 20:00 Closed Monday and 1 May.

PLAZA DE CIBELES

Boulevard, on the corner of Paseo del Prado. Opposite the bus stop

Banco de España (without lift)

1, 2, 5, 9, 10, 15, 20, 27, 34, 37, 45, 51, 52, 52, 53, 74, 146, 150 and 202

Monday to Sunday from 09:30 to

PLAZA DE CALLAO

Plaza de Callao, on the corner of Calle Preciados

Callao (with lift)

1, 2, 44, 46, 74, 75, 146, 147, 148, 133 and 202

Monday to Sunday from 09:30 to 20:30.

PASEO DEL ARTE / ART WALK

Glorieta del Emperador Carlos V (Atocha), on the corner of Calle Santa Isabel

Atocha (without lift)

6, 10, 14, 19, 26, 27, 32, 34, 37, 54, 57 and 69

Monday to Sunday from 09:30 to 20:30.

MADRID-BARAJAS AIRPORT, TERMINAL 4

Arrival halls 10 and 11

Aeropuerto T4 (with lift)

200 and 204

Monday to Sunday from 09:00 to 20:00.

MADRID-BARAJAS AIRPORT, TERMINAL 2

Arrivals. Between arrival halls 5 and 6

Aeropuerto T2 (without lift)

200 and 204

Monday to Sunday from 09:00 to 20:00.









MOBILE TOURIST INFORMATION UNIT

Vehicle equipped with the very latest technology from the tourist information service, right on the street and which can swiftly get anywhere in the city

Variable location, depending on the time of year. More information available on 91 454 44 10

Monday to Sunday from 09:30 to 20:30.

MORE INFORMATION

Telephone: (+34) 91 454 44 10 Fax: (+34) 91 531 00 74

Web: www.esmadrid.com/en www.madrid.es

Email turismo@esmadrid.com



Monday to Sunday from 09:30 to 20:30.



MADRID CITY HALL'S TOURIST ASSISTANCE AND INFORMATION CENTRES AND INFORMATION POINTS



FOREIGN TOURIST ASSISTANCE SERVICE (SATE)

■ The service aims to provide foreign tourists visiting our city a specialised attention after falling victim to a crime or suffering some other kind of traumatic experience. Said assistance is provided by specially trained staff from the Madrid Tourist Board and the National Police Force.

FOREIGN TOURIST ASSISTANCE SERVICE (SATE)

- Calle Leganitos,19 (Central Police Station) 28013 Madrid
- (1) 24 hours crime-line: 902 102 112
- Email: satemadrid@esmadrid.com
 Web: www.esmadrid.com/satemadrid
- Every day from 09:00 to 24:00.
- Santo Domingo / Plaza de España / Callao













GUIDED TOUR PROGRAMME





GUIDED TOUR PROGRAMME



GUIDED TOUR PROGRAMME

SPECIALLY ADAPTED GUIDED TOURS

For users who require the service, a number of guided tours have been specially adapted to the needs of the physically or mentally disabled as well as those with a hearing impairment. We are assisted by sign language interpreters and guides experienced in working with people with disabilities, and we provide a barrier-free itinerary as well as content that is consistent with the level of participation of the group, amongst others. These tours are free of charge to people with disabilities and their companions. Simply ask for the adapted tour programme from any tourist information point.

GUIDED TOUR PROGRAMME 51

52



GUIDED TOUR PROGRAMME







STANDARDISED GUIDED TOURS

■ Throughout the year, the guided tour programme provides a variety of entertaining tours that allow visitors can discover the city. These are available in up to seven different languages (Spanish, English, French, German, Italian, Portuguese and Japanese). Some of these tours are also suitable for the physically disabled and visually impaired, as they have been specially chosen for their location, providing a barrier-free itinerary.

OFFICIAL GUIDED TOUR PROGRAMME

Plaza Mayor, 27 (Casa de la Panadería) 28012 Madrid

Telephone: 91 454 44 10

Web: www.esmadrid.com/en

Email: visitasguiadas@esmadrid.com

turismoaccesibleptm@esmadrid.com

MADRID TOURISM CENTRE

Ticket counters: payment in cash Mon.-Sun. 9:30 to 20:30.

Telesales 902 221 424
Caja Madrid ATM network
www.entradas.com

Metro: Sol / Ópera







MUSEUMS AND EXHIBITION ROOMS	55
Establishments visited	
1. The National Library: exhibition rooms and auditorium	58
2. Caixa Forum Madrid	64
3. Casa de América	68
4. Centro Sefarad Israel	
5. Conde Duque Cultural Centre	
6. Circle of Fine Arts	
7. Caja Madrid Foundation	
8. Carlos de Amberes Foundation	
9. Juan March Foundation	
10. Lázaro Galdiano Foundation	
11. Mapfre Foundation	
12. Telefónica Foundation	
13. La Casa Encendida	
14. Matadero Madrid	
15. National Museum of Archaeology	
16. National Calchography Museum	
17. Cerralbo Museum	
18. Museum of America	
19. Wax Museum	
20. Museum of the San Fernando Royal Academy of Fine Arts	
21. Aircraft Museum	
22. Railway Museum	
23. Prado Museum	
25. The Costume Museum	
26. National Museum of Anthropology	
27. National Museum of Decorative Arts	
28. National Museum of Science and Technology	
29. Naval Museum	
30. Reina Sofia Museum	
31. Sorolla Museum	
32. Thyssen-Bornemisza Museum	
33. Museum for the blind	
34. Royal Tapestry Factory	
35. Bernabéu Tour. Santiago Bernabéu Stadium	





MUSEUMS AND EXHIBITION ROOMS

Establishments, details of which supplied from secondar	y source
36. Palacio de Cristal de La Arganzuela Greenhouses	20
37. Public Art Museum	20
38. Contemporary Art Museum	21
39. City Museum	21
40. San Antonio de la Florida Shrine and Museum	21
41. Museum of the Origins. Casa de San Isidro	21
42. National Museum of Natural Sciences	21
43 National Mint Museum	21





THE NATIONAL LIBRARY: EXHIBITION ROOMS AND AUDITORIUM

Paseo de Recoletos, 20 28001 Madrid

Telephone: 91 580 78 23/48

Web: www.bne.es

Opening times: Tuesday to Saturday from 10:00 to 21:00. Sundays and public holidays: from 10:00 to 14:00. Closed Monday.

Metro with lift: Renfe: Recoletos
Metro without lift: Colón and Serrano, Line 4

Bus: 1, 5, 9, 14, 19, 21, 27, 37, 45, 51, 53, 74 and 150

Accessible parking: Underground parking at Plaza del Descubrimiento-Centro Colón.

The Spanish National Library, formerly the Book Museum, provides the public with an educational, cultural and entertaining insight into this prestigious institution with detailed information about its collections, the day-to-day operations and its history. Suitable for all ages.

Only the areas of the library that are open to the public were assessed: the temporary exhibition rooms, the museum with its two multipurpose audiovisual rooms and the Auditorium. All the above are accessible from the ground floor via the lift.

CUSTOMER SERVICE

- Customer care staff have not been trained in dealing with the different needs of people with disabilities.
- Customer service staff do not know Spanish Sign Language (SSL).
- Assistance dogs are permitted.
- There are no magnetic induction loops available for the hard of hearing to take part in museum activities (guided tours, talks...).
- Wheelchairs, walking sticks and portable benches are not provided to visitors.
- There is an emergency evacuation plan in place that takes into consideration individuals with disabilities.

GUIDED TOURS

- Guided tours are available for groups of people with disabilities upon prior request.
- Requests to carry out any specially adapted activities should be made via the general information telephone number or email.



ROUTE 01

ACCESS

- The entrance to the National Library is level with the street. It has a clearance width of > 2 m.
- Along the main façade, the accessible entrance is via the North Gate or *Puerta Norte*, the entrance nearest to Colón. The main entrance used to access the areas of the library that are open to the public has a sloped pavement with a 32% incline.
- Visitors enter through a set of manual, outward opening, glass doors with a clearance width of 1 m. There is no signage on the doors.
- Immediately before the customer care desk, visitors must pass through the security scanner and a set of sliding glass doors with movement sensors and a clearance width of **2** m.
- There is no doorbell.
- Immediately before and after the second set of doors is a doormat that is securely affixed to the floor.
- There is an accessible route that takes visitors straight to the reception and help desk.

(4)

ACCESSIBILITY - PHYSICALLY DISABLED

	Information desk. Height of the counter: 79 cm		
Exhibition rooms ("RECOLETOS" and "HIPOSTILA")			
Location and access: Both located on the ground floor and can be access with no changes in floor level.			
Access: set of double outward opening Clearance width: 87 cm doors that are always open			
	Changes in level: none	Clearance width of route: minimum of 120 cm	
	Type of floor: uniform and non-slip	Rest area with benches: it depends on the exhibition	
	Height of models, display units or horizontal glass display cases: 79 cm	Height of computers and interactive screens: depends on the exhibition	
	and 91 cm	0	
	Wheelchair approach areas: front and side	Height, depth and width of approach: 52 cm and 62 cm, 65 cm and 75 cm, 120 cm and 180 cm	
Comments: The furniture and fittings are the standards one unless the exhibition requires different ones			
	Museum		

Location: basement level -1 accessible via lift

The museum exhibition rooms are all located on floor -1. All exhibition rooms can be accessed without changes to floor level or via two walkways with a **10.5%** incline and a length of **4 m**. The floor is non-slip.

Access: always open	Clearance width: 92 cm
Changes in level: none	Clearance width of route: minimum of 120 cm





Type of floor: uniform and non-slip	Rest area with benches: only in the
,	children's area
Height of models, display units or	Height of computers and interactive
horizontal glass display cases: 79 cm	screens: 74 cm
and 91 cm	0
Wheelchair approach areas: front	Height, depth and width of approach:
and side	52 cm and 62 cm, 65 cm and 75 cm,
	120 cm and 180 cm
Comments: For many audiovisual reso	
cial chairs to be able to hear and see t	
The museum has two projection and m	
hold meetings, talks, plays, workshops	and are completely accessible
Audiovisual Room	•
Location: Museum basement floor -1	Route: Accessible via lift
Type of floor: horizontal, uniform	Type of chairs: fixed
and non-slip	0 0
Spaces reserved for PRMs: no	Marked with the International Symbol
	of Access (ISA): no
Lift	No. of lifts: 1
Connects the ground floor with	Accessible up to the door
basement -1 (Museum)	•
Height of call buttons: 110 cm	Door width: 87 cm
Width and depth of cab:	Min. and max. height of lift buttons:
95 and 139 cm	115 cm and 125 cm
Adapted toilets	No. of adapted toilets: 2, an
	adapted cubicle for each sex
Location: next to reception	On the ground floor, accessible
Door: outward opening with a width of	
80 cm	width of 80 cm
Clear turning circle inside (diameter):	7 150 cm
Toilet:	
Seat height: 40 cm	Height of flush mechanism: 74 cm
Width of approach: left hand side	Fixed horizontal grab bar on the right
165 cm, front 120 cm	hand side: 58 – 74 cm
Folding horizontal grab bar on the left	Distance between bars: 57 cm
hand side: 58 - 74 cm	0
Basin:	T
Height and clearance beneath the	Tap: mixer tap easy to use
basin: 70 cm and 57 cm	Many and usin bainbt of bathers
Height of the lower edge of the mirror:	
120 cm	fittings: 90 cm





Other amenities	Location	Access	Main characteristics
Souvenir store	Ground floor next to reception desk	Accessible	Type of counter: one levels Height of counter: 126 cm Sufficient space for a wheelchair: yes
Auditorium	Ground floor	Accessible	No spaces reserved for PRMs. The auditorium is not equipped with a fixed magnetic induction loop nor is it correspondingly indicated. Seating is located in the central part of the hall on a platform with a 3.5% incline to navigate the three 12 cm steps. The front row and the lateral aisles are reserved for PRMs



ACCESSIBILITY - VISUALLY IMPAIRED —

Exhibition rooms		
Location and routes:		
Both are located on the ground floor and can be accessed without		
an changes to the floor level.		
Doors in a contrasting colour:	Glass doors with frames in a	
no	contrasting colour: no	
Changes in level: none	Type of floor: uniform and non-slip	
Type of lighting: uniform and does not produce glare	Free of projecting elements: yes	
Models or plans in relief, with information in Braille: no , although this depends on the exhibition	Interactive elements accessible for visually impaired visitors: no , although this depends on the exhibition	
Descriptive panels		
Backing material: matt	Lettering in a colour which contrasts with the background: yes	
Easy to read font: yes	Size of the lettering: 4 cm	
Comments: Although the panels be, and are understood.	have been customised, they can	







Route: Accessible via lift		
• •		
Type of chairs: fixed		
0		
Images and sounds with audio		
descriptions: no , although this		
depends on the exhibition		
Visitors are provided an information brochure that describes the		
different floors of the museum, the services available in each one		
and the corresponding exhibitions. It is available in different languages.		
Signs the same size: yes , average height of 190 cm and a font size of 4 cm		
Text and symbols: not in relief		
and not in Braille		
v 6		
•		
Control buttons in contrasting		
colours: yes		
Keypad with numbers in Braille:		
yes		
Distinctively textured and contrastingly coloured strip at entrance		
to lift: no		
Emergency System		
Audible alarm system in place in case of emergency: yes		



ROUTE 01



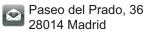
ACCESSIBILITY - HEARING IMPAIRED -

Exhibition rooms and audiovisual rooms		
Brochure with the content of the	Brochure that outlines the	
exhibition: yes	recommended route for the visit: yes	
Audiovisual rooms with magnetic induction loops: no	The narration, dialogue and sounds of the videos are subtitled: the mayority no	
Communal WCs		
Door lock with visual aid to indicate either free or occupied: no	Cubicle doors with a gap underneath to see if there is someone inside: yes	
Lifts	•	
Visual signs indicating the floor and	Emergency button with a light to	
direction of movement, both inside	show that the emergency call has	
and outside the cab: only inside	been received: no	
Emergency System		
Emergency alarm systems with visual alerts: no		





CAIXA FORUM MADRID



Telephone: 91 330 73 00

Web: www.laCaixa.es/ObraSocial

Opening times: Monday to Sunday from 10:00 to 20:00. Free entry to the centre and the exhibitions.

Metro with lift: Atocha Renfe

Metro without lift: Atocha, Banco de España

Bus: 6, 10, 14, 26, 27, 32, 34, 37 and 45

Accessible parking: Underground parking in Plaza de las Cortes.

In the middle of the Paseo del Arte, this old power station has been converted into an unrivalled cutting-edge arts centre and cultural reference point in Madrid, with its temporary exhibitions and famous terraced garden.

CUSTOMER SERVICE

- A wheelchair is available for use by visitors.
- Guide dogs and assistance dogs are permitted.
- None of the customer service staff has any knowledge of Spanish Sign Language (SSL).

GUIDED TOURS

A device is available which allows visitors to hear the tour guide's voice through headphones.

ACCESS

- A level entry through a glass door, which remains open during public opening hours. A curved staircase leads to the lobby. The staircase has a continuous handrail on both sides, and is in 3 sections of 8 steps per section. The steps and risers are of made of stainless steel.
- Wheelchair users enter by using an lift next to the main door. It connects the exterior plaza of the building with the lobby on the first floor; conference rooms, workshops and displays on basement floor -1; and with the auditorium on basement floor -2.



ROUTE



ACCESSIBILITY - PHYSICALLY DISABLED

Decention and Information Deals In th	a labby of the Forum height: 76 am	
Reception and Information Desk. In the lobby of the Forum, height: 76 cm		
Floor access: the building has 7 floors, which are connected by 3 identical interior lifts and 1 exterior access lift.		
Exterior lift	No. of lifts: 1, connecting floors 0 and 1, as well as basement floors -1 and -2	
Route: accessible up to the door	Height of call buttons: 112 cm	
Door width: 78 cm	Width and depth of cab: 106 and 137 cm	
Height of lift buttons: 90-112 cm	Height of handrail: 96 cm	
Interior lift	No. of lifts: 3, connecting all floors	
Route: accessible up to the door	Height of call buttons: 123 cm	
Door width: 98 cm	Width and depth of cab: 130 and 135 cm	
Height of lift buttons: 90-125 cm	Height of handrail: 97 cm ich have been adapted to the needs of	
n's toilets on the first floor and on the a separate cubicle situated on the fourth Symbol of Access (ISA).		
Door: sliding door with a width of 88 cm	Clear turning circle inside (diameter): Ø 150 cm	
Toilet:	• •	
Seat height: 45 cm	Height of flush mechanism: 110 cm	
Width of approach: left hand side 150 cm, front ≥ 120 cm	Fixed grab bar on the right hand side: 75 cm	
Folding grab bar on the left hand side Distance between bars: 70 cm at a height of 68 cm and 82 cm		
Basin:		
Height and clearance beneath the basin: 66 cm and 10 cm	Tap: pressure tap	
Height of the lower edge of the mirror: 90 cm	Height of bathroom fittings: 90 cm	
Auditorium: located on basement level -2 . It can be reached by lift from the street and from every other level of the building. The auditorium has 4 accessible spaces reserved for wheelchair users in the centre of the hall. The stage can also be reached by wheelchair users via an alternative route.		

There are 4 spaces reserved for wheelchair users, located in the centre of the hall and easily accessible

There is an alternative route to access the stage using a wheelchair





Other amenities	Location	Access	Main characteristics
	On 1 st floor next to lobby	Accessible	Height of counter: 76 cm Accessible lockers available to wheelchair users
	On 1 st floor next to lobby	Accessible	0 0 0 0
Restaurant / Café	4 th floor	Accessible by lift	Tables with central leg to allow approach for wheelchair users Height of bar: 120 cm



ACCESSIBILITY - VISUALLY IMPAIRED

Information and Signs

Visitors are provided an information brochure outlining activities at the centre and the different exhibitions

Signs the same size: **yes**, average height of ≤ **175 cm** and a font size of ≥ **1.5 cm**

0.20 0. 2 110 0111	
Lettering in a colour which contrasts with the background: yes	Text and symbols: not in relief and not in Braille
Lifts	0
Cab with audio signals: yes	Lift buttons in contrasting
	colour: yes
Keypad with numbers in relief:	Keypad with numbers in Braille:
ves	ves







ACCESSIBILITY - HEARING IMPAIRED

Auditorium

There is a magnetic induction loop around the whole auditorium

LITTS

Visual signs indicating the floor and direction of movement, both inside and outside the cab: **yes**Emergency button with a light to show that the emergency call has been received: **no**





CASA DE AMÉRICA

Palacio de Linares Plaza de Cibeles, 8 28014 Madrid

Telephone: 91 595 48 00

Web: www.casamerica.es

Opening times: Saturdays and Sundays at 11:00, 12:00 and 13:00. Tickets can be booked at El Corte Inglés

Metro without lift: Banco de España

Bus: 1, 2, 5, 9, 10, 14, 15, 20, 27, 34, 37, 45, 51, 52, 53, 74, 146, 150 and 202

Accesible parking: Underground parking in Paseo de Recoletos

The Palacio de Linares, with its profusely decorated neo Baroque facade, sits at the top of an impressive Carrara marble staircase, and is the seat of the Casa de America; a cultural centre which puts on exhibitions, conferences and all kinds of activities related to the Spanish Americas.

CUSTOMER SERVICE

- Guide dogs and assistance dogs are permitted.
- None of the customer service staff has any knowledge of Spanish Sign Language (SSL).

GUIDED TOURS

- Guided tours of the palace can only be taken with authorized staff at specific times on specific days.
- Groups must comprise a minimum of 10 people.
- Tours can be given in English, Spanish and to mixed groups.
- Tickets can be bought beforehand from El Corte Inglés. At weekends, remaining tickets are on sale in the reception area of Casa de America.
- Guided tours with a Spanish Sign Language Interpreter can be taken by prior arrangement by hearing impaired.

ACCESS

- The level entrance is the one in Calle de Marqués del Duero, and is also the entrance to Casa de America's cafe.
- There is an automatic, sliding, glass door which is **1.60 m** wide. It is marked with a large logo of Casa de America.



ROUTE 01

- To enter the palace, visitors have to cross the cafe and reach the terrace through a glass door which opens inwards and is **90 cm** wide. The door is not marked with horizontal strips or a logo in a contrasting colour, and it springs back to the closed position.
- Two ramps must be negotiated on the terrace. The first is **99 cm** wide, **3.0 m** long and has a suitable incline of **10.5%**. There is no handrail. The second ramp is **87 cm** wide, **6.70 m** long and has a non-recommended incline of **17.6%**. There is a handrail on one side.
- The palace is accessed by entering through sets of double glass doors. Both of these swing open and are 1 m wide. They are not marked with horizontal strips or a logo in a contrasting colour.
- This is then followed by another ramp, 2.5 m wide, 6.0 m long and with a non-recommended incline of 14.0%. There is a handrail on one side.
- People with reduced mobility enter through the main entrance of the Palacio de Linares, where, after reception area, there is the first set of stairs.



110 cm

ACCESSIBILITY - PHYSICALLY DISABLED

Ticket sales and Information Desk. In the main entrance to the Palace. Height of counter: 116 cm Floor access: the five floors are connected by lifts No. of lifts: 1, connecting floors 0-5 **Lifts in the Palace** Route: accessible up to the door Height of call buttons: 120 cm Door width: 100 cm Width and depth of cab: 150 and 150 cm Height of lift buttons: 120-140 cm : No handrails Toilets: there is 1 specially adapted cubicle, clearly indicated by the International Symbol of Access (ISA) located on the ground floor Door: sliding door with a width of Clear turning circle inside (diameter): Ø 150 cm 73 cm Toilet: the fixed grab bar is a long way from the toilet so can not be used for transfer from the wheelchair Seat height: 40 cm Height of flush mechanism: 75 cm Width of approach: right hand side Folding grab bar on the right hand 120 cm, front ≥ 150 cm side: 70 and 90 cm Fixed vertical grab bar on the left Distance between bars: 65 cm hand side at a height of 90-140 cm Basin: Height and clearance beneath the Tap: mixer tap basin: 74 cm and 45 cm Height of the lower edge of the mirror: Height of bathroom fittings: 100 cm





Auditorium: all rooms in the Palace are used as conference rooms The furniture can be moved and there are no spaces reserved for wheelchair users

Stages are built using a raised platform which is implemented and then dismantled, depending on the type of event. Platforms have a 20 cm step

Other amenities	Location	, , , , , , , , , , , , , , , , , , , ,	Main characteristics
Restaurant / Café	Ground floor		Height of bar is not adapted for wheelchair users. It must be reached via a 20 cm step. Visitors can use the toilet facilities in the Linares Palace



ACCESSIBILITY - VISUALLY IMPAIRED

Information and Signs

Visitors are provided an information brochure with the monthly cultural calendar, which includes both activities and exhibitions. Signs the same size: yes, average height of 100 - 200 cm and a font size of > 1.5 cm

IOHL SIZE OF Z 1.3 CHI	
Lettering in a colour which con-	
trasts with the background: yes	and not in Braille
Lifts	
Cab with audio signals: no	Lift buttons in contrasting
<u> </u>	colour: no
Keypad with numbers in relief:	Keypad with numbers in Braille:
yes	yes



ACCESSIBILITY - HEARING IMPAIRED

Auditorium

There is no magnetic induction loop

Visual signs indicating the floor and direction of movement, both inside and outside the cab: ves

Emergency button with a light to show that the emergency call has been received: no

NTRO SEFARAD ISRAEL





CENTRO SEFARAD ISRAEL

Calle Mayor, 69 28013 Madrid

Telephone: 91 702 24 65

Web: http://www.casasefarad-israel.es/es/

Opening times. Worlday ... 14:30. Friday from 10:30 to 15:00. Opening times: Monday to Thursday from 10:30 to

Metro with lift: Sol, Line 1 and Opera, Line 5

Bus: 1, 2, 3, 6, 17, 18, 23, 25, 26, 31, 32, 33, 35, 36, 39, 41, 46, 50, 51, 60, 62, 65, C1, C2, 74, 75, 138, 146, 147, 148, 202, M1 and M2,

Accessible parking: Underground parking Plaza Access Mayor.

GENERAL INFORMATION

Casa Sefarad-Israel also aims to become a communal space and meeting place for Jewish communities and organizations in Spain and around the world. This communal space for Jews, Israelis and Spaniards will promote awareness of the rich historical Sephardic legacy and the political, economic, social and cultural reality of Jewish communities in today's world, both in Israel and in Spain.

The exhibition rooms, auditorium and multipurpose hall and gardens are all located on floor -1 and are accessible via the lift.

CUSTOMER SERVICE

- Customer care staff have not been trained in dealing with the different needs of people with disabilities.
- Customer service staff do not know Spanish Sign Language (SSL).
- Assistance dogs are permitted.
- Requests to carry out any specially adapted activities should be made via the general information telephone number or by sending an email to the following address: rosa.mendez@sefarad-israel.es. Coordinator of the Department of Production and Civil Society.
- There is an emergency evacuation plan in place that takes into account individuals with disabilities.

ACCESS AND CUSTOMER CARE AREA

- The entranceway is level with the street with a 3.5% incline and a clearance width of 2 m.
- The main entrance has a **10 cm** rise in the form of a slope with a **6.9%** incline.
- There are two sets of doors, both with the same characteristics. The first is a large, solid wood door, which is always open during opening hours while the

ACCESSIBLE TOURISM GUIDE

70 **MADRID FOR ALL**



second comprises automatic double sliding glass doors with a clearance width of 180 cm. They are marked with two horizontal stripes but not in a contrasting colour.

- In the main foyer and between the sets of doors used to access the customer care area are a set of six 16 cm steps, with a stair lift that can be activated by a members of staff.
- There is no doorbell.
- There are no floor mats.
- There is an accessible route straight to the customer service desk starting from the second door.
- The customer service area has sufficient room for wheelchairs to freely manoeuvre: the floor is all on one level and is free of hazardous objects.
- The customer service desk has a height of 1.05 m, and has not been adapted for wheelchair users.
- It is not equipped with a magnetic induction loop



ACCESSIBILITY - PHYSICALLY DISABLED

Adapted activity				
All activities and exhibitions at the Cas	sa Sefarad take place on basement			
floor -1, which is full accessible via the	e lift			
The adapted activity can be carried	Has the equipment been specially			
out by the PRMs: yes, they are	adapted to be used by PRMs: yes,			
autonomous	via the lift			
Lift	No. of lifts: 2, they share the same			
	characteristics			
Connects all floors	Accessible up to the door			
Height of call buttons: 117 - 122 cm	Door width: 80 cm			
Width and depth of cab: 107	Min. and max. height of lift buttons:			
and 139 cm	90 cm and 110 cm			
Adapted toilets	No. of adapted toilets: 2			
Location: next to the entrance to the	On basement floor -1, accessible via			
exhibition room	lift			
Main door: None, as it is located in	Cubicle door: inward opening with a			
the lobby at the entrance to the	width of 76 cm			
exhibition space	0			
Clear turning circle inside (diameter): Ø 150 cm				
Toilet:	•			
Seat height: 50 cm	Height of flush mechanism: 92 cm			
Width of approach: left hand side	Horizontal grab bar on the right hand			
122 cm, front 165 cm	side: 75 cm			
Folding grab bar on the left hand	Distance between bars: 72 cm			
side: 59 - 75 cm	•			



ROUTE

Basin	0
Height and clearance beneath the	Tap: mixer tap, easy to use
pasin: 69 cm and 38 cm	•
Height of the lower edge of the mirror:	Max. and min height of bathroom
100 cm	fittings: 116 cm
	-

Other amenities	Location		Main characteristics
		via lift	Suitable for wheelchair users: yes The grounds are level without stairs or isolated steps. The ground comprises paving stones and compact earth. There are no benches or waste paper baskets



ACCESSIBILITY - VISUALLY IMPAIRED

Adapted activity

Description of the specially adapted activity, the equipment used, and in what setting it must take place: there are no specially adapted activities, nevertheless, upon prior request via the general information number, we can look at potential adapted activities depending on the disability of the participants

Can the adapted activity be carried out by the hard of hearing: unable to be assessed by the hard of hearing: unable

Has any equipment used been adapted so that it can be used to be assessed

Information and signs

Visitors are provided an information brochure about the adapted activity. It is available in different languages (Spanish and English).

Signs the same size: yes, average height of 170 cm and a font size of 4 cm

Lettering in a colour which contrasts with the background: ves and not in Braille Main stairs

Text and symbols: **not in relief**

Edge of stairs marked with a non-slip strip in a contrasting colour: no

Side protection skirting board of ≥ 12 cm on both sides: no





Steps have a riser: yes	All steps are the same height:		
,	yes		
Steps have nosing: no	•		
The space under the stairs is	Handrail on either side: yes		
blocked off: yes	• •		
Continuous handrails on	Handrail extends at top and		
half-landings: yes	bottom of stairs: yes		
Distinctively textured and contras	tingly coloured strip at the top		
and bottom of the stairs: no			
Lifts			
Cab with audio signals: yes	Control buttons in contrasting		
	colours: yes		
Keypad with numbers in relief:	Keypad with numbers in Braille:		
yes	yes		
Distinctively textured and contrastingly coloured strip at entrance			
to lift: no			
Emergency System			
Audible alarm system in place in case of emergency: yes			



ACCESSIBILITY - HEARING IMPAIRED

Adapted activity

Description of the specially adapted activity, the equipment used, and in what setting it must take place: there are no specially adapted activities, nevertheless, upon prior request via the general information number, we can look at potential adapted activities depending on the disability of the participants

potential adapted detivities deponding
Can the adapted activity be carried
out by the hard of hearing: unable to
be assessed

Has any equipment used been adapted so that it can be used by the hard of hearing: unable to be assessed

Communal WCs

Door lock with visual aid to indicate either free or occupied: **no**

Cubicle doors with a gap underneath to see if there is someone inside:

Lifts

Visual signs indicating the floor and direction of movement, both inside and outside the cab: **only inside**

Emergency button with a light to show that the emergency call has been received: **yes**

Emergency System

Emergency alarm systems with visual alerts: no







ROUTE 07

CONDE DUQUE CULTURAL CENTRE



Calle Conde Duque, 11 28015 Madrid

Telephone: 91 480 04 01 - 91 588 51 65

Web: www.condeduquemadrid.es

Opening times: Exhibitions: Tuesday to Saturday from 10:00 to 14:00 and from 17:30 to 21:00. Sunday and public holidays from 10:30 to 14:00. Closed Monday. Public loans library and music library: Monday to Friday from 8:30 to 21:00. Historic library, newspaper library and other events: check. Web for details

Metro with lift: Ventura Rodriguez, Line 3 and Plaza de España, Lines 2, 3 and 10

Metro without lift: San Bernardo, Lines 2 and 4

Bus: 1, 2, 44, 74, 133, C and M2

Accessible parking: Underground parking Plaza de España.

GENERAL INFORMATION

- The former Conde Duque military barracks are currently home to a cultural centre comprised for the most part of exhibition space, auditoriums, practice rooms, and which incidentally houses the City of Madrid Archives, Library and Public Newspaper Library. The lateral (North and South) and central court-yards are used for a variety of recreational activities.
- As the majority of the building is open to the public, access to the different floors is facilitated by the lifts.
- The building is divided into three parts; north, centre and south that can be accessed via the central courtyard at the entrance it is a level, cobblestone courtyard that does not impede the use of wheelchairs. Conde Duque facilities and buildings:
- Exhibition rooms (throughout the whole building, the majority of which can be found near the *Puerta Sur* or South Gate), 2 practice rooms and an auditorium / multipurpose room (located on the upper floors and can be accessed via the *Patio Sur* or South Courtyard) "Conde Duque" Theatre and Auditorium the theatre can be accessed via the *Patio Sur* and the Auditorium by the *Patio Central*. The part of the building that houses the historic library and public library, the City Archives and the Newspaper Library are all located on the opposite side of the building and can be accessed by the *Patio Norte*.



CONDE DUQUE CULTURAL CENTRE

ROUTE

CUSTOMER SERVICE

- Customer service staff know Spanish Sign Language (SSL).
- Assistance dogs are permitted.
- There are no magnetic induction loops available for the hard of hearing to allow them to take part in activities (exhibitions, talks, guided tours...).
- Wheelchairs, walking sticks and portable benches can be provided to visitors.
- There is an emergency evacuation plan in place that takes into account individuals with disabilities.
- In the main lobby, staff give visitors directions to the different areas of the centre. In the Patio Sur hall, there is an information desk and ticket counter.

GUIDED TOURS

- Guided tours are available for groups of people with disabilities upon prior request.
- Requests to carry out any specially adapted activities should be made via the following general information telephone number.
- For information on exhibitions, activities and concerts, please consult the Centre's information number or web page, as there are no permanent exhibitions or activities, just the opening times of the Library and the Public Newspaper Library.

ACCESS

- The entranceway is level with the street with a clearance width of 1.40 m.
- The main entrance is accessible. The first entrance is the *Patio Central* or Central Courtyard from where visitors can the rest of the facilities via the access doors to the south and north patios that are fully accessible. The entrance to the Auditorium via the courtyard's central doorway has ten individual steps, each one 16 cm high and on either side of each one is an alternative ramp, with similar characteristics.
- The ramp is navigable, comprising two 11.10 m stretches. Every 5 m there is a 1.10 m landing. The ramp has a 6.9% incline with a clearance width of 1.20 m and a single handrail on either side but that does not extend past either end. Neither end of the ramp has a distinctively textured and contrastingly coloured strip to warn of the change in gradient.
- Access from the *Patio Sur* or South Courtyard. There are two sets of double glass doors - the first is an automatic sliding glass door while the second is a manual door, opens in both directions with a clearance width of 93 cm per door. They are marked with the logo in a contrasting colour.
- There is a gap of **1.10** m between the sets of doors. The second set of doors always remains open.
- Access to the "Auditorio" central building of the courtyard. Two sets of double glass doors that open in both directions with a width of 100 cm, but no signage. There is a gap of 2.10 m between the sets of doors.

- Access to the *Patio Norte* or North Courtyard. There are two sets of double glass doors that open in both directions with a clearance width of 77 cm per door – but they are very heavy. They are marked with double horizontal stripes but not in a contrasting colour. There is a gap of 2.20 m between the sets of doors.
- In front of the access doors throughout the North Patio is a 130 cm long access. ramp with a 10.5% incline with the same clearance width as the doors.
- There are no doorbells or doormats at any of the doors.
- There is an accessible route that takes visitors straight to the reception and help desk. These are located in the entrance lobbies of each courtyard.



ACCESSIBILITY - PHYSICALLY DISABLED

Exhibition Room ticket sales: on the ground floor in the lobby of the South : 85 cm Courtyard. Height of 85 cm

Height of the information desk:

and 104 cm **Exhibition rooms**

Location and access: The Centre's exhibition rooms are located on the ground floor and the south of the building. All exhibition rooms can be accessed without any changes to floor level

Access: manually opened glass door that opens in both directions - kept open at all times

Changes in level: none	Clearance width of route: minimum of 120 cm
Type of floor: uniform and non-slip	Rest area with benches: depends on the exhibition
Height of models, display units or horizontal glass display cases: depends on the equipment used to display the exhibition	Approach of displays for wheelchair users: front and side
Comments: Depending on the exhibiti	
Audiovisual room – Conde Duque 1	Theatre
Location: first floor on the south side of the building	Route: Accessible via lift
Type of floor: 1st row horizontal with spaces reserved for PRMs and then tiered up to row 14, uniform and non-slip	Type of chairs: fixed



1	N	Л	2		



Depth of reserved space: 125 cm

No. of lifts: 4, all different sizes The different lifts can be located all across the centre. PRMs can use all lists given that the narrowest cab entrance is **80 cm** wide, and the widest **105 cm** Connects all floors Accessible up to the door Height of call buttons: 100 - 105 cm Door width: **80 - 105 cm** Width and depth of cab: smallest Min. and max. height of lift buttons:

106 cm and 137, largest 165 and 90 cm and 102 cm 197 cm Adapted toilets: adapted cubicle No. of adapted toilets: 5, for each sex next to the "Patio Sur" reception

and ticket counter Ubicación: junto a recepción y taquillas En planta baja, itinerario accesible Puerta general: hueco de paso con Puerta: abatible hacia fuera con ancho de 83 cm ancho de **77 cm**

Espacio libre de giro en interior (diámetro): Ø 150 cm

Toilet

Seat height: 50 cm Height of flush mechanism: 100 cm Width of approach: right hand side Grab bar on the right hand side: none 50 cm, left hand side 55 cm, front

220 cm

each end of row 1

Width of reserved space: 100 cm

Folding horizontal grab bar on the left hand side: 70 cm

Height and clearance beneath the : Tap: mixer tap, easy to use

basin: 80 cm and 60 cm

Height of the lower edge of the mirror: Max. and min. height of bathroom

95 cm

fittings: 96 cm and 100 cm

Other amenities	Location	Access	Main characteristics
	Ground floor central part of building	Accessible via access ramps	Spaces reserved for PRMs but not indicated by the ISA logo. Located in row 1 and between rows 8 and 9. Accessible via the side aisle on a 6.9% incline. The room is not equipped with a magnetic induction loop. There is one specially adapted cubicle toilet for PRMs





CONDE DUQUE CULTURAL CENTRE

ROUTE
07



All purpose room	1st floor central part of building	Accessible via lift	From the doors to the seating area, there is a 11 m ramp with a 10.5% incline. There are spaces reserved for PRMs but are not indicated as such with the ISA logo. They are located between rows 9 and 10. The floor is horizontal from rows 1 through 8, with a 3.5% incline from rows 9 through 22. Floors are uniform and non-slip. The room is not equipped with a magnetic induction loop.
Practice rooms (2)	Floors 1 and 2 of the South Courtyard	Accessible via lift	Open plan with mirrors
Public historic library, press library, and city archives	Ground floor and floors 1 and 2 of the central part of the North building	Accessible via lift	Type of counter: two levels This type of counter is standard throughout. Height of counter: 85 cm and 106 cm Sufficient space for a wheelchair: yes. At the doorways to all buildings, visitors must pass through a security check. It has a clearance width of 93 cm. Furniture: study and reading tables. Height of table: 74 cm Height below table: 72 cm Width below table: 94 cm Depth below table: 78 cm









ACCESSIBILITY - VISUALLY IMPAIRED

Exhibition rooms			
Location and routes:			
The different exhibition rooms an	d spaces at the Centre are		
accessible via level routes or via	ramps with an incline of between		
3.5% and 10.5% or via the lists			
Doors in a contrasting colour:	Glass doors with frames in a		
no , the majority of doors are	contrasting colour: yes , with		
the same colour as the walls	green dots		
Changes in level: none	Type of floor: uniform and		
	non-slip		
Type of lighting: not uniform and	Free of projecting elements: yes		
does not produce glare	•		
Models or plans in relief, with	Interactive elements accessible		
information in Braille: no	for visually impaired visitors: no		
Descriptive panels	• •		
Backing material: matt	Lettering in a colour which con-		
	trasts with the background: yes		
Easy to read font: yes	Size of the lettering: 3 cm		
Comments: Each building there is a map that shows the location			
of each room and exhibition space	e and states of there are spe-		
cially adapted toilets.			
Audiovisual room "Conde Duq			
Location: first floor on the south	Route: Accessible via lift		
side of the building	• •		
Type of floor: 1st row horizontal	Type of chairs: fixed		
with spaces reserved for PRMs	•		
and then tiered up to row 14,	0		
uniform and non-slip	0 0		
Video with: narrative, dialogues	Images and sounds with audio		

and music: depends on what is on descriptions: depends on what

is on



ROUTE



Information and signs

Visitors are not provided an information brochure that describes the different floors of the museum, the services available in each one and the corresponding exhibitions. It is available in different languages and in Braille.

Signs the same size: yes, average height of 170 cm and a font size of 3 cm

Lettering in a colour which Text and symbols: not in relief contrasts with the background: and not in Braille

Main stairs

Through the collection of buildings that go to form the Centre, there are numerous stairways. The difference between the stairs is whether they are up against walls and therefore whether they have a stair nosing or not. Edge of stairs marked with a Side protection skirting hoard of

Luge of stalls marked with a	Side protection skirting board or
non-slip strip in a contrasting	≥ 12 cm on both sides: yes or
	only on one side
Steps have a riser: yes or no	All steps are the same height:
	yes
Steps have nosing: yes or no	•
The space under the stairs is	Handrail on either side: yes, or
blocked off: yes	just on one side
Continuous handrails on	Handrail extends at top and
half-landings: yes and no	bottom of stairs: no
Distinctively textured and contras	tingly coloured strip at the top

and bottom of the stairs: no

Lifts

Cab with audio signals: no	Control buttons in contrasting
	colours: yes
Keypad with numbers in relief:	Keypad with numbers in Braille:
yes	yes

Distinctively textured and contrastingly coloured strip at entrance to lift: **no**

Emergency System

Audible alarm system in place in case of emergency: yes





Emergency System


Emergency alarm systems with visual alerts: no

ACCESSIBILITY - HEARING IMPAIRED

Exhibition rooms and audiovisual rooms		
Brochure with the content of the exhibition: changes from one	Brochure that outlines the recommended route for the visit:	
exhibition to the next	changes from one exhibition to the next	
	The narration, dialogue and sounds of the videos are subtitled: changes from one exhibition to the next	
Communal WCs		
Door lock with visual aid to indicate either free or occupied: yes	Cubicle doors with a gap underneath to see if there is someone inside: yes	
Lifts	0 0 0	
Visual signs indicating the floor and direction of movement, both inside and outside the cab: depends on the cab	Emergency button with a light to show that the emergency call has been received: yes	







CIRCLE OF FINE ARTS

- Calle de Alcalá, 42 28014 Madrid
- **Telephone:** 91 360 54 00
- **Web:** www.circulobellasartes.com
- Opening times: Tuesday to Saturday from 11:00 to 14:00. and from 17:00 to 21:00 Sundays from 11:00 to 14:00
- Metro without lift: Banco de España and Sevilla
- **Bus:** 1, 2, 5, 9, 15, 20, 46, 51, 52, 53, 74, 146, 150 and 202
- Accessible parking: Underground parking in Plaza de las Cortes and Plaza de Cibeles

This building, of great architectural merit, was built by renowned architect Antonio Palacios and is a national monument. It is one of the most important cultural centres in Europe. Events representing the visual arts, literature, philosophy and cinema, among other disciplines, are held here.

CUSTOMER SERVICE

- A wheelchair is available for use by visitors.
- Guide dogs and assistance dogs are permitted.
- None of the customer service staff has any knowledge of Spanish Sign Language (SSL).

GUIDED TOURS

Photography workshops are available for the visually impaired, organized by the ONCE Foundation, as well as workshops for the mentally disabled.

ACCESS

- Access is through 2 sets of automatic, sliding, glass doors. The interior door is marked with a circular logo in a contrasting colour, and the exterior door remains open at all times.
- The opening of the first door is 1.95 m, and that of the second door **1.60 m**.
- Between the two doors is a staircase with 9 stairs and a fixed carpet. A stair lift is available for wheelchair users.

MADRID FOR ALL _______ ACCESSIBLE TOURISM GUIDE ______ 83







ROUTE

CIRCLE OF FINE ARTS

ACCESSIBILITY - PHYSICALLY DISABLED

Reception desk: in the lobby, a	at a height of 115 cm
---------------------------------	-----------------------

Floor access: The 6 floors of the building are connected by 3 different lifts. Two lots of stairs, with 3 and 8 steps respectively, have to be negotiated in order to reach the Goya exhibition hall from the ground floor. The steps can be avoided by using a mobile ramp, which is 81 cm wide, 387 cm long with a nonrecommended incline of 25%.

Lifts No. 1	No. of lifts: 1
Route: accessible up to the door	Height of call buttons: 123 cm
Door width: 100 cm	Width and depth of cab:
	182 and 222 cm
Height of lift buttons: 124-100 cm	Height of handrails: 91 cm
Lifts No. 2	No. of lifts: 2
Route: accessible up to the door	Height of call buttons: 123 cm
Door width: 80 cm	Width and depth of cab:
	121 and 127 cm
Height of lift buttons: 124-100 cm	Height of handrails: 91 cm

Toilets: There are toilet facilities for wheelchair users on the ground, second and fourth floors, all of which are clearly indicated by the International Symbol of Access (ISA) logo. The ground floor toilet is a separate cubicle, which can be reached by climbing 4 steps. The toilets on the second and fourth floors are part of the ladies' and gentlemen's facilities, and are easily accessible to wheelchair users.

	Clear turning circle inside (diameter): Ø 130 cm
Toilet:	•
Seat height: 40 cm	Height of flush mechanism: 75 cm
Width of approach: right hand side 140 cm , front 130 cm	Folding grab bar on the right hand side: 65 and 81 cm
Folding grab bar on the left hand side: 65 and 81 cm	Distance between bars: 88 cm
Basin: located outside the cubicle	
Height and clearance beneath the basin: 74 cm and 40 cm	Tap: pressure tap
Height of the lower edge of the mirror:	Height of bathroom fittings: 120 cm

Auditorium: on the second floor, accessible by lift.

Two spaces (16 and 18) are reserved in Row 12 for wheelchair users. The route to these spaces is easily accessible.

Wheelchair users can also reach the stage by way of an alternative accessible route.

Other amenities	Location		Main characteristics
	Basement floor -1	1	Accessed from the street, next to the main entrance to the Circle
	Ground floor, terrace on street level	3 steps from the lobby and 6 steps from the street	Only the terrace is accessible by wheelchair users. Height of bar: 116 cm Height of table: 74 cm Height beneath table: 71 cm Width beneath table: 60 cm Depth beneath table: 27 cm Table with central leg





ACCESSIBILITY - VISUALLY IMPAIRED

Information and Signs

Visitors are provided an information brochure outlining the activities, workshops and exhibitions

Signs the same size: **yes**, average height of ≤ 175 cm and a font

size of ≥ 1.5 cm	
	Text and symbols: not in relief and not in Braille
Lifts	•
	Lift buttons in contrasting colour: yes
	Keypad with numbers in Braille: yes - in lift no. 2



ACCESSIBILITY - HEARING IMPAIRED

Auditorium

There is no magnetic induction loop

Visual signs indicating the floor and direction of movement, both inside and outside the cab: yes

Emergency button with a light to show that the emergency call has been received: no





CAJA MADRID FOUNDATION

Plaza de San Martín, 1 28013 Madrid

Telephone: 91 379 20 50

Web: www.fundacioncajamadrid.es

Opening times: Tuesday to Sunday from 10:00 to 20:00. Closed Monday. Temporary exhibitions. Free entry

i icc ciiu

Metro with lift: Sol Metro without lift: Opera

Bus: 1, 2, 3, 5, 15, 20, 25, 29, 39, 44, 50, 51, 52, 53, 74, 75, 133, 146, 147, 148, 150 and 202

Accessible parking: Underground parking in Plaza de las Descalzas

Also known as "Casa de las Alhajas", the building was constructed in 1875 for the auctioning of the objects repossessed by the Saving Bank and home of the first charity in Madrid. Today it is an exhibition hall and a centre for social and cultural activities.

CUSTOMER SERVICE

- A wheelchair is available for use by visitors.
- Guide dogs and assistance dogs are permitted.
- None of the customer service staff has any knowledge of Spanish Sign Language (SSL).

GUIDED TOURS

- Audio guides are available in Spanish, English and French.
- Free guided tours are available to the general public in a number of languages.
- For more information, or to book a guided tour, visit www.fundacioncaja madrid.es, or telephone (+34) 91 379 20 50, Tuesday to Friday, between 10:00 and 14:00.

ACCESS

- Entrance is by way of Plaza de San Martín. Before entering the building there is a staircase with 6 stairs to be climbed, which can be avoided with the help of the stair lift provided.
- The double entrance door is made of wood and opens to more than 1.20 m wide. It remains open during public opening hours, and leads to the lobby and reception areas.



ROUTE 02



ACCESSIBILITY - PHYSICALLY DISABLED

Reception desk: in the lobby, at a height of 110 cm

Floor access: The exhibition halls are on the second, first and ground floors. The toilets are on the lower basement level of the building. All floors are accessible by lift. A staircase with 6 steps leads from the reception area to the first exhibition hall on the ground floor. The staircase is equipped with a stair lift, which is reached via a ramp < 2 m long, > 1.2 m wide and with a suitable incline of 5.2%. The ramp does not have a handrail.

incline of 5.2%. The ramp does not have	ve a handrail.
Lifts No. 1	No. of lifts: 1 – connects floors 0, 1, 2
	and -2
Route: accessible up to the door	Height of call buttons: 120 cm
Door width: 100 cm	Width and depth of cab:
	160 and 160 cm
Height of lift buttons: 90-120 cm	There are no handrails
Toilets: Toilet facilities are located on f	floor -2 and are accessible by lift. There
is a cubicle for wheelchair users in the	women's toilets and is clearly indicated
by the International Symbol of Access	(ISA) logo.
Door: opens outwards with a width	Clear turning circle inside (diameter):
of ≥ 80 cm	Ø 150 cm
Toilet:	
Seat height: 45 cm	Height of flush mechanism: 80 cm
Width of approach: right hand side	Folding grab bar on the right hand
70 cm , left hand side 70 cm , front	side: 70 and 50 cm
≥ 120 cm	
Folding grab bar on the left hand side:	Distance between bars: 90 cm
70 and 50 cm	o o o
Basin:	0
Height and clearance beneath the	Tap: pressure tap
basin: 75 cm and 40 cm	
Height of the lower edge of the mirror:	Height of bathroom fittings: 90 cm
95 cm	-

Auditorium and conference room: The most direct access to the auditorium is by way of the **9** steps from Calle de las Hileras. Wheelchair users must use the previously described entrance in Plaza San Martín. This route leads from the reception area to the auditorium entrance through **two** glass swing doors with spring return mechanisms. The doors open to a width of **> 80 cm**.

There are **2** spaces reserved for wheelchair users in the first row of seats. Wheelchair users can reach the stage by using a platform lift or by using an alternative accessible route.





Other amenities	Location	, , , , , , , , ,	Main characteristics
	On ground floor in reception lobby	Accessible	Height of counter: 110 cm



ACCESSIBILITY - VISUALLY IMPAIRED

Information and Signs

Visitors are provided an information brochure about the exhibition

Lifts

LIIIS	
Cab with audio signals: no	Lift buttons in contrasting
	colour: no
Keypad with numbers in relief:	Keypad with numbers in Braille:
ves	no



ACCESSIBILITY - HEARING IMPAIRED

Auditorium

There is no magnetic induction loop

Lifts

Visual signs indicating the floor and	Emergency button with a light to
direction of movement, both	show that the emergency call has
inside and outside the cab: yes	been received: no





CARLOS DE AMBERES FOUNDATION





CARLOS DE AMBERES FOUNDATION

Calle Claudio Coello, 99 28006 Madrid

Telephone: 91 435 22 01

Web: www.fcamberes.org

Opening times: Tuesday to Sunday from 10:00 to 20:00, Saturdays from 11:00 to 14:00 and from 15:30 to 20:30, Sundays and public holidays from 11:00 to 14:30

Metro without lift: Nuñez de Balboa

Bus: 1, 5, 9, 14, 19, 27, 51, 54, 74, 89 and 150

Accessible parking: with prior notice, parking spaces opposite the Foundation can be used

The mission of this foundation is to promote the strong cultural ties between Spain and the historic territories of the 17 former provinces of Flanders. As well as the library and the auditorium, its halls host exhibitions and concerts held to help achieve its aims.

CUSTOMER SERVICE

- A wheelchair is available for use by visitors.
- Guide dogs and assistance dogs are permitted.
- None of the customer service staff has any knowledge of Spanish Sign Language (SSL).

GUIDED TOURS

- Depending on the nature of the exhibition being held, guided tours can be taken without the need to book.
- Group tours for people with disabilities must be arranged in advance with the foundation's PR department. Telephone (+34) **91 435 22 01** for more information.

ACCESS

- The main entrance has a **15 cm** step. The door is **1.80 m** wide, and remains open during public opening hours.
- There is an alternative door a few meters away on the same side of the building with a **4 cm** step. It is a double door, each door being **60 cm** wide. Staff must be alerted if this door needs to be opened, or there is an automatic opener to the right of the door set at a height of **1.50 m** from the ground.

88







Ticket desk: inside the building, accessible, at a height of 113 cm

ACCESSIBILITY - PHYSICALLY DISABLED

Floor access: The Foundation has three floors which are connected by 2 lifts		
and stairs.		
Lifts No. 1	No. of lifts: 2, connect the ground floor	
	with floors -1 and the offices on the	
	first floor	
Route: Between the entrance to the	Height of call buttons: 126 cm	
lift and the cab itself there is a 8 cm	- 0 0	
step) 0	
Door width: 67 cm – one door inward	Width and depth of cab:	
opening, one door outward opening	85 and 56 cm	
Height of lift buttons: 155 cm	There is no handrail	
Auditorium: on basement floor -1, car	pacity 160 people.	
Spaces reserved for wheelchair users: seat 11 in the fourth, fifth and sixth		
rows, which are located on the central	aisle. Some removable seats, which	

There is no accessible route by which wheelchair users can reach the stage.

can be taken out to provide more space, are also available.

Other amenities	Location	Access	Main characteristics
Toilets	Basement floor -1 and ground floor	With an 18 cm step	None of the toilets are adapted for wheelchair users
Temporary exhibition rooms	Ground floor	Accessible	
Open-air courtyard	Ground floor	Accessible	0 0 0 0 0 0 0 0 0 0 0 0 0 0 0 0 0 0 0 0
Multi- purpose hall		Accessible via lift	Capacity of 60 people







ACCESSIBILITY - VISUALLY IMPAIRED

Information and Signs

Visitors are provided an information brochure about the Foundation, which also shows the exhibition opening times, and this is available in a number of languages

Signs the same size: **yes**, average height of ≤ **160 cm** and a font

size of ≥ 1.5 cm Lettering in a colour which con- Text and symbols: not in relief trasts with the background: yes and not in Braille Lifts Lift buttons in contrasting Cab with audio signals: no colour: no Keypad with numbers in Braille: Keypad with numbers in relief: yes




ACCESSIBILITY - HEARING IMPAIRED

Auditorium

There is no magnetic induction loop

Visual signs indicating the floor and Emergency button with a light to direction of movement, both show that the emergency call has inside and outside the cab: yes been received: yes





JUAN MARCH FOUNDATION

Calle Castelló, 77 28006 Madrid

Telephone: 91 435 42 40

(Web: www.march.es

Opening times: Monday to Saturday from 11:00 to 20:00. Sundays and public holidays from 10:00 to

14:00.

Metro without lift: Núñez de Balboa

Bus: 1, 9, 19, 29, 51, 52 and 74

Its aim is to promote culture and scientific research, as well as being a venue for exhibitions, concerts and other activities concerning the promotion of the arts, sciences and literature. It has a remarkable auditorium and exhibition hall.

CUSTOMER SERVICE

- Two wheelchair is available for use by visitors.
- Guide dogs and assistance dogs are permitted.
- None of the customer service staff has any knowledge of Spanish Sign Language (SSL).

FREE GUIDED TOURS

- Wednesdays from 11:30 to 13:30, and Fridays from 16:30 to 19:00.
- Group tours for people with or without disabilities (maximum 25 people) can be taken on Mondays from 11:00 to 13:30. These must be booked in advance by telephoning 91 435 42 40.

ACCESS

- Access is by way of a cast iron gate which leads to an interior courtyard. The route to the door is both accessible and level.
- Entry to the building is through 2 sets of automatic, sliding, double glass doors, both of which measure 1.50 m wide. The space between the 2 doors is 1.80 m and the carpet is well anchored to the floor. The doors are marked with a black horizontal strip which does not have enough colour contrast with the inside of the building.



ROUTE 05



ACCESSIBILITY - PHYSICALLY DISABLED

Reception desk: on ghround floor, level, at a height of 110 cm	The Foundation directory showing all amenities is located on the wall fo the lobby. Height: 100-175 cm
Floor access: The building has 6 floor	rs, of which only the ground and lower
	ifts and staircases connect the 2 acces-
sible floors.	
Lifts No. 1	No. of lifts: 2, connect the ground floor
	with the rest of the floors
Route: accessible up to the door	Height of call buttons: 147 cm
Door width: 77 cm	Width and depth of cab:
Door width. I' Cili	
11-1-1-1-1-1-1-1-1-1-1-1-1-1-1-1-1-1-1	136 and 136 cm
Height of lift buttons: 105-139 cm	Height of handrails: 100 cm
	chair users, indicated by the Internatio-
	edon the ground floor next to the recep-
tion area.	
Bathroom door: opens inwards with	Cubicle door: sliding door with a
a width of 90 cm	width of 88 cm
Clear turning circle inside (diameter):	ð 150 cm
Toilet:	
Seat height: 52 cm	Height of flush mechanism: 75 cm
Width of approach: right hand side	Folding grab bar on both the right
150 cm, left hand side 50 cm, front	and left hand side: 59-73 cm
78 cm	0
Basin:	0
Height and clearance beneath	Tap: mixer tap
the basin: 73 cm and 60 cm	· rap. mixer tap
Height of the lower edge of the mirror:	Height of hathroom fittings: 128 cm
90 cm	Troight of bathroom mangs. 120 om
• • • • • • • • • • • • • • • • • • • •	on the lower ground floor, accessible by
lift.	of the lower ground hoor, accessible by
Salón azul (Blue Room)	
There are spaces reserved for	Wheelchair users can access the
8 wheelchair users in the 2 back rows	
	•
on either side of the central aisle	route
Theatre	• • — · · · · · · · · · · · · · · · · · ·
There is space for 2-3 wheelchairs,	There is no accessible route onto the
located in the front row, next to the	stage for wheelchair users

side access aisles





Other amenities	Location	Access	Main characteristics
Shop	Ground floor	Accessible	The floors are carpetted and all areas are open to the public with the exception of the toilets and the reception.
Exhibition rooms	Ground floor	Accessible	•
Café	Floor -1	Accessibe by lift	2 negotiated by a ramp, 111 cm deep, 124 cm long, and a non-recommended incline of 25%. No handrail. Tables are all at different heights and the bar has not been adapted for wheelchair users.
Library	2 nd floor	Accessibe by lift	Only available to researchers, upon prior arrangements
Advanced Studies in Social Sciences	3 rd floor	Accessibe by lift	Only available to researchers, upon prior arrangements



ACCESSIBILITY - VISUALLY IMPAIRED

Information and Signs

There is a monthly information brochure outlining the scheduled exhibitions and events

Signs the same size: **yes**, average height of \geq 175 cm and a font size of \geq 1.5 cm

SIZE OF Z 1.3 CITE	
	Text and symbols: not in relief
trasts with the background: yes	and not in Braille
Lifts	•
Cab with audio signals: no	Lift buttons in contrasting
	colour: yes
Keypad with numbers in relief:	Keypad with numbers in Braille:
yes	yes



ACCESSIBILITY - HEARING IMPAIRED

Auditorium

There is no magnetic induction loop

Lifts

Visual signs indicating the floor and direction of movement, both inside and outside the cab: **yes**Emergency button with a light to show that the emergency call has been received: **no**





LAZARO GALDIANO FOUNDATION



LAZARO GALDIANO FOUNDATION

Calle Serrano, 122 28006 Madrid

Telephone: 91 561 60 84

Web: www.flg.es

Email: secretaria.fundacion@flg.es

Opening times: Wednesday to Monday from 10:00 to 16:30. Sunday from 10:00 to 16:30. Closed Tuesday. Free entry from 15:30 to 16:30 and on Sundays from 14:00 to 15:00

Metro with lift: Gregorio Marañón
Metro without lift: Rubén Darío (Castellana exit)

Bus: 9, 12, 16, 19, 27, 45, 51 and 150

The collection includes magnificent works of art, as well as a remarkable gallery that is home to masterpieces by artists from the Spanish school such as Goya, Ribera, Zurbarán and Murillo. Flemish artists are represented by Bosco and Teniers, Great Britain by Constable and Reynolds, and there are also many paintings by Dutch, Italian, French and German artists. The Lázaro Galdiano Foundation also boasts an important library for researchers and scholars with a rich collection of early works featuring hand-written manuscripts and letters as well as autographs.

CUSTOMER SERVICE

- The Lázaro Galdiano museum provides Virtual Accessibility Museum Guides (GVAM) that include subtitles in Spanish, audio descriptions and Spanish Sign Language.
- A wheelchair is available for use by visitors.
- Guide dogs and assistance dogs are permitted.
- None of the customer service staff has any knowledge of Spanish Sign Language (**SSL**).

GUIDED TOURS

Guided tours for groups of people with disabilities must be booked in advance of the tour.

ACCESS

- Entry is via Calle Serrano. There are two doors, both of which lead to the building by way of a dirt path with no steps.
- There is a set of double iron gates to the complex with a clearance width of over **1.20 m.** They remain open during public opening hours.
- At the entrance to the building, there is a 4 cm step, in front of which there is a mat to compensate for the difference in height between the step and the ground. There are two sets of double glass doors, which swing open in both directions. Each door is **90 cm** wide. They are marked with the logo of the foundation in a non contrasting colour. Between the 2 doors is a space of **1.80 m**.





there is none

ACCESSIBILITY - PHYSICALLY DISABLED

Adapted reception and information desk, in the lobby, with a height of **87 cm** Floor access: the Foundation has 4 floors connected by lifts and stairs. The public lift is very old, and part of the historic fabric of the building. Its doors are very narrow and its interior cramped, so wheelchair users should use the service lift accompanied by a member of the museum staff.

public lift is very old, and part of the historic labric of the building. Its doors		
are very narrow and its interior cramped, so wheelchair users should use the		
service lift accompanied by a member of the museum staff.		
Lifts No. 1	No. of lifts: 2, connects floors 0, 1,	
	2 and -2	
Route: accessible up to the door	Height of call buttons: 103 cm	
Door width: 79 cm	Width and depth of cab: 101 and	
	122 cm	
Height of lift buttons: 106-116 cm	Height of handrails: 87 cm	
Toilets: There is a unisex cubicle for t	he disabled on the ground floor, indica-	
ted by the International Symbol of Acc		
Door: opens outwards with a width	Clear turning circle inside (diameter):	
of 75 cm	Ø 150 cm	
Toilet:	0	
Seat height: 41 cm	Height of flush mechanism: 75 cm	
Width of approach: right hand side	Folding grab bar on the right hand	
80 cm, left hand side 70 cm, front	side: 67 and 83 cm	
≥ 120 cm	0	
Folding grab bar on the left hand side	Distance between bars: 70 cm	
67 and 83 cm	0	
Basin: there is a pedestal which h	inders approach from the front in a	
wheelchair		
Height and clearance beneath the	Tap: mixer tap	
basin: 74 cm 20 cm	•	
Height of the lower edge of the mirror:	Height of bathroom fittings: 98 cm	
0 .	3	





LAZARO GALDIANO FOUNDATION

Other amenities	Location	Access	Main characteristics
·	Ground floor, next to reception	Accessible	Height of counter: 110 cm
rooms	Ground floor and floors 1 and 2	Accessible by lift	0 0 0 0
Warehouse, available for tours	3 rd floor	by lift and ramp	Central hall that can be accessed via a ramp, 70 cm long, 200 cm wide, and a suitable incline of 8%





ACCESSIBILITY - VISUALLY IMPAIRED

Information and Signs

Available to visitors is a brochure showing the different floors of the museums and the corresponding exhibitions

Signs the same size: **no**, average height of \leq **175 cm** and a font size of \geq **1.5 cm**

Lettering in a colour which contrasts with the background: yes

Lifts

Text and symbols: not in relief
and not in Braille

Cab with audio signals: **no**Lift buttons in contrasting colour: **yes**

Keypad with numbers in relief: Keypad with numbers in Braille: yes



ACCESSIBILITY - HEARING IMPAIRED

Auditorium

There is no magnetic induction loop **Lifts**

Visual signs indicating the floor and direction of movement, both inside and outside the cab: **yes**

Emergency button with a light to show that the emergency call has been received: **yes**









MAPFRE FOUNDATION

Recoletos Exhibition Rooms
Paseo de Recoletos, 23
28004 Madrid

Telephone: 913232872

Web: www.fundacionmapfre.com www.exposicionesmapfrearte.com

Opening times: Monday from 14:00 to 20:00, Tuesday to Saturday from 10:00 to 20:00, Sundays and public holidays from 12:00 to 20:00.

Metro without lift: Colón and Banco de España

Bus: 1, 2, 5, 9, 10, 14, 15, 20, 21, 27, 34, 37, 45, 51, 52, 53, 74, 146, 150 and 202

Accessible parking: Parking Colón Centre

This modern exhibition space, used for temporary shows, can be found in the historic palace of the Duchess of Medina de las Torres, which was built between 1881 and 1884 by Agustín Ortiz de Villajos.

CUSTOMER SERVICE

- Guide dogs and assistance dogs are permitted.
- A wheelchair is available for use by visitors.
- There is a comprehensive program of visitor workshops for families and schools.

GUIDED TOURS

- Public guided tours take place every half hour on Tuesdays between 12:00 and 19:00.
- For group tours (minimum 10 people, maximum 15) more information is available and booking can be made by telephoning 91 581 61 00.
- Guided tours are available in Spanish, English and French.
- Sign-guides (video signing with subtitles) with magnetic induction loops are also available.
- Tours can be taken with a Spanish Sign Language interpreter by prior arrangement.

ACCESS

- The main entrance to the facilities is at 23, Paseo de Recoletos.
- The accessible entrance is to the right of the main entrance at the side of the building, through a cast iron gate. The gate remains open during public opening hours.
- Access to the interior is by way of an outdoor ramp in 2 sections, each of which is 3.5 m long, which form a right angle. The whole ramp has a suitable incline



ROUTE O1

of **6.9%**, and is **97 cm** wide. The ramp has a protective baseboard and a handrail on either side at heights of **67 cm** and **88 cm**.

- This then leads on to a double swing door, each door being **80 cm** wide and opens outwards. The doors lead to the reception area, the exhibition areas on the ground floor and the public toilets.
- People without reduced mobility use the main entrance, which leads to an inward opening, glass, swing door, after which there is a vestibule and a flight of stairs which in turn lead to a security checkpoint and the reception area. The door is not marked with horizontal strips or a logo in a contrasting colour.
- The entrance to the neighbouring building, where the workshops and auditorium are to be found is level. The double door is made of wood. Both sides are **80 cm** wide.



ACCESSIBILITY - PHYSICALLY DISABLED

Ticket sales and information desk, in the lobby, with a height of **75 cm and 104 cm**

104 cm	
Floor access: the three floors of the bu	ilding are connected by lift
Lift in the exhibition building	No. of lifts: 1, connects floors 0, 1,
	and 2
Route: accessible up to the door	Height of call buttons: 100 cm
Door width: 190 cm	Width and depth of cab:
	200 and 200 cm
	There is no handrail
Lift in the workshop building	No. of lifts: 1, connects floors 0 and 1
Route: accessible up to the door	Height of call buttons: 100 cm
Door width: 60 cm	Width and depth of cab:
	110 and 100 cm
Height of lift buttons: 90-120 cm	Height of handrail: 90 cm
	e is one adapted cubicle on the ground
floor, indicated by the International Syr	nbol of Access (ISA) logo.
	Clear turning circle inside (diameter):
86 cm	Ø 150 cm
Toilet:	•
Seat height: 45 cm	Height of flush mechanism: 50 cm
Width of approach: left hand side	Folding grab bar on the left hand
69 cm , front ≥ 150 cm	side: 85 cm
Fixed grab bar on the right hand side:	Distance between bars: 78 cm
85 cm	•
Basin:	0
Height and clearance beneath	Tap: pressure tap
the basin: 69 cm and 24 cm	0
Height of the lower edge of the mirror:	Height of bathroom fittings: 96 cm
there is none	0





Toilets In the workshop building, there floor, indicated by the International Syr		
Door: opens inwards with a width of	Clear turning circle inside (diameter):	
	Ø 150 cm	
Toilet:		
Seat height: 43 cm	Height of flush mechanism: 90 cm	
Width of approach: left hand side	Folding grab bar on the left hand	
	side: 85 cm	
Fixed grab bar on the right hand side:	Distance between bars: 75 cm	
85 cm		
Basin:		
Height and clearance beneath	Tap: pressure tap	
the basin: 69 cm and 24 cm	•	
Height of the lower edge of the mirror:	Height of bathroom fittings: 96 cm	
there is none		
Auditorium: located in the building adjacent to the families' and children's		
workshops		
The seating in the auditorium is fixed, but there are 2 spaces reserved for		
wheelchair users in the last row.		
The 3 steps to the stage can be negotiated using a portable ramp.		

Other amenities	Location	,	Main characteristics
Bookstore / Shop	Ground floor	Accessible	0 0 0 0 0
	In the adjoining building		Art activities are provided for children and families. These can also be adapted to the visually and hearing impaired







ACCESSIBILITY - VISUALLY IMPAIRED -

Information and Signs		
	e outlining the schedule of activi-	
ties and exhibitions		
Signs the same size: yes , averaged font size of ≥ 1.5 cm	age height of 100-200 cm and a	
Lettering in a colour which con-	Text and symbols: not in relief	
trasts with the background: yes	and not in Braille	
During certain exhibitions, infor	mation sheets are available in Brai-	
lle for the visually impaired		
The numbers used to identify the	e works of art as part of the audio	
guide are also in Braille		
Lift in the exhibition building		
Cab with audio signals: no	Lift buttons in contrasting	
	colour: yes	
Keypad with numbers in relief:	Keypad with numbers in Braille:	
no	no	
Lift in the workshop building		
Cab with audio signals: no	: Lift buttons in contrasting	
	colour: yes	
Keypad with numbers in relief:	Keypad with numbers in Braille:	
yes	yes	



ACCESSIBILITY - HEARING IMPAIRED -

Auditorium	
There is no magnetic induction loc	p.
Lifts	
Visual signs indicating the floor an	d Emergency button with a light to
direction of movement, both	show that the emergency call has
inside and outside the cab: yes	been received: no

100 <u>MADRID FOR ALL</u> <u>ACCESSIBLE TOURISM GUIDE</u> 101









Telephone: 91 522 66 45

Web: www.fundacion.telefonica.com

Opening times: Tuesday to Friday from 10:00 to 14:00 and from 17:00 to 20:00. Saturdays from 11:00 to 20:00. Sundays and public holidays from 11:00 to 14:00. Temporary exhibitions. Free entry.

Metro with lift: Sol Metro without lift: Gran Vía

Bus: 1, 2, 3, 5, 9, 15, 20, 40, 44, 46, 51, 52, 53, 74, **Bus:** 1, 2, 3, 5, 9, 15, 26, 46, ..., 75, 133, 146, 147, 148, 149, 150 and 202

Accessible parking: Underground parking in Plaza Santa María Soledad Torres

This remarkable building from 1929, designed by Ignacio de Cárdenas Pastor, was the first skyscraper in Europe and the highest building in Spain until 1953. Telefónica's corporate headquarters, it houses a gallery for temporary exhibitions.

CUSTOMER SERVICE

- A wheelchair is available for use by visitors.
- Guide dogs and assistance dogs are permitted.
- None of the customer service staff has any knowledge of Spanish Sign Language (SSL).

GUIDED TOURS

- Guided tours are available in Spanish, English, French and Italian.
- Guided tours for people with disabilities must be booked in advance.

ACCESS

- The exhibition rooms are accessed via no. 2, Calle Valverde, and in front of the door is a step whose height varies between 2 cm and 5 cm.
- Entry is via two sets of double, swing doors and between then there is a mat, well anchored to the floor and sufficient space for a 360° rotation in a wheelchair.
- There are double, glass doors, and they are not marked with horizontal strips or a logo in a contrasting colour. With the doors open, the width of the opening is 1.50 m.



ROUTE

- Before getting to the lobby, visitors must first cross through a security check point and scanner, with a width of 77 cm.
- The exhibition room is on the 3rd floor and is accessible via a lift from the building lobby.



ACCESSIBILITY - PHYSICALLY DISABLED

Adapted reception and information desk, in the lobby of the galleries, with a height of 106 cm

Floor access: two identical lifts connect the lobby to the exhibition hall on the third floor. A further 2 identical lifts, reserved for Foundation staff, lead to the toilet for the disabled and auditorium on the second floor.

Lifts No. 1 No. of lifts: 4, connects all floors Route: accessible up to the door Height of call buttons: **124-129 cm** Door width: 110 cm Width and depth of cab: 180 and 148 cm There is no handrail Height of lift buttons: 90-120 cm

Toilets: There is a adapted cubicle for the disabled, indicated by the International Symbol of Access (ISA), on the second floor. As the second floor closed to the public, those needing to use the toilet facilities there must be accompanied by a member of Foundation staff.

Door: opens inwards with a width of Clear turning circle inside (diameter): 85 cm Ø 150 cm Toilet: Seat height: 45 cm Height of flush mechanism: 80 cm Width of approach: right hand side Folding grab bar on the right hand 100 cm. left hand side 100 cm. front side: 68 cm ≥ 120 cm Folding grab bar on the left hand Distance between bars: 57 cm side: 68 cm Basin: Height and clearance beneath the Tap: mixer tap basin: 75 cm (variable) and 60 cm Height of the lower edge of the mirror: Height of bathroom fittings: 130 cm 105 cm

Auditorium and conference rooms: the auditorium, which is reached from Calle Valverde, is on the second floor of the building and is accessible by lift. Wheelchair users are placed in front of the first row of seats.

The stage is not easily accessible to wheelchair users.





Other amenities	Location	,	Main characteristics
		Accessible by lift	Height of counter: 106 cm



ACCESSIBILITY - VISUALLY IMPAIRED

Information and Signs		
Available to visitors is a brochure about the exhibition		
Lifts	•	
Cab with audio signals: yes	Lift buttons in contrasting	
-	colour: no	
Keypad with numbers in relief:	Keypad with numbers in Braille:	
no	no	



ACCESSIBILITY - HEARING IMPAIRED

		11122

There is no magnetic induction loop

Lifts

Visual signs indicating the floor and	Emergency button with a light to
direction of movement, both	show that the emergency call has
inside and outside the cab: yes	been received: no







LA CASA ENCENDIDA

Ronda de Valencia, 2 28012 Madrid

Telephone: 91 506 38 82

Web: www.lacasaencendida.es

Opening times: Every day from 10:00 to 22:00.

Monday morning closed

Metro with lift: Embajadores, Lines 3, 5 and Cercanías (suburban trains)

Carrias (Suburbari trairis)

Bus: 27, 34, 36, 41,119 and C

Accesible parking: underground parking

GENERAL INFORMATION

- A friendly and vibrant social and cultural centre run by the charity *Obra Social Caja Madrid* that hosts everything from the most avant-garde expressions of artistic creativity to courses and workshops on topics such as the environment and solidarity. The cultural calendar covers all media of artistic expression such as the performing arts, cinema, exhibitions and other creative contemporary pastimes. It also boasts a very comprehensive resource centre (library, media library, newspaper library, radio, photography and multimedia laboratory) that is open to all members of the public.
- The building comprises five floors plus one mezzanine floor. The basement houses the auditorium, exhibition rooms and projection/screening room; on the ground floor there are more exhibition rooms, an information desk, the court-yard and the "fair trade" souvenir store; the mezzanine floor is home to the audiovisual help desk; the first floor houses the library, newspaper library, video library, language lab, IT room and image and sound facilities; on the second floor are the work rooms, volunteer information desk, workshops, photography laboratories, multimedia study and sound and radio study. The terrace is great place to relax and is also home to the Urban Environment (Medio Ambiente Urbano) exhibition.
- It is an accessible historic building and the different floors are accessible via the lifts and stair lifts.

CUSTOMER SERVICE

- Customer care staff have been trained in dealing with the different needs of people with disabilities.
- Customer service staff do not know Spanish Sign Language (SSL).
- Assistance dogs are permitted.
- Magnetic induction loops can be borrowed to allow the hard of hearing to take part in Casa Encendida activities and those of its exhibition rooms (guided tours, talks...).



- Wheelchairs can be borrowed by visitors and the library has ergonomic "mice", magnifying glasses, specially adapted software for the blind, and assistance with Spanish Sign language upon prior request.
- There is an emergency evacuation plan in place that takes into account individuals with disabilities

GUIDED TOURS

- Guided tours are available for groups of people with disabilities upon prior request.
- Guided tours in Spanish Sign Language are provided upon prior request.
- Requests to carry out specially adapted activities should be made via the general information telephone number or via email.

ACCESS

- The entranceway is level with the street with a clearance width of **2 m**.
- The main entrance has a **15 cm** step but an alternative ramp is provided.
- The ramp is accessible, comprising one 1.20 m stretch with a 14% incline and a clearance width of 1.30 m. Neither end of the ramp has a distinctively textured and contrastingly coloured strip to warn of the change in gradient.
- There is a double, automatic sliding door with a clearance width of **125 cm**. It is marked with double horizontal stripes and the building logo in contrasting colours.
- There is an accessible route that takes visitors straight to the reception and help desk.



ACCESSIBILITY - PHYSICALLY DISABLED

Ticket sales and information desk: on ground floor with no changes in floor level. Height of the counter: **79 cm and 110 cm**

Exhibition rooms

Location and access:

The exhibition rooms are located on the ground floor and basement floor -1. All exhibition rooms can be accessed via the lift or the platform stair lifts.

All exhibition rooms can be accessed	via the lift of the platform stall lifts.
Access: set of double outward opening	Clearance width: 120 cm for each
glass doors that are always open	door
Changes in level: none	Clearance width of route: minimum of
	120 cm
Type of floor: uniform and non-slip	Rest area with benches: depends on
,	the exhibition

Height of models, display units or horizontal glass display cases: depends on the exhibition



ROUTE 01

(

used for exhibitions and other activities. The floor is level throughout and		
there are spaces reserved for people with reduced mobility		
Auditorium	·	
Location: basement	Route: Accessible via lift	
Type of floor: horizontal, on a 6.9% incline from rows 2 to 9, uniform and non-slip	Type of chairs: fixed. The first row of chairs can be dismantled to allow for more space for PRMs – with prior notice	
Spaces reserved for PRMs: yes	Marked with the International Symbol of Access (ISA): yes	
Width of reserved places: 100 cm	Depth of reserved places: 125 cm	
Audiovisual Room	•	
Location: basement	Route: Accessible via lift	
Type of floor: horizontal, on a 6.9% incline from rows 2 to 5, or with a step (three 14 cm steps) uniform and non-slip	Type of chairs: fixed	
Spaces reserved for PRMs: yes	Marked with the International Symbol of Access (ISA): yes	
Width of reserved space: 100 cm	Depth of reserved space: 125 cm	
Lift	No. of lifts: 1	
Connects all floors	Accessible up to the door	
Height of call buttons: 88 cm	Door width: 90 cm	
Width and depth of cab: 136 and 154 cm	Min. and max. height of lift buttons: 80 cm and 110 cm	
Adapted toilets	No. of adapted toilets: 4	
Location: next to the central courtyard and the lift	•	
Door: inward opening with a width of 85 cm – always kept open	Cubicle door: outward opening with a width of 85 cm	
Clear turning circle inside (diameter):	Ø 150 cm	
Toilet	0	
Seat height: 48 cm	Height of flush mechanism: 93 cm	
Width of approach: right hand side 60 cm , front 105 cm	Folding grab bar on the right hand side: 59 – 75 cm	
Fixed horizontal grab bar on the left hand side: 80 cm	Distance between bars: 62 cm	
Basin	0 0	
Height and clearance beneath the basin: 70 cm and 55 cm	Tap: mixer tap easy to use	
Height of the lower edge of the mirror: 98 cm	Max. and min. height of bathroom fittings: 90 cm and 110 cm	

Comments: The furniture and fittings and the distribution depends on the exhibition currently available. The terrace and the interior courtyard are also





ROUTE



Other amenities	Location	Access	Main characteristics
Cafeteria / Restaurant	Upper mezzanine next to the lift	Accessible via lift	Menu in Braille: No Height of bar: 83 cm and 117 cm Height of table: 73 cm Height under table: 70 cm Width under the table: 62 cm Depth under the table: 80 cm
Fair Trade Store	Ground floor next to reception desk	Accessible	Type of counter: two levels Height of counter: 79 cm and 110 cm Sufficient space for a wheelchair: yes
Library and Press Library	1st floor	Accessible via lift	Elements and assistance tools, which, with prior request, can be used



ACCESSIBILITY - VISUALLY IMPAIRED

0 i le	TT 77	-	-	ms

Location and routes: The different exhibition rooms are accessible via the lift or platform stair lifts. The top and bottom of the stairs and lifts have a distinctively textured and contrastingly coloured

strip to warn of the change in floor level, and all floors are non-slip		
Doors in a contrasting colour:	Glass doors with frames in a	
yes	contrasting colour: yes	
Changes in level: none	Type of floor: uniform and	
	non-slip	
Type of lighting: not uniform	Free of projecting elements:	
and does not produce glare	yes	
Models or plans in relief, with	Interactive elements accessible	
information in Braille: yes, on all	for visually impaired visitors:	
floors	yes, in the library	
Descriptive panels	•	
Backing material: matt	Lettering in a colour which con-	
, and the second	trasts with the background: yes	
Easy to read font: yes	Size of the lettering: 2.5 cm and	
12 cm		
Comments: On all floors next to the lift there is a map in both relief		
and in Braille of all the rooms on the floor		

some areas on a slope of not more than 6.9% , uniform and	Type of chairs: fixed
non-slip	•
Video with: narrative, dialogues	Images and sounds with
and music. Depends on the	audio-descriptions: yes, the
audiovisual content.	majority
The majority, yes	• •


Information and signs

Visitors are provided an information brochure that describes the different floors of the museum, the services available in each one and the corresponding exhibitions. It is available in different lan-

Signs the same size: **yes**, average height of **170 cm** and a font size of **2.5 cm and 12 cm**

0120 01 210 0111 and 12 0111	
	Text and symbols: in relief and in Braille
yes	• •
Main stairs	
Edge of stairs marked with a	Side protection skirting board of
non-slip strip in a contrasting	≥ 12 cm on both sides: yes, but
colour: yes	along some stretches, no
Steps have a riser: yes	All steps are the same height:
· -	yes
Steps have nosing: no	•
The space under the stairs is	Handrail on either side: yes
blocked off: yes	9 0 0
Continuous handrails on	Handrail extends at top and
half-landings: yes	bottom of stairs: yes
Distinctively textured and contras	tingly coloured strip at the top
and bottom of the stairs: yes	
_	

•	
Lifts	• • •
	Control buttons in contrasting colours: yes
Keypad with numbers in relief:	Keypad with numbers in Braille:
yes	no
Distinctively textured and contras	tingly coloured strip at entrance
to lift: no	







ACCESSIBILITY - HEARING IMPAIRED

Exhibition rooms and audiovisual rooms				
Brochure with the content of the exhibition: yes	Brochure that outlines the recommended route for the visit: yes			
Audiovisual rooms with magnetic induction loops: yes , with logo to indicate that	The narration, dialogue and sounds of the videos are subtitled: yes , the majority			
Communal WCs				
Door lock with visual aid to indicate either free or occupied: yes	Cubicle doors with a gap underneath to see if there is someone inside: yes			
Lifts	•			
Visual signs indicating the floor and direction of movement, both inside and outside the cab: yes	Emergency button with a light to show that the emergency call has been received: yes			
Emergency System Emergency alarm systems with visual alerts: yes				











MATADERO, MADRID

Paseo de la Chopera, 14 28045 Madrid

Telephone: 91 517 73 09

Web: www.mataderomadrid.org

Opening times: Tuesday to Friday from 16:00 to 22:00. Saturdays, Sundays and public holidays from 11:00 to 22:00. Closed Monday

Metro with lift: Legazpi, Lines 3 and 6

Bus: 6, 8, 18, 19, 45, 78 and 148

Accessible parking: Parking in El Paseo de la Chopera no. 71, next to the Gran Legazpi Hotel

GENERAL INFORMATION

- Madrid City Hall's contemporary creation centre. It has become a cultural venue dedicated to a variety of different artistic disciplines and temporary exhibitions. The Matadero (Slaughterhouse in English) is located on Paseo de la Chopera in the Arganzuela district in the south of Madrid, on the banks of the Manzanares River.
- It is a 12-hectare plot of different warehouses and buildings in a Neomudéjar style that is typical of industrial architecture in the late 19th and early 20th centuries. It was built in the early 20th century in an abandoned area of Madrid in response to the city's growing population and in order to replace the former Casa-Matadero at Puerta de Toledo.
- The Matadero comprises different exhibition and multipurpose rooms with a variety of functions, a cinema, open air spaces in Plaza Matadero, the complex's central square and two restaurants, the "Cantina" and the "Naves del Español".
- Movement between the different buildings and galleries is via the ground floor. They are accessible, and certain stretches, those across the water, are also feasible given that the floor level varies between a 3.5% and a 10.5% incline. The floor is mostly asphalt, concrete with certain stretches of level cobbled stones.
- Visitors can access the Centre from the different access doors leading off from the main entranceway, which is described below. A side access next to the Plaza de Legazpi and the Metro, with another two on the other side of the complex, near the Madrid Rio zone, comprising sliding doors with a clearance width of more than 2 m.



CUSTOMER SERVICE

- Customer care staff have not been trained in dealing with the different needs of people with disabilities.
- Customer service staff do not know Spanish Sign Language (SSL).
- Assistance dogs are permitted.
- None of the buildings in the complex provide magnetic induction loops to allow the hard of hearing to take part in activities at the centre (guided tours, plays, cinema, talks...).
- The centre does not provide visitors with wheelchairs, walking sticks, portable benches.
- There is an emergency evacuation plan in place that takes into account individuals with disabilities.

GUIDED TOURS

- Guided tours are available for groups of people with disabilities upon prior request.
- Requests to carry out specially adapted activities should be made via the following general information telephone number or email

ACCESS

- The entranceway is level with the street with a clearance width of 2 m.
- The main entrance to the Matadero has an access ramp.
- The ramp is feasible, is 5 m in length with a 14% incline. It has a clearance width of **2.10 m** with no handrail. Neither ends of the ramp have a distinctively textured and contrastingly coloured strip to warn of the change in gradient.
- There is a metal sliding door that is always open during opening hours or if there are any activities on. It has a clearance width of 1.72 m. Behind the door is a curtain that can hamper access for PRMs.
- The main door has a doorbell located at a height of 2 m.
- There are no doormats on the floor.
- There is an accessible route that takes visitors straight to the reception and help desk.





ACCESSIBILITY - PHYSICALLY DISABLED -

General MATADERO ticket sales: on : Height of the information desk: the ground floor in the entrance lobby, 105 cm, next to the main ticket sales with no changes in floor level. Height desk in the entrance lobby 103 cm. The cinema has its own ticket, as is the case with other

Exhibition rooms

buildings. accessible via lift.

Location and access: The museum's exhibition rooms comprise the individual buildings that are described in more detail below. There are certain building such as the "Reading Room" which has a number of different floors that are all connected via a lift. The different exhibition, workshop and performance areas and that are part of the "Design Centre", "Spanish Warehouse" (Halls 1 and 2), "the Workshop", "Film Library" and "Warehouse 16" Centre. Activities also take place in the open air, such as in the main street "Calle Matadero" and "Matadero Square". Below you can find descriptions of some of them:

"Nave 16" Exhibition rooms

Access: building 12, next to Matadero Clearance width: 95 cm for each door Square. Entry via a set of outward opening double glass doors that remain open at all times during opening hours: Changes in level: none Clearance width of route: minimum of 120 cm Type of floor: uniform and non-slip Rest area with benches: depends on the exhibition

Comments: This is the largest hall but can be divided to create a number of smaller exhibitions. One end of the vast hall is also used for plastic arts and teaching workshops

Cinema 1 "Zona Azcona"

Location: building 7, ground floor next Route: Accessible to the La Cantina Type of floor: horizontal, uniform and Type of chairs: fixed non-slip. The area reserved for PRMs are row one and two, with a 12 cm step between each row. Marked with the International Symbol Spaces reserved for PRMs: yes (3) of Access (ISA): no Depth of reserved spaces: 125 cm Width of reserved spaces: 100 cm

Comments: The ticket desk is at a height of 1.33 m and does not facilitate a frontal approach by wheelchair users and communication is through a microphone as the vendor is behind safety glass. "Cinema 2 Zone B" is a small, open-plan hall. From the lobby of building 7 to get to the ticket desk or any of the entrances to the other halls, there is a ramp with a 3.5% incline.

Lift (Building 7, Cinema	No. of lifts: 1
and Cantina)	•
Connects all floors. It is a goods lift	Accessible up to the door
that connects the lobby with the	•
basement floor -1	•

ACCESSIBLE TOURISM GUIDE

MADRID FOR ALL





Adapted toilets – the toilet assessed was that of the men's toilets in the entrance lobby (cubicles for men and women share similar characteristics, as do the rest of the toilets)	No. of adapted toilets: 16 , 8 for each sex and located in each of the communal toilets
Location: in the main lobby next to the reception desk and main ticket counter	
Door: doorway with a clearance width of 97 cm	Cubicle door: outward opening with a width of 90 cm
Clear turning circle inside (diameter): Ø	150 cm
Toilet	•
Seat height: 40 cm	Height of flush mechanism: 100 cm
Width of approach: left hand side 95 cm , front 102 cm	Fixed horizontal grab bar on the right hand side: 83 cm
Folding horizontal grab bar on the left hand side: 60 – 82 cm	Distance between bars: 78 cm
Basin	0
Height and clearance beneath the basin: 82 cm and 40 cm	Tap: mixer tap, easy to use
Height of the lower edge of the mirror: 127 cm	Max. and min height of bathroom fittings: 144 cm

Other amenities	Location	Access	Main characteristics
Cafeteria, "Naves del Español" restaurant	Building 5, ground floor of "Naves del Español"		Menu available in Braille: No Height of bar: 110 cm Height of table: 75 cm Height below table: 70 cm Width below table: 90 cm Depth below table: 42 cm
Cantina	Building 7, basement floor -1	via goods lift (described under heading	Menu available in Braille: No Height of bar: 110 cm Height of table: 75 cm Height below table: 70 cm Width below table: 90 cm Depth below table: 42 cm
"Nave de Música" (Music Warehouse) (2 similar halls, one carpeted, one not) with a "container" used as a recording studio	Ground floor off main lobby Warehouse of the main Accessible	Building, ground floor next to 16 to the left façade.	Clear turning circle inside (diameter): Ø 150 cm There are no spaces reserved for PRMs but all floors in both halls are horizontal. This building is used to access the various "containers" and halls. There are areas on a slope with between a 3.5% and a 6.9% No halls are equipped with magnetic induction loops. There are







MATADERO, MADRID

"Naves del Building 5, Accessible Both rooms share similar charac-Español" ground floor teristics except size and capacity. performance of "Naves del Depending on the performance, halls 1 and 2 Español" the stands can be set up in one way or another. There are spaces reserved for PRMs but are not clearly marked with the ISA logo. They are located in the first row and are accessible. The size of the performance determines the number of PRMs allocated. No halls are equipped with magnetic induction loops. There are specially adapted PRM toilets.





ACCESSIBILITY - VISUALLY IMPAIRED -

Exhibition rooms				
Location and routes: The different exhibition rooms are accessible and are on the same level, as are all the buildings				
Doors in a contrasting colour:	Glass doors with frames in a			
yes	contrasting colour: some yes, some no			
Changes in level: none	Type of floor: uniform and non-slip			
Type of lighting: not uniform and does not produce glare	Free of projecting elements: yes			
Models or plans in relief, with information in Braille: no	Interactive elements accessible			
Descriptive panels	for visually impaired visitors: no			
Backing material: matt	Lettering in a colour which con-			
Backing material. mate	trasts with the background: yes			
Easy to read font: yes	Size of the lettering: 3 cm			
Comments: Depending on the exhibition, the signage might change but the characteristics generally stay the same.				
Cinema - Zona Azcona and Zo				
Location: building 7	Route: Accessible/not accessible			
Type of floor: Zona Azcona: hori-	Type of chairs: fixed in Zona			
zontal, access to the cinemas	Azcona, in Zona B, there is no			
down a step, but floor in uniform	seating			
and non-slip. Zone B: the floor is	•			
horizontal, uniform and non-slip	• •			
Video with: narrative, dialogues	Images and sounds with audio-			
and music	descriptions: depending on what is being screened			
	io boiling dollocation			





Information and signs

Visitors are provided an information brochure that describes the different buildings of the centre, the services available in each one and the corresponding exhibitions or workshops. It is available in different languages.

Signs the same size: yes, average height of 170 cm and a font size of 3 cm

Lettering in a colour which contrasts with the background:

Text and symbols: not in relief and not in Braille

yes

Lifts (Building 7, Cantina and Cinema)

Cab with audio signals: no

Control buttons in contrasting

colours: yes

Keypad with numbers in relief: ves

Keypad with numbers in Braille:

ves/no

Distinctively textured and contrastingly coloured strip at entrance to lift: yes/no

Emergency System

Audible alarm system in place in case of emergency: yes



ACCESSIBILITY - HEARING IMPAIRED

Exhibition rooms and audiovisual rooms			
Brochure with the content of the	Brochure that outlines the		
exhibition: depends on exhibition	recommended route for the visit:		
	yes		
Audiovisual rooms with magnetic induction loops: no	The narration, dialogue and sounds of the videos are subtitled: depending on the screening		
Communal WCs	•		
Door lock with visual aid to indicate either free or occupied: yes	Cubicle doors with a gap underneath to see if there is someone inside: yes		
Lifts	•		
Visual signs indicating the floor and direction of movement, both inside and outside the cab: no	Emergency button with a light to show that the emergency call has been received: no		
Emergency System			
Emergency alarm systems with visual alerts: no			





ROUTE

NATIONAL MUSEUM OF ARCHAEOLOGY



NATIONAL MUSEUM OF ARCHAEOLOGY

Calle Serrano, 13 28001 Madrid

Telephone: 91 577 79 12 - 91 578 02 03

(m) Web: www.man.mcu.es

Metro with lift: Renfe: Recoletos

Metro without lift: Serrano and Colón, Line 4

Bus: 1, 2, 5, 9, 14, 15, 19, 20, 21, 27, 28, 45, 51, 52, 53, 74, 146 and 150

Public parking: Underground parking at Plaza del Descubrimiento-Centro Colón

The museum is currently closed due to a full refurbishing of its permanent collection. It is scheduled to re-open in mid 2013. It will duly be announced in the press and media.

GENERAL INFORMATION

- The museum is located in the so-called Palacio de Bibliotecas y Museos de Madrid (Madrid Library and Museums Palace), a 19th Century building, which it shares with the National Library in Calle Serrano, next to Plaza de Colón.
- In addition to floors 1, 2, mezzanine and the north wing of floor B, which house the permanent collection, there are also temporary exhibition rooms located on basement floor -1, as well as the Auditorium and conference room. There is also a workshop located on the ground floor next to the museum. On both the ground floor, next to the visitors' welcome area and on basement floor-1, there are specially adapted cubicles for people with reduced mobility (PRM). Movements between floors are accessible via both lifts and stairs.

CUSTOMER SERVICE

- Customer care staff have been trained in dealing with the different needs of people with disabilities.
- Customer service staff do not know Spanish Sign Language (SSL).
- Assistance dogs are permitted.
- Wheelchairs are available to visitors.
- There is an emergency evacuation plan in place that takes into account individuals with disabilities.

GUIDED TOURS

- Guided tours are available for groups of people with disabilities upon prior
- Spanish Sign Language guided tours are available upon prior request.
- Requests to carry out specially adapted activities should be made via the following telephone number 91 578 02 03 with at least 15 days prior notice.



Accessible multimedia tours are also provided, with subtitles, audio-description, audio-navigation as well as videos in Spanish Sign Language.

ACCESS

- The entranceway is level with the street with a clearance width of 2 m.
- The main entrance has a **15 cm**, with an alternative ramp next to it.
- The ramp is feasible, is **30 m** in length, broken down into three **10 m** lengths, with a **1.2 m** landing between each one. It has a **6.9%** incline with a clearance width of **3.14 m**. There is a double handrail on either side that extends past both ends of the ramp. Neither ends of the ramp have a distinctively textured and contrastingly coloured strip to warn of the change in gradient.
- The interior entrance to the museum comprises three sets of automatic, sliding, double, glass doors. Each set of doors has a clearance width of **2.03 m**. They are marked with the words Entrada (Entrance) and Salida (Exit).
- There is a doormat securely affixed to the floor between each set of doors.
- There is an accessible route that takes visitors straight to the reception and help desk.



users: side

ACCESSIBILITY - PHYSICALLY DISABLED

Ticket sales: on the ground floor past the cloakroom, accessible. Height: 73 cm and 110 cm	Height of the information desk: 73 cm and 104 cm		
Permanent exhibition rooms			
Location and access: The museum's permanent exhibition rooms are located			
	ors 1, 2 and the mezzanine. All exhibi-		
tion rooms can be accessed via lift			
Access: doorway	Clearance width: ≥ 120 cm		
Changes in level: none	Clearance width of route: minimum of		
	120 cm		
Type of floor: uniform and non-slip	Rest area with benches: yes		
Height of interactive information	Height of computers and interactive		
display at entrance: 201 cm	screens: none		
Approach of displays for wheelchair	Height, depth and width of approach		





NATIONAL MUSEUM OF ARCHAEOLOGY

ROUTE 05

Temporary exhibition rooms				
Location and access: The museum's to	emporary exhibition rooms are located			
on basement floor -1 and is accessible via the lift				
Access: sliding door – always open	Clearance width: 240 cm			
Changes in level: none	Clearance width of route: minimum of			
•	120 cm			
Type of floor: uniform and non-slip	Rest area with benches: yes			
Comments: The exhibition display unit	s and furniture change depending on			
the exhibition.				
Conference Room				
Location: basement floor -1	Route: Accessible via lift			
Type of floor: horizontal and non-slip	Type of chairs: fixed			
The space reserved for the PRMs, as	•			
well as the rest of the hall is tiered.	♥ ● ●			
Floors are non-slip throughout	0 0 0			
Spaces reserved for PRMs: yes.	Marked with the International Symbol			
	of Access (ISA): no			
Width of reserved space: 100 cm	Depth of reserved space: 120 cm			
Comments: accessing the conference				
wide with a 10.5% incline and handrail	s on one side that do not extend past			
either end.				
Lift No. 1 North Wing	No. of lifts: 1			
Connects the ground floor with the	Accessible up to the door			
upper permanent exhibition floors	•			
Height of call buttons: 111 cm	Door width: 90 cm			
Width and depth of cab: 150 and	Min. and max. height of lift buttons:			
127 cm	90 cm and 110 cm			
Lift No. 2 South Wing	No. of lifts: 2			
Connects the ground floor with the	Accessible up to the door			
upper permanent exhibition floors	0			
Height of call buttons: 111 cm	Door width: 90 cm			
Width and depth of cab: 150 and	Min. and max. height of lift buttons:			
127 cm	90 cm and 110 cm			
Lift No. 3 Glass elevator	No. of lifts: 1			
Connects the ground floor with base-	Accessible up to the door			
ment floor -1 (temporary exhibitions,	•			
conference room) the upper	♥ 0 0			
permanent exhibition floors	0 0			
Height of call buttons: 98 cm	Door width: 90 cm			
Width and depth of cab: 125 and	Min. and max. height of lift buttons:			
125 cm	90 cm and 100 cm			
Adapted toilets assessed:	No. of adapted toilets: 4 cubicles.			
men's toilets on the ground	One per sex per group of toilets on			
floor	the ground floor and on basement			
	floor -1. All share the same			
Learner and testing the second	characteristics			
Location: next to the cloakroom, the	On the ground floor, accessible			
lockers and the ticket desk	•			

area: none





ROUTE



	•
Door: inward opening with a width of	Cubicle door: sliding door with a
80 cm	width of 86 cm
Clear turning circle inside (diameter):	
	5 150 CIII
Toilet	•
	Height of flush mechanism: 95 cm
Width of approach: right hand side	Folding grab bar on the right hand
95 cm, left hand side 100 cm and	side: 54 – 75 cm
front 97 cm	, Side. 04 70 o iii
	•
Folding grab bar on the left hand	Distance between bars: 61 cm
side: 54 – 75 cm	•
Basin	0
Height and clearance beneath the	Tap: pressure tap
U	tap. prossure tap
basin: 73 cm and 47 cm	•
Height of the lower edge of the mirror:	Max. and min. height of bathroom
112 cm	fittings: 80 cm and 150 cm
· · = · · · ·	,

Other amenities	Location	Access	: Main : characteristics
Locker room	Ground floor off main lobby	Accessible	Type of counter: no counter Lockers use a coin-and-key opening system. Max and min. height of the lockers: 170 cm and 54 cm . Sufficient clearance space for a wheelchair: yes
Cloakroom	Ground floor off main lobby	Accessible	Type of counter: double Height of counters: 110 cm and 74 Sufficient clearance space for a wheelchair: yes
Cafeteria	Ground floor off main lobby	Accessible	Under construction at time of visit
Store	Ground floor off main lobby	Accessible	Under construction at time of visit
Breast- feeding room	Basement floor -1 – part of women's toilets	Accessible	Clear turning circle inside (diameter): Ø 150 cm Height of changing table: 83 cm The changing table allows front wheelchair access: yes Sink: no



ACCESSIBILITY – VISUALLY IMPAIRED —

Exhibition rooms		
Location and routes: The differer via the lift as well as via the stairs museums glazed courtyards		
Doors in a contrasting colour:	Glass doors with frames in a	
no	contrasting colour: none	
Changes in level: none	Type of floor: uniform and non-slip	
Type of lighting: uniform and does not produce glare	Free of projecting elements: yes	
Models or plans in relief, with information in Braille: under development at time of visit	Interactive elements accessible for visually impaired visitors: yes , information booths for the visually impaired available in different exhibition halls	
Auditorium – Audiovisual room	n	
Location: basement floor -1	Route: Accessible	
Type of floor: horizontal. The area reserved for PRMs and the rest of the floor is tiered. The entire floor is non-slip	Type of chairs: fixed	
Video with narrative, dialogues and music: depends on the event	Images and sounds with audio- descriptions: depends on the event	
Conference room	, 575110	
Location: basement floor -1	Route: Accessible via ramp	
Type of floor: horizontal. The area reserved for PRMs and the rest of the floor is tiered. The entire floor is non-slip	Type of chairs: fixed	
Video with narrative, dialogues and music: depends on the event	Images and sounds with audio- descriptions: depends on the conference or event	
Comments: accessing the conference room is via a ramp, 5 m long, 2.17 m wide with a 10.5% incline and handrails on one side that do not extend past either end. Neither ends of the ramp have distinctively textured and contrastingly coloured strip to warn of the change in gradient.		







NATIONAL MUSEUM OF ARCHAEOLOGY

ROUTE

Information and signsVisitors are provided an information brochure that describes the different floors of the museum, the services available in each one and the corresponding exhibitions. It is available in different languages.

Signs the same size: under development at the time of assess-

Main stairs - connecting the ground floor with the upper floors

	
Edge of stairs marked with a non-slip strip in a contrasting colour: no	Side protection skirting board of ≥ 12 cm on both sides: yes
Steps have a riser: yes	All steps are the same height: yes
Steps have nosing: no	•
The space under the stairs is blocked off: yes	Handrail on either side: yes
Continuous handrails on half-landings: yes	Handrail extends at top and bottom of stairs: yes
Distinctively textured and contra and bottom of the stairs: no	stingly coloured strip at the top
Main stairs – connecting the g	ground floor with basement floor
Edge of stairs marked with a non-slip strip in a contrasting colour: no	Side protection skirting board of ≥ 12 cm on both sides: yes
Steps have a riser: yes	All steps are the same height: yes
Steps have nosing: no	•
The space under the stairs is blocked off: yes	Handrail on either side: yes
Continuous handrails on half-landings: yes	Handrail extends at top and bottom of stairs: yes
Distinctively textured and contra and bottom of the stairs: no	
floors)	nnect ground floor with upper
Cab with audio signals: no	Control buttons in contrasting colours: yes
Keypad with numbers in relief: yes	Keypad with numbers in Braille: yes
Distinctively textured and contra to lift: no	stingly coloured strip at entrance

Lifts No 3 (1 cab, connects floor -1)	ground floor with basement
•	Control buttons in contrasting colours: yes
Kevpad with numbers in relief:	Kevpad with numbers in Braille:

yes Distinctively textured and contrastingly coloured strip at entrance to lift: **no**





ves

ACCESSIBILITY - VISUALLY IMPAIRED

Exhibition rooms and audiovisual rooms			
Brochure with the content of the	Brochure that outlines the		
exhibition: yes	recommended route for the visit:		
	yes		
Audiovisual rooms with magnetic	The narration, dialogue and sounds		
induction loops: yes, with logo	of the videos are subtitled: yes , for		
to indicate that	the vast majority of videos and		
	documentaries		
Communal WCs			
Door lock with visual aid to indicate	Cubicle doors with a gap underneath		
either free or occupied: yes	to see if there is someone inside:		
	: yes		
Lifts 1 & 2			
Visual signs indicating the floor and	Emergency button with a light to		
direction of movement, both inside	show that the emergency call has		
and outside the cab: yes	been received: yes		
Lift 3			
Visual signs indicating the floor and	Emergency button with a light to		
direction of movement, both inside	show that the emergency call has		
and outside the cab: yes	been received: yes		
Emergency System			
Emergency alarm systems with visual alerts: no			





NATIONAL CALCHOGRAPHY MUSEUM

Calle Alcalá, 13 28014 Madrid

Telephone: 91 524 08 64

Web: www.rabasf.com

Opening times:

Goya Hall: Tuesday to Sunday from 10:00 to 15:00, including public holidays. Closed Monday. During temporary exhibitions, the Goya Hall will open and close at the same times as the exhibition. During the set-up and dismantling of exhibitions, access will be restricted. Temporary exhibitions: Check opening times.

Metro with lift: Sol, Lines 1, 2 and 3

Bus: 5, 15, 20, 51, 52, 53 and 150

Accessible parking: Underground parking in Plaza de las Cortes

GENERAL INFORMATION

CALCHOGRAPH

- The National Museum of Chalcography was founded in 1789 to collect and conserve etchings made by Spanish artists. Nowadays it is one of the best collections of chalcographic etchings in the world, with artefacts that date from the 16th through to the 21st centuries, the largest collection being those of Bullfighting, War Disasters, Quirks and Whims of Goya. It also hosts temporary exhibitions focusing on the graphic arts.
- The exhibition space is all housed on a single floor. The building is also home to the Museum of the San Fernando Royal Fine Arts Academy.
- There is an accessible route to the exhibition space via two lifts but these can only be used if accompanied by a member of staff.

CUSTOMER SERVICE

- Customer service staff do not know Spanish Sign Language (SSL).
- Assistance dogs are permitted.
- Visitors can be provided wheelchairs.
- There is no emergency evacuation plan in place that takes into account individuals with disabilities.

ACCESS

- The entranceway is level with the street with a clearance width of > 2 m.
- The main entrance is level with the floor with a clearance width of 2.20 m



ROUTE

- The main door is always open and acts as the access point for vehicles too.
- There is an accessible route that takes visitors straight to the ticket counter, reception and help desk.

ACCESSIBILITY - PHYSICALLY DISABLED

Ticket sales: on ground floor with no changes to floor level.	Height of the information desk: 117 cm		
Exhibition rooms			
Location and access: The museum's exhibition rooms are located on the 1st floor. All exhibition rooms can be accessed via the two lifts or the stair.			
Access: automatic door	Clearance width: 156 cm		
Changes in level: none	Clearance width of route: minimum of 110 cm		
Type of floor: uniform and non-slip	Rest area with benches: no		
Height of models, display units or horiz	ontal glass display cases: 130 cm		
Lift No. 1	No. of lifts: 2		
Connects the ground floor to basement level -1	Accessible up to the door		
Height of call buttons: 114 cm	Door width: 230 cm		
Width and depth of cab: 250	Min. and max. height of lift buttons:		
and 150 cm	105 cm and 135 cm		
Lift No. 2	No. of lifts: 2		
Connects the 1st floor to basement level -1	Accessible up to the door		
Height of call buttons: 114 cm	Door width: 230 cm		
Toilets	No. of adapted toilets: 0		
Location: in the main exhibition rooms	On the 1st floor, accessible		
Door: inward opening with a width of	Cubicle door: inward opening with a		
73 cm	width of 68 cm		
Clear turning circle inside (diameter): 2	0 60 cm		
Toilet	•		
Seat height: 39 cm	Height of flush mechanism: 76 cm		
Width of approach: right hand side	Grab bar on the right hand side: none		
27 cm, left hand side 27 cm and front 90 cm	0 0 0 0		





Basin	0 0
	Tap: mixer tap, easy to use
basin: 84 cm and 58 cm	0
Height of the lower edge of the mirror:	Max. and min. height of bathroom
90 cm	fittings: none

Other amenities	Location	Access	Main characteristics
Souvenir store	1st floor	o o o o	Type of counter: single level Height of counter: 87 cm Sufficient clearance width for wheelchair users: yes



ACCESSIBILITY - VISUALLY IMPAIRED

Exhibition rooms			
Location and routes: The different exhibition rooms are accessible			
via the lift or the stairs.			
Doors in a contrasting colour:	Glass doors with frames in a		
yes	contrasting colour: yes		
Changes in level: none	Type of floor: uniform and		
	non-slip		
Type of lighting: uniform, softly	Free of projecting elements: yes		
lit and does not produce glare	0 0		
Models or plans in relief, with	Interactive elements accessible		
information in Braille: no	for visually impaired visitors: no		
Descriptive panels	•		
Backing material: matt	Lettering in a colour which con-		
_	trasts with the background: yes		
Easy to read font: yes	Size of the lettering: 2.5 cm		
Lettering in a colour which	Text and symbols: in relief and		
contrasts with the background:	not in Braille		
yes	0		





Main stairs	
non-slip strip in a contrasting colour: yes	Side protection skirting board of 12 cm on both sides: yes
Steps have a riser: yes	0
	All steps are the same height: yes
	Handrail on either side: yes , or
blocked off: yes	only on one side
Continuous handrails on	Handrail extends at top and
half-landings: no	bottom of stairs: no
Distinctively textured and contras and bottom of the stairs: no	tingly coloured strip at the top





ACCESSIBILITY - HEARING IMPAIRED -

Exhibition rooms and audiovisual rooms		
Brochure with the content of the	Brochure that outlines the	
exhibition: no	recommended route for the visit: no	
Communal WCs		
	Cubicle doors with a gap underneath to see if there is someone inside: no	





CERRALBO MUSEUM

Ventura Rodríguez, 17 28008 Madrid

Telephone: 91 547 36 46

(f) Web: http://museocerralbo.mcu.es

Opening times: Tuesday to Saturday from 9:30 to 15:00. Sundays and public holidays from 10:00 to 15:00. Closed: Every Monday, as well as January 1, May 1, December 24, 25 and 31, and local holidays.

Metro with lift: Ventura Rodríguez and Plaza España

Bus: 1, 2, 3, 44, 46, 74, 75, 133, 148, 202, C1 and C2

The Cerralbo Museum is the only remaining example of a private mansion of those that sprang up in the Madrid neighbourhood of Argüelles in the last quarter of the nineteenth century.

This palace / museum holds important collections of paintings, sculpture, the decorative arts, drawings, prints and archaeological artefacts; all in their original home, and brought together by the museum's founder, the seventeenth Marquis de Cerralbo, Don Enrique de Aguillera y Gamboa, who bequeathed his possessions and home to the state upon his death in 1922. The building is a beautiful Italianate palace surrounded by gardens, in whose interior the life and atmosphere of the period can still be felt as the visitor begins with the majestic staircase, then passes though the dining room, billiard room and magnificent ballroom. The collection of paintings includes works by El Greco, Zurbarán, Van Dyck, Tintoretto and Tiziano. The museum also contains outstanding examples of wooden furniture and beautiful Venetian lamps.

CUSTOMER SERVICE

- Wheelchairs are available for use by visitors.
- There is a magnetic induction loop in the ticket office, the function room and the teaching room.
- Audio guides and radio guides which connect to portable induction loops and amplifiers are also available.
- Guide dogs and assistance dogs are permitted.
- None of the customer service staff has any knowledge of Spanish Sign Language (SSL).





GUIDED TOURS

- The museum provides Spanish Sign Language (SSL) interpreters for courses, meetings, conferences and other public activities. Interpreters can be booked, with at least 1 week's notice, by calling 91 547 36 46.
- Guided tours for groups are run by volunteers from the Confederation and Workshops for the Elderly, and must be booked at least 15 days in advance. Tours take place on Tuesdays, Thursdays, Fridays and Saturdays.

ACCESS

- The main entrance to the palace / museum, comprises a **1.20 m** wide door which remains open during public opening hours. The doors lead to a small reception area and then a second door, made of glass and wood in turn leads to the palace's main staircase. The staircase is **90 cm** wide.
- Wheelchair access is via the door to the garden. Ask the security staff, located at no. 17, Calle Ventura Rodríguez, the main entrance, to open this door upon arrival, or pre-advise the museum of your visit by calling **91 547 36 46**. Users of hearing aids or hearing implants are advised to request the radio-guide which connects to the magnetic induction loop, when taking the tour.
- In the garden is a platform lift which goes to the mezzanine floor, which marks the start of the route through the palace and the exhibition rooms.
- The exhibition rooms are located on the mezzanine and first floors. The first floor is reached by way of the palace's Escalera de Honour or Staircase of Honour.
- Wheelchair users can reach the first floor exhibitions by an lift reserved for people with reduced mobility (**PRM**), who must be accompanied by a member of staff.



ACCESSIBILITY - PHYSICALLY DISABLED

Adapted customer services desk located on the mezzanine floor, with a height of **83 cm**

Floor access: the lift is required to access the second gallery (Main Floor)		
Museum Lift	No. of lifts: 1, connects the building's	
	three floors (Main floor, mezzanine	
	and lower ground floor)	
Route: accessible	Height of call buttons:	
	112 and 119 cm	
Door width: 80 cm	Width and depth of cab:	
	95 and 140 cm	
Height of lift buttons: 110-143 cm	Height of handrail: 90 cm	





	e located on the lower gound floor and e International Symbol of Access (ISA)	
Door: opens outwards with a width of 81 cm	Ø 160 cm	
Toilet:	0 0	
Seat height: 45 cm	Height of flush mechanism: 100 cm	
Width of approach: right hand side	Fixed grab bar on the right hand side:	
67 cm , left hand side 120 cm , front	80 cm	
108 cm) D	
Folding grab bar on the left hand	Distance between bars: 110 cm	
side: 64 and 80 cm))	
Basin:		
Height and clearance beneath the	Tap: mixer tap	
basin: 83 cm and 43 cm		
	Height of bathroom fittings:	
	85 and 105 cm	
Workshop: located in the semi-basement, accessible		
The museum has a room equipped with tables and chairs that is used as a		
classroom-workshop.		

Other amenities	Location	Access	Main characteristics
Work of art of the month		Possible	Exhibition featuring a single work of art from the museum collection with corresponding explanations
exhibition	Mezzanine and main floor		It is feasible to tour the whole museum in a wheelchair although in certain areas of the exhibition rooms, one must be especially careful given the quantity of objects that decorate the exhibitions and rooms.



ROUTE 03



ACCESSIBILITY - VISUALLY IMPAIRED

Information and Signs

Brochures are available in Spanish, English and French, although the museum does not offer large type versions of these. However, a large type version of the "Museo Accessible" ("Accessible Museum") guide is available. This guide is also printed in contrasting colours, and includes routes around the museum as well as general information about the museum and specific information regarding its special services for disabled visitors. The guide was conceived as a brochure for the visually impaired.

Panels outside each room display the name of the room and a brief description of its contents.

Signs the same size: **yes**, average height of **40-170 cm** and a font size of **1 cm**

Lettering in a colour which contrasts with the background: yes

Lifts

Text and symbols: not in relief and not in Braille

Cab with audio signals: **yes**Lift buttons in contrasting colour: **no**

Keypad with numbers in relief: Keypad with numbers in Braille: yes




ACCESSIBILITY - HEARING IMPAIRED

Classroom, Auditorium, Work of Art of the Month and Ballroom Equipped with magnetic induction loop Lifts

Visual signs indicating the floor and direction of movement, both inside and outside the cab: **yes**

Emergency button with a light to show that the emergency call has been received: **no**





MUSEUM OF AMERICA

Avenida Reyes Católicos, 6 28040 Madrid

Telephone: 91 543 94 37 / 91 549 26 41

Web: http://museodeamerica.mcu.es

Opening times:

Summer (1 May to 31 October): Tuesday to Saturday, from 9:30 to 20:30

Sunday and public holidays from 10:00 to 15:00. Closed Monday.

Winter (1 November to 30 April): Tuesday to Saturday, from 9:30 to 18:30

Sunday and public holidays from 10:00 to 15:00. Closed Monday





GENERAL INFORMATION

- The museum was created by way of Decree on 19 April 1941 to house artefacts from the Americas from the royal collections, the Natural History Museum and the National Museum of Archaeology. It has a collection that numbers over 25,000, which, chronologically date from the Palaeolithic times up to the present day. It is a state museum and is managed by the Spanish Ministry of Culture.
- The museum has three floors that are open to the public (ground floor, 1st and 2nd). On the ground floor, in addition to the reception and the store is the temporary exhibition space and the auditorium. The first and second floors are broken down into a number of different galleries that line the central landscaped courtyard. A lift is available to facilitate movement between floors.

CUSTOMER SERVICE

- Customer care staff have not been trained in dealing with the different needs of people with disabilities.
- Customer service staff do not know Spanish Sign Language (SSL).
- Assistance dogs are permitted.
- Magnetic induction loops are available so that the hard of hearing can take part in museum activities (guided tours, talks...).
- People with Reduced Mobility (PRMs) are provided wheelchairs.
- There is no emergency evacuation plan in place that takes into account individuals with disabilities.





GUIDED TOURS

- Guided tours are available for groups of people with disabilities upon prior request.
- Guided tours using Spanish Sign Language (SSL) are available upon prior request.
- Requests to carry out specially adapted activities should be made via the following general information telephone 91 543 94 37 or to the following email: grupos.mamerica@mecd.es
- Audio-guides are available in Spanish, English and French.

ACCESS

- The entranceway is level with the street with a clearance width of **1.20 m**.
- The main entrance to the building has three steps measuring **11 cm and 16 cm** high with an alternative ramp.
- The ramp is accessible with a length of 6 m and a 10.3 % incline. It has a clearance width of 1.20 m but does not have a handrail, and on either side of the ramp, there is a 30 cm high kerb. Neither ends of the ramp have a distinctively textured and contrastingly coloured strip to warn of the change in gradient.
- The entrance has three sets of doors. The first consists of an iron gate, with two inward opening doors. It has a clearance width of 1.53 m and stays open during opening times. The other two sets are double glass doors that open in both directions. The first has a clearance width of 1.57 m and the second of 1.77 m. They are not marked with double horizontal stripes in contrasting colours.
- Between the sets of doors is a doormat securely affixed to the floor.
- There is an accessible route that takes visitors straight to the reception and help desk.
- The customer help desk is equipped with a permanent magnetic induction loop, marked with the corresponding logo.



ACCESSIBILITY - PHYSICALLY DISABLED

Ticket sales and information desk: on the ground floor. No changes in floor level. Height of the information desk: **92 cm**

Exhibition rooms

Location and access: The different exhibition rooms are located on the ground floor and floors 1 and 2 and are all accessible via the lift with no changes to floor level. Temporary exhibition rooms are housed on the ground floor, with the permanent exhibitions "Knowing the Americas", "The Reality of the Americas", "Society", "Religion" and "Communication" on the upper floors.

Access: swinging glass doors that are Clearance width: > 173 cm kept open at all times and in

temporary exhibition spaces, there is an automatic sliding door

MADRID FOR ALL ______ACCESSIBLE TOURISM GUIDE ______133









ROUTE

	46		
/ 1	Aï	_	١
()	71	╗	
		λb	,
	্ভ	~	2

Changes in level: yes, navigated using permanent and temporary ramps	Clearance width of route: minimum of 80 cm
Type of floor: uniform and non-slip	Rest area with benches: yes , in the main courtyard of the 1st floor and in the audiovisual rooms on the 1st and 2nd floors
Height of models, display units or horizontal glass display cases: 61 - 90 cm	Height of computers and interactive screens: none
Approach area for wheelchair users to the exhibits: from the side	Height, depth and width of approach area: there is no frontal approach for wheelchair users.
Comments: In the "Knowing the American access a replica of the Natural His Century by climbing a ramp that is 72 the "Reality of the Americas" exhibition one ramp and down another of the sar clearance width of 1.50 m, are 4.8 m I drail on either side at a height of 93 cr of the ramp. The ramp has a non-slip side.	story Department dating from the 18th cm long and a 12% incline. To access a on the 1st floor, visitors must go up me size and dimensions. Both have a ong with a 12% incline. There is a hann that does not extend past either end
Audiovisual rooms on the 1st and 2	nd floors
Location: the "Reality of the Americas" on the 1st floor and "Society" on the 2nd floor	
Type of floor: horizontal, uniform and non-slip	Type of chairs: fixed and tiered in the form of an amphitheatre
Spaces reserved for PRMs: no	Marked with the International Symbol of Access (ISA): no
Comments: wheel chair users can pos	sition themselves before the front row.
Lift	No. of lifts: 1
Connects the ground floor with floors 1 and 2	Accessible up to the door
Height of call buttons: 104 cm	Door width: 103 cm
Width and depth of cab: 224 and 188 cm	Min. and max. height of lift buttons: 85 cm and 104 cm
Height of handrail: 90 cm	0
Adapted toilets	No. of adapted toilets: 1
Location: next to the cloakroom	Ground floor, accessible
Door: inward opening with a width of 78 cm – it has a spring to close it	Cubicle door: outward opening with a width of 78 cm
Clear turning circle inside (diameter):	Ø 140 cm
Toilet	•
Seat height: 41 cm	Height of flush mechanism: 77 cm
Width of approach: right hand side 21 cm, left hand side 21 cm and front 140 cm	Folding grab bar on the right hand
	•

Folding grab bar on the left hand side: 80 cm	Distance between bars: 64 cm	(
Basin		
	Tap: requires a twisting action of the wrist and is difficult to use	
Height of the lower edge of the mirror: 107 cm	Max. and min height of bathroom fittings: 116 cm and 135 cm	

Other amenities	Location	Access	Main characteristics
Parking	Exterior	Accessible with no changes to floor level	Type of pavement: asphalt, uniform and non-slip Number of parking spaces reserved for people with reduced mobility (PRM): none The parking spaces are not marked out on the floor. There is non-public parking at the museum but PRM visitors can request access to it with prior notification.
Cloakroom	Ground floor, behind the reception desk	Accessible	Clearance width: 97 cm Max. and min. heights of the lockers: 185 cm and 0 cm Key-and-coin opening system Sufficient clearance width for wheelchair users: yes
Souvenir store	Ground floor opposite the reception desk	Accessible	Type of counter: single level Height of counter: 92 cm Sufficient clearance width for wheelchair users: yes
Auditorium	Ground floor next to the administration offices		There are spaces reserved for PRMs but they are not clearly identified with the ISA sign. They are located next to the front row and are accessible. There is a permanent magnetic induction loop equipped throughout the auditorium but it is not clearly indicated with the corresponding logo.







MUSEUM OF AMERICA

ROUTE

ACCESSIBILITY - VISUALLY IMPAIRED

Exhibition rooms

Location and routes:

The different exhibition rooms are located on the ground floor and floors 1 and 2 and are all accessible via the lift with no changes to floor level. Temporary exhibition rooms are housed on the ground floor with the permanent exhibitions "Knowing the Americas" "The

Reality of the Americas", "Society", "Religion" and "Communication" on the upper floors			
Doors in a contrasting colour: no doors, exhibition rooms are	Glass doors with frames in a		
contrasting colour: yes, in the	temporary exhibition rooms on the ground floor		
connected via archways.	greamente.		
Changes in level: yes, but can	Type of floor: uniform and		
be navigated by permanent and	non-slip		
temporary ramps Type of lighting: not uniform and	Free of projecting elements: yes		
in some areas does produce	• · · · · · · · · · · · · · · · · · · ·		
glare	0 0		
Models or plans in relief, with information in Braille: none	Interactive elements accessible		
illomation in braille. Hone	for visually impaired visitors:		
Descriptive panels			
Backing material: matt	Lettering in a colour which con-		
	trasts with the background: yes		
Easy to read font: yes	Size of the lettering: 1-4 cm		
Auditorium – Audiovisual rooms on the 1st and 2nd floors share the same characteristics			
Location: "The Reality of the	Accessible		
Americas" 1st floor, "Society"	0 0 0		
on the 2nd floor	0 0		
Type of floor: horizontal, uniform			
and non-slip	an amphitheatre		

Information and signs

Visitors are provided an information brochure that describes the different floors of the museum, the services available in each one and the corresponding exhibitions. It is available in different languages.

Video with: narrative and music Images and sounds with audio-

descriptions: no

Signs the same size: yes, average height of 84 cm and 2 m with a font size of 3 - 4 cm

Lettering in a colour which con- Text and symbols: not in relief trasts with the background: yes and not in Braille

Main stairs		(
Edge of stairs marked with a non-slip strip in a contrasting	Side protection skirting board of ≥ 12 cm on both sides: yes	
colour: no	•	

All steps are the same height: Steps have a riser: yes yes

Steps have nosing: yes

The space under the stairs is Handrail on either side: no. blocked off: none iust on one side Continuous handrails on Handrail extends at top and

bottom of stairs: no half-landings: no Distinctively textured and contrastingly coloured strip at the top

and bottom of the stairs: no

Control buttons in contrasting Cab with audio signals: no

colours: no

Keypad with numbers in Braille: Keypad with numbers in relief:

Distinctively textured and contrastingly coloured strip at entrance

to lift: **no Emergency System**

Audible alarm system in place in case of emergency: yes



ACCESSIBILITY - HEARING IMPAIRED

Exhibition rooms and audiovisual rooms		
Brochure with the content of the exhibition: yes	Brochure that outlines the recommended route for the visit: yes	
Audiovisual rooms with magnetic induction loops: no	The narration, dialogue and sounds of the videos are subtitled: yes. In Spanish	
Communal WCs		
Door lock with visual aid to indicate either free or occupied: no	Cubicle doors with a gap underneath to see if there is someone inside: no	
Lifts	•	
Visual signs indicating the floor and direction of movement, both inside and outside the cab: yes	Emergency button with a light to show that the emergency call has been received: no	
Emergency System Emergency alarm systems with visual alerts: no		





WAX MUSEUM

Paseo de Recoletos, 41 28004 Madrid

Telephone: 91 319 26 49

Web: www.museoceramadrid.com

Opening times: Monday to Friday from 10:00 to 14:30 and from 16:30 to 20:30. Saturdays, Sundays and public holidays from 10:00 to 20:30.

Metro without lift: Colón

Bus: 5, 14, 15, 21, 27, 45 and 53

Accessible parking: Underground parking in Paseo de Recoletos

Recreating on a life-scale some of the best known celebrities from the world of arts, sport, politics and Spanish and international socialites through an emotional combination of spaces, atmosphere, light and sound.

CUSTOMER SERVICE

- Wheelchairs are available for use by visitors.
- Guide dogs and assistance dogs are permitted.
- One member of the customer service staff has any knowledge of Spanish Sign Language (SSL).

GUIDED TOURS

No guided tours are available.

ACCESS

- The Wax Museum is on the lower ground floor of the building, and is reached via the entrance on Paseo de Recoletos, bordering the courtyard to the left. Before reaching the lifts is a double, glass swing door, each door being **80 cm** wide. They are not marked with horizontal strips or a logo in a contrasting colour.
- After the door is a ramp, **2.40 m** long, **85 cm** wide and with an incline of **3.8%**.
- Any one of 4 lifts can be used to get to the lower ground floor. They have audible signals, and the cabs are wide enough to accommodate a wheelchair user and companions.
- The lifts lead to the museum's patio by way of a downward-sloping ramp, 86 cm wide, 1.35 m long and with a non-recommended incline of 17.6%.
- Entry to the courtyard is through a double glass door, each door being **80 cm** wide. They are not indicated with a contrasting coloured markings.



ROUTE 01

- People with reduced mobility can access the museum from Paseo de Recoletos via staircase, with 2 sections of 12 steps, and via from one of the exits from Colón Metro station.
- The museum is divided into 2 galleries, both of which are entered from the courtyard.
- The entrance to the first gallery is a glass door which swings in both directions and is **84 cm** wide. It is marked with the museum's logo. The gallery's exit door is **78 cm** wide.
- Entry to and exit from the second gallery is via 4 glass swing doors which do not require any markings. Each one is 88 cm wide.



ACCESSIBILITY - PHYSICALLY DISABLED

Ticket sales: next to the entrance to the second gallery. Height of counter: **117 cm**

Floor access: Gallery 1 is all on one level. To reach the "Sala del Crimen" (Hall of Crime") from Gallery 2, there is a flight of stairs with more than 10 steps to be negotiated, and no alternative accessible way up.

Building lift
Route: possible, up to the door
Height of call buttons:
100 and 130 cm

Door width: **84 cm** Width and depth of cab: **120 and 140 cm**

Height of lift buttons: **100-130 cm** Height of handrail: **100 cm**

Tollets: the cubicle for wheelchair users, indicated by the International Symbol of Access (ISA), is located next to the lifts on the same floor of the building as the museum, and is kept locked. The key can be obtained from the ticket office. The toilet door is **90 cm** wide.

Toilet door: opens inwards with a width of **88 cm**Clear turning circle inside (diameter):

Ø **150 cm**

Cubicle door: opens inwards with a width of 88 cm

Toilet:

Seat height: **50 cm**Width of approach: left hand side
≥ **80 cm**, front ≥ **120 cm**Height of flush mechanism: **110 cm**Fixed grab bar on the right hand side: **80 cm**

There is no grab bar on the left hand side

Basin:

Height and clearance beneath the basin: **73 cm and 30 cm** Tap: **mixer tap**

Height of the lower edge of the mirror: Height of bathroom fittings: 80 cm

100 cm





ACCESSIBILITY - VISUALLY IMPAIRED

Information and Signs

The way through both galleries is linear, so there is no need for any directional signs. The only signs are those showing the names of the people represented by the wax figures.

A brochure (in Spanish only) is available, which lists the contents of the galleries and gives general information about the museum

Lifte

Liito	
Cab with audio signals: yes	Lift buttons in contrasting
	colour: yes
Keypad with numbers in relief:	Keypad with numbers in Braille:
ves	ves



ACCESSIBILITY - HEARING IMPAIRED

Lifts

Visual signs indicating the floor and	Emergency button with a light to
direction of movement, both	show that the emergency call has
inside and outside the cab: ves	been received: no







MUSEUM OF THE SAN FERNANDO ROYAL ACADEMY OF FINE ARTS

Palacio de Don Juan de Goyeneche Calle de Alcalá, 13 28014 Madrid

Telephone: 91 524 08 64

Web: http://rabasf.insde.es

Opening times: Tuesday to Saturday 9:00 to 15:00. Sundays and public holidays from 9:00 to 14:30. Closed Mondays as well as 1st and 6th January, 1st and 30th May, 24th, 25th and 31st December. Also closed on one of the following local public holidays: 15th May, 9th September or 9th November.

Exhibition opening times: consult web page

Metro and suburban train network with lift: Sol Metro without lift: Sevilla

Bus: 3, 5, 9, 15, 20, 51, 52, 53 and 150

Accessible parking: Underground parking Sevilla

The creation of the Real Academia de Bellas Artes (Royal Academy of Fine Arts) was first promoted by Felipe V in 1744, but it was his son, Fernando VI, who signed the Royal Decree of Foundation in 1752 for the perfection and study of the noble arts of painting, sculpture and architecture. It was built between 1724 and 1725 by architect José Benito Churriguera as a palatial home for the banker Juan de Goveneche. It was refurbished and improved in 1773 by Diego de Villanueva to house the Academy. The museum houses an important collection of paintings (including 13 works by Goya), sculpture and other works of art from a variety of different European schools.

CUSTOMER SERVICE

- A wheelchair is available for use by visitors.
- Guide dogs and assistance dogs are permitted.
- One member of the customer service staff has any knowledge of Spanish Sign Language (SSL).

GUIDED TOURS

- Public guided tours with limited places take place on Tuesdays, Thursdays and Fridays at 11:00. Tours do not take place in August.
- Guided tours for groups can be arranged with prior notice. Email: museo.visitas@rabasf.org

140



ACCESS

- Access is via the former main entrance to the palace. There is a door, **2.24 m** wide with a lowered step that remains open during public opening hours.
- Access to the museum is via the palace's main stairs. Visitors with reduced mobility can access the different floors using either of the two lifts: one, for staff use only, which has room for two to three wheelchairs and a number of companions, and the other, which has room for a single wheelchair and one companion.
- The temporary exhibition room is on the mezzanine floor and can be reached via the main stairs. Visitors with reduced mobility can access this floor via a lift, which has room for a single wheelchair and a companion.



ACCESSIBILITY - PHYSICALLY DISABLED

Ticket sales, next to the entranceway with a height of 115 cm

Floor access: There is a step before the door to the museum's lift, which can be negotiated by using a portable ramp. The temporary exhibition halls are reached by using the teaching staff lift. Visitors must be accompanied by a member of museum staff when using the lifts.

member of museum stall when using the lifts.		
Museum Lift	No. of lifts: 1, connects the building's	
	four floors	
Route: accessible via portable ramp	Height of call buttons: 100 cm	
Door width: 200 cm	Width and depth of cab:	
	256 and 150 cm	
	Height of handrail: 100 cm	
Teaching staff Lift	No. of lifts: 1, connects the building's	
	four floors	
Route: accessible up to the door	Height of call buttons: 100 cm	
Door width: 66 cm	Width and depth of cab:	
	115 and 135 cm	
Height of lift buttons: 100-120 cm	Height of handrail: 100 cm	



ROUTE 01

Toilets: there are **4** cubicles for the disabled, all of which are indicated by the International Symbol of Access **(ISA)** logo. Two of these are unisex, and are located on the first and third floors respectively. There are separate facilities for ladies and gentlemen on the second floor.

for ladies and gentlemen on the secon	d floor.			
Door: opens inwards with a width of	Clear turning circle inside (diameter):			
83 cm	Ø 150 cm			
Toilet:	•			
Seat height: 50 cm	Height of flush mechanism: 120 cm			
Width of approach: right hand side	Folding grab bar on the right hand			
102 cm, left hand side 114 cm, front	side: 55 cm and 73 cm			
≥ 120 cm	•			
Folding grab bar on the left hand	Distance between bars: 69 cm			
side: 55 cm and 73 cm	•			
Basin:	•			
Height and clearance beneath the	Tap: mixer tap			
basin: 80 cm (variable) and 62 cm	•			
Height of the lower edge of the mirror:	Height of bathroom fittings: 100 cm			
100 cm				
Auditorium: on the second floor, accessible by lift				
Wheelchair users are placed in front of the first row of seats.				
There is no accessible route to the sta	ge for wheelchair users.			

Other amenities	Location		Main characteristics
	Ground floor, next to the entrance	Accessible	Same as the ticket office





ACCESSIBILITY - VISUALLY IMPAIRED

Information and Signature	ans
---------------------------	-----

A brochure showing the different floors of the museum and the facilities available.

ille:
ille:
ille.



ACCESSIBILITY - HEARING IMPAIRED

Auditorium

There is no magnetic induction loop

Lifts

Visual signs indicating the floor and direction of movement, both inside and outside the cab: **yes**Emergency button with a light to show that the emergency call has been received: **no**







AIRCRAFT MUSEUM



AIRCRAFT MUSEUM

Carretera de Extremadura, km. 10,5 28024 Madrid

Telephone: 91 509 16 90

Web: www.ejercitodelaire.mde.es/ea/pag

Opening times: Tuesday to Sunday from 10:00 to 14:00. Closed: Monday, January 1, Easter Thursday and Good Friday, December 10 and 25. Guided Tours for Groups: Prior reservation via letter or fax (fax: 91 710 68 47). Visitors are recommended to book by telephone between Monday and Friday.

Metro with lift: Cuatro Vientos
Train and suburban train network: Cuatro Vientos

Bus: 518, 521, 523. Empresa Blas: departs Príncipe Pío

The Cuatro Vientos Air Base occupies a total surface area of 70,000 m2, divided into 7 hangars and 7 open-air display platforms. Since 1981, it has been home to some 150 aircraft (planes and helicopters) and it also has displays showing uniforms, medals, engines, models, weapons, and other aircraft-related objects. The museum has a renowned collection of engines.

CUSTOMER SERVICE

- Guide dogs and assistance dogs are permitted.
- None of the customer service staff has any knowledge of Spanish Sign Language (SSL).

GUIDED TOURS

■ Tours are run by the 'Friends of the Air Museum'. There is also a program of educational activities for adults, young people and children which introduces the museum and tells the story of Spanish aviation and the Air Force.

144 <u>MADRID FOR ALL</u> <u>ACCESSIBLE TOURISM GUIDE</u> 145



ACCESS

- Before reaching the museum entrance, visitors must first pass by the ticket office and a security checkpoint.
- Entry is via a ramp, **1.50 m** wide, **4 m** long and with a suitable incline of **6.9%**. Once past the security checkpoint, there is another ramp, **2.0 m** wide, **1.50 m** long and with a non-recommended incline of **14%**, which marks the start of accessible route around the museum. Both ramps have non slip floor surfaces.
- All the museum's indoor and outdoor exhibition and display spaces are on the same level.
- Some of the outside paths leading to display of aircraft are made of compacted earth.



ACCESSIBILITY - PHYSICALLY DISABLED

Ticket sales, at a height of 90 cm				
Toilets: there is 1 unisex cubicle for w	heelchair users, indicated by the Inter-			
national Symbol of Access (ISA) logo.				
Main toilet door: double swing doors	Cubicle door: open inwards with a			
with a width of 68 cm	width of 95 cm			
Clear turning circle inside (diameter): Ø 150 cm				
Toilet:	•			
Seat height: 39 cm	Height of flush mechanism: 74 cm			
Width of approach: right hand side	There is a grab bar			
1.2 m, left hand side 1 m, front				
> 200 cm				
Basin:				
Height and clearance beneath the	Tap: mixer tap			
basin: 84 cm and 50 cm				
Height of the lower edge of the mirror:	Height of bathroom fittings:			
95 cm	80 and 90 cm			

Other amenities	Location	Access	Main characteristics
Refectory	Ground floor	Accessible	Height of bar: 110 cm There are no toilets adapted for wheelchair users. There are no tables





ACCESSIBILITY - VISUALLY IMPAIRED

Information and Signs

There is no brochure showing the floor plan or information about the exhibition.

Signs the same size: yes, average height of **59 and 205 cm** and a font size of **≥ 1.5 cm**

Lettering in a colour which contrasts with the background: yes

Text and symbols: not in relief
and not in Braille



ACCESSIBILITY - HEARING IMPAIRED

Exhibition

The exhibition includes information posters and photographs





RAILWAY MUSEUM

Estación de Madrid Delicias Paseo de las Delicias. 61 28045 Madrid

Telephone: 91 506 84 78

Web: www.museodelferrocarril.org

Opening times: Tuesday to Sunday from 10:00 to 15:00. Closed Monday, public holidays, January 1 and 6, May 1 and December 25.

Metro with lift: Delicias

Bus: 8, 19, 45, 47, 59, 85 and 86

This museum is to be found in the former Delicias station, the oldest railway station in Madrid. The station was opened by Don Alfonso XII and Dona María Cristina in 1880, and is one of the nineteenth century's most significant examples of iron architecture. This monumental building has housed the museum since 1984, and holds one of the most complete collections of historic railway memorabilia in Europe.

CUSTOMER SERVICE

- Guide dogs and assistance dogs are permitted.
- None of the customer service staff has any knowledge of Spanish Sign Language (SSL).

GUIDED TOURS

- Tours for people with special needs are available. Visit educacionmuseo@ffe.es for more information.
- There is also a program of educational activities for adults, young people and children, which can be adapted for groups with special needs by prior arrangement.

ACCESS

- There is a **12 cm** high step in front of the main door, which can be negotiated via a concrete ramp, 1.90 m wide, 90 cm long and with an incline of 12.2%.
- There is a double, wooden partially glazed door. Each side of the door has a width of 1.05 m, and it opens outwards.





ACCESSIBILITY - PHYSICALLY DISABLED

Ticket sales, in the lobby of the museum. The counter is at a height of

Floor access: the building has 2 floors connected by an lift. The museum's

cafe is in the passenger car of an old train, and is reached by way of some		
stairs.		
Lift	No. of lifts: 1, connects floors 0, 1	
Deuter as a sell-la sur to the days	and 2	
Route: accessible up to the door	Height of call buttons: 133 cm	
Door width: 70 cm	Width and depth of cab:	
	98 and 93 cm	
Height of lift buttons: 132-150 cm	There is no handrail	
Toilets: There is a separate toilet for v	wheelchair users, indicated by the Inter-	
national Sign of Access (ISA). There	is a 5 cm step before the main door to	
the toilets.	·	
Door: opens inwards with a width of	Clear turning circle inside (diameter):	
130 cm	Ø 150 cm	
Toilet:	## 0 0	
Seat height: 39 cm	Height of flush mechanism: 74 cm	
Width of approach: right hand side	Folding grab bar on the right hand	
110 cm, front 150 cm	side: 65 cm and 85 cm	
Fixed grab bar on the left hand side:	Distance between bars: 72 cm	
65 cm	• •	
Basin:	•	
Height and clearance beneath the	Tap: mixer tap	
basin: 60 cm and 25 cm	•	
Height of the lower edge of the mirror:	Height of hathroom fittings:	
88 cm	80 cm and 85 cm	
OO CIII	ov cili aliu oo cili	

Other amenities	Location	Access	Main characteristics
Shop	Ground floor	Accessible	•
converted train carriage	Ground floor	There are six 17 cm high steps	Height of bar: 110 cm There are no adapted toilets for wheelchair users
Eiffel Room and Theatre	•	Not accessible	Access by climbing a set of over ten steps with no alternative access route.
Delicias Room	Second floor	Accessible by lift	There are a number of halls that are accessible by wheelchair users





ACCESSIBILITY - VISUALLY IMPAIRED

Information and Signs

Brochures showing the different floors of the museum, the facilities available on each floor and details of the corresponding exhibitions are available to visitors. The brochure is not available in Braille.

Signs the same size: **yes**, average height of **100 and 300 cm** and a font size of ≥ **5 cm**

a long size of 2 3 cm	
Lettering in a colour which con-	Text and symbols: not in relief
trasts with the background: yes	: and not in Braille
Lifts	0 0 0
Cab with audio signals: no	Lift buttons in contrasting
	colour: yes
Keypad with numbers in relief:	Keypad with numbers in Braille:
no	no



ACCESSIBILITY - HEARING IMPAIRED

_	_			


There is no magnetic induction loop

Lifts

Visual signs indicating the floor and direction of movement, both inside and outside the cab: **yes**Emergency button with a light to show that the emergency call has been received: **no**







PRADO MUSEUM

Paseo del Prado, s/n 28014 Madrid

Telephone: 902 10 70 77

Web: www.museodelprado.es

Opening times: Monday to Saturday from 10:00 to 20:00. Sundays and public holidays from 10:00 to 19:00.

Metro with lift: Atocha Renfe

Metro without lift: Banco de España and Retiro

Bus: 9, 10, 14, 19, 27, 34, 37 and 45

Accessible parking: Underground parking in Plaza de las Cortes

GENERAL INFORMATION

- Considered by many to be the best art gallery in the world, this museum is without doubt one of the most important artistic centres on the planet, and something which every visitor to Madrid must see. The collection includes Spanish art treasures from the sixteenth to the eighteenth century, as well as important works of the Flemish and Venetian schools, and, to a lesser extent, examples of German, French and English paintings.
- The museum comprises four floors. These are all accessible and visitors can move between floors using the lifts, stairs or escalators. On the ground floor, access from the *Jerónimos* building to the *Villanueva* building is via a series of ramps.
- Being a protected historic site, the *Tesoro del Delfín* Gallery, located on floor -1 can only be accessed via steps with no alternative access available.

CUSTOMER SERVICE

- Free entry for the disabled and the person accompanying them, should their presence be required for the visit
- Customer care staff have been trained in dealing with the different needs of people with disabilities or people with special needs.
- Customer service staff know the Spanish Sign Language (SSL).
- Guide dogs and assistance dogs are permitted.
- Audio-guides available in Spanish, English, French, Italian, German and Russian.
- Audio-guides for children also available.
- Individual magnetic induction loops available and these are compatible with the audio-guides.
- Signing-guides available for the deaf.
- Wheelchairs and walking sticks are available to visitors as are push chairs for small children
- There is an emergency evacuation plan in place that takes into account individuals with disabilities.



GUIDED TOURS

- "The Prado for all": Educational tours available for people with disabilities. For more information, please call 91 330 28 07, or send an email to elpradopara todos@museodelprado.es
- Educational activities available with Spanish Sign Language (SSL) interpreters.

ACCESS

- The entrance to the museum is level with the street.
- Level entrances are available via Puerta de los Jerónimos, in the adjoining extension to the Prado, and via the Puerta de Velázquez, in the Villanueva building. To reach both doors without having to negotiate stairs, entry is via Paseo del Prado.
- The Los Jerónimos entrance has an automatic opening glass door. It is 90 cm wide. It is marked with horizontal stripes but not in a contrasting colour.
- The Velázquez entrance door is made of glass, is ≥ 90 cm wide is kept open at all times.
- People with reduced mobility can purchase their tickets without queuing up at ticket counters 1 and 2 at the Goya entranceway, the one reserved for groups of visitors. With 72 hours prior notice, PRMs can also request permission to park their vehicle in the square just outside the museum located in the Goya entrance. More information available by calling 91 330 28 00.
- There is an accessible route that takes visitors straight to the reception and help desk area in the Jerónimos lobby.



ACCESSIBILITY - PHYSICALLY DISABLED

Ticket sales: in *Jerónimos* lobby, at the Goya Door with no change in floor level and a height of 80 cm

Height of the information desk:

: 80 cm

Exhibition rooms

Location and access:

The museum's exhibition rooms are spread over four floors. All rooms can be accessed via the lifts, stairs or escalators.

On the ground floor, getting from the Jerónimos building to the Villanueva building is via a series of ramps, each under 3 m in length and with a 12% incline or less.

Being a protected historic site, the Tesoro del Delfín Gallery, located on floor -1 can only be accessed via steps with no alternative access available for wheelchair users. The rooms are open-plan and accessible.

Type of floor: uniform and non-slip	Rest area with benches: yes
Auditorium	•
Location: ground floor of the	Accessible
Jerónimos building	•
Type of floor: with steps, uniform	Type of seating: fixed
and non-slip	•
Spaces reserved for PRMs: yes, in	Indicated by the International Symbol
row 17, the last row	of Access (ISA): no

PRADO MUSEUM

ROUTE

Comments: Wheelchair users can access the stage using a lift reserved for		
museum staff	0 N	
Lift no. 1 Jerónimos Building	No. of lifts: 2	
Connects the ground floor with floors	Accessible up to the door	
1 and 2.		
Height of call buttons: 100 cm	Door width: 90 cm	
Width and depth of cab: 130 and	Min. and max. height of lift buttons:	
165 cm	90 cm and 140 cm	
Height of handrail: 80 - 90 cm	Mirror facing door: yes	
Lift no. 2 Villanueva Building.	No. of lifts: 3	
Central Nucleus		
Connects the ground floor with floors	Accessible up to the door	
1 and 2.	•	
Height of call buttons: 100 cm	Door width: 90 cm	
Width and depth of cab: 165 and	Min. and max. height of lift buttons:	
170 cm	90 cm and 140 cm	
Height of handrail: 80 - 90 cm	Mirror facing door: yes	
Lift no. 3 Villanueva Building -	No. of lifts: 2	
Goya entranceway		
Connects the first floor with the	Feasible. Access to the mezzanine	
mezzanine	is via two sets of stairs, one with 5	
	steps, and the other with 6. An	
	alternative ramp is available as well	
	as a stair lift	
Height of call buttons: 100 cm	Door width: 90 cm	
Width and depth of cab: 165 and	Min. and max. height of lift buttons:	
170 cm	90 cm and 140 cm	
Height of handrail: 80 - 90 cm	Mirror facing door: yes	
	s via two sets of stairs, one with 5 steps,	
and the other with 6. An alternative ran		
Lift no. 4 Villanueva Building.	No. of lifts: 2	
Murillo entranceway		
Connects the first floor and floors -1,	Feasible. Access to the mezzanine is	
1 and 2	via two Accessible up to the door	
Height of call buttons: 100 cm	Door width: 75 cm	
Width and depth of cab: 70 and	Min. and max. height of lift buttons:	
150 cm	90 cm and 140 cm	
Height of handrail: 80 - 90 cm	Mirror opposite the door: yes	
Adapted toilets	No. of adapted toilets: 6 , clearly	
Land the second of the second	indicated with the ISA sign	
Location: ground floor <i>Jerónimos</i> building	Accessible	
Door: inward opening with a	Cubicle door: outward opening with a	
clearance width of 90 cm	clearance width of 85 cm	
Clear turning circle inside (diameter):		
Toilet		
Seat height: 45 cm	Height of flush mechanism: 120 cm	
Width of approach: right hand side	Folding grab bar on the right hand	
110 cm, left hand side 70 cm and	side: 60 – 75 cm	
front 120 cm	0 0	
	7	

ACCESSIBLE TOURISM GUIDE





Folding grab bar on the left hand side: 60 - 75 cm	Distance between bars: 60 cm
Basin	
Height and clearance beneath the basin: 72 cm and 48 cm allowing wheelchair users to approach from the front	Tap: mixer tap
Height of the lower edge of the mirror: 120 cm	Max. and min height of bathroom fittings: 100 cm

Other amenities	Location	Access	Main characteristics
Cloakroom	Next to all four entrances	Accessible	Operated by museum staff. Accessible lockers for wheelchair users
Cafeteria / Restaurant	On ground floor of <i>Jerónimos</i> building	Accessible	Height of the bar: 115 cm Square tables with a central leg leg to allow wheelchair users to approach from the front
•	Ground floor and first floor)	Ground floor of the <i>Jerónimos</i> Building and first floor of the <i>Villanueva</i> building.



ACCESSIBILITY - VISUALLY IMPAIRED

Exhibition rooms

Location and routes: The museum's exhibition rooms are spread over four floors. All rooms can be accessed via the lifts, stairs or escalators.

On the ground floor, getting from the *Jerónimos* building to the *Villanueva* building is via a series of ramps, each under **3 m** in length and with a **12%** incline or less.

The *Tesoro del Delfin* located on floor -1 has several. The rooms are open-plan and accessible. They are accessed via a series of wide hallways. Furniture is set out in such a way as to not obstruct visually impaired visitors.

vicually impaired vicitore.	
Doors in a contrasting colour:	Glass doors with frames in a
no doors, just doorways	contrasting colour: yes , the
	the door to the Jerónimos Buil-
	ding remains open at all times
	and two horizontal stripes in a
	contrasting colour



ROUTE 01

Changes in level: navigated	Type of floor: uniform without	
using ramps	dips or rises and non-slip	
Type of lighting: uniform and does not produce glare	Free of projecting elements: yes	
Models or plans in relief, with	Interactive elements accessible	
information in Braille: none	for visually impaired visitors: no	
Descriptive panels	0 0 0	
Backing material: matt	Lettering in a colour which contrasts with the background: yes	
Easy to read font: no	Size of the lettering: ≥ 1.5 cm	
Comments: The museum has parabout the location of different ame easily identified	nels that provide information	
Information and signs		
Visitors are provided an information ferent floors of the museum, the sthe corresponding exhibitions. It is	on brochure that describes the dif- services available in each one and	
Signs the same size: yes , average	ne height of < 175 cm and a font	
size of ≥ 1.5 cm	· · · · · · · · · · · · · · · · · · ·	
Lettering in a colour which contrasts with the background: yes	Text and symbols: not in relief and not in Braille	
Standardized pictograms: yes	0	
Lift no. 1 Jerónimos Building	•	
Cab with audio signals: no	Control buttons in contrasting colours: no	
Keypad with numbers in relief: yes	Keypad with numbers in Braille: yes	
Distinctively textured and contrastingly coloured strip at entrance to lift: no		
Lift no. 2 Villanueva Building		
Cab with audio signals: no	Control buttons in contrasting colours: no	
Keypad with numbers in relief: yes	Keypad with numbers in Braille: yes	
Distinctively textured and contrast to lift: no		
Lifts No. 3 Villanueva Building	- Gova entranceway	
Cab with audio signals: no	Control buttons in contrasting colours: no	
Keypad with numbers in relief: yes	Keypad with numbers in Braille: yes	
Distinctively textured and contrast to lift: no		





Lift no. 4 Villanueva Building - Murillo Gate

Cab with audio signals: **no**Control buttons in contrasting

colours: **no**

Keypad with numbers in relief: Keypad with numbers in Braille:

yes yes

Distinctively textured and contrastingly coloured strip at entrance

to lift: **no**



ACCESSIBILITY - HEARING IMPAIRED

Exhibition rooms and audiovisual rooms

Brochure with the content of the exhibition: **yes**, it is available in recommended route for the visit:

various languages yes

Audiovisual rooms with magnetic induction loops: **yes**, in the last five rows (13-17)

Communal WCs

Door lock with visual aid to indicate either free or occupied: **yes**

Cubicle doors with a gap underneath to see if there is someone inside:

Emergency button with a light to

Emergency button with a light to

Emergency button with a light to

show that the emergency call has

show that the emergency call has

show that the emergency call has

been received: no

been received: no

been received: no

been received: no

show that the emergency call has

Lift no. 1 Jerónimos Building

Visual signs indicating the floor and direction of movement, both inside and outside the cab: **yes**

Lift no. 2 Villanueva Building

Visual signs indicating the floor and direction of movement, both inside and outside the cab: **yes**

Lift no. 2 Villanueva Building

Visual signs indicating the floor and direction of movement, both inside and outside the cab: **yes**

Lift 3 Villanueva Building Goya entranceway

Visual signs indicating the floor and Emergency button with a light to

Visual signs indicating the floor and direction of movement, both inside and outside the cab: **yes**

Lift 4 Villanueva Building Murillo entranceway

Visual signs indicating the floor and direction of movement, both inside and outside the cab: **yes**

Emergency button with a light to show that the emergency call has been received: **no**

Emergency System

Emergency alarm systems with visual alerts: no





MUSEUM OF ROMANTICISM



MUSEUM OF ROMANTICISM

Calle de San Mateo, 13 28004 Madrid

Telephone: 91 448 10 45

Web: http://museoromanticismo.mcu.es

Opening times: Winter, Monday to Saturday from 9:30 to 18:30. Summer, Monday to Saturday, from 9:30 to 20:30. Sundays, from 9:30 to 15:00.

Metro without lift: Alonso Martínez and Tribunal

Bus: 3, 37, 40 and 149

Accessible parking: Underground parking in Calle

Founded in 1924, the Museum of Romanticism is characterised by both its richness and its diversity. The Museum provides visitors with a global vision, encompassing the art, history and the day-to-day goings on in Spain during the Age of Romanticism. A charming and comprehensive collection that transports visitors back to former times. A tour of its magnificent halls, where visitors can enjoy wonderful displays of paintings, miniatures, furniture, decorative arts, illustrations, drawings and photographs.

CUSTOMER SERVICE

- 5 wheelchairs are available for use by visitors.
- Guide dogs and assistance dogs are permitted.
- None of the customer service staff have knowledge of Spanish Sign Language (SSL).
- Visitors with hearing aids or hearing implants are provided with their own magnetic induction loops so that they are able to take part in the many activities staged by the museum.
- Magnifying devices are available to the visually impaired to facilitate the reading of texts and posters during their visit.

GUIDED TOURS

- Group visits must be arranged at least 15 days in advance and can comprise no more than **20** people.
- Audio guides which provide descriptions of each of the museum's rooms are also available, and these allow the visually impaired to fully enjoy the museum facilities.
- Sign-guides (video signing with subtitles) are available for the hearing impaired.



ACCESS

- The main entrance is via Calle San Mateo. The door has a cross-bar, and is immediately followed by 3 steps making it inaccessible. There is a portable ramp available (2.18 m long and 1 m wide) for use in the event of entry by the alternative accessible entrance not being possible. The ramp's incline is variable, depending on where it is used.
- People with reduced mobility should enter by way of the rear of the building at 14, Calle Beneficencia. They should telephone first. The doorway is 1.60 m wide, and there are no steps. Following the door is a stair lift (300 kg maximum load) which descends four 16 cm steps.
- The route to the reception is accessible via the San Mateo Courtyard. The doors have a width of ≥ 80 cm.



ACCESSIBILITY - PHYSICALLY DISABLED

The reception and information desk of the museum is in the lobby of the museum. It is at a height of **85 cm**

Floor access: Two floors of the museum are open to the public, and are connected by a lift. Access to the rest of the museum is restricted. The cab has 2

doors which form a right angle. The exit to the first floor leads to a passage 90		
cm wide, from where the route around the exhibition begins.		
Inside Lift	No. of lifts: 1, connects floors 0 and 1	
	Height of call buttons: 126 cm	
Door width on ground floor: 80 cm	•	
Door width on first floor: 68 cm	Width and depth of cab:	
	182 and 110 cm	
	Height of handrail: 95 cm	
Toilets: There is a cubicle for wheelchair users, which also includes baby		
changing facilities, next to the public toilets behind the museum's reception		
area. The toilet door carries the International Symbol of Access (ISA) logo.		
Main door: opens outwards with a width of 88 cm		
Cubicle door: opens outwards with	Clear turning circle inside (diameter):	
a width of 85 cm	Ø 150 cm	
Toilet:	•	
Seat height: 54 cm	Height of flush mechanism: 95 cm	
Width of approach: left hand side	No grab bar on the right hand side	
44 cm, front ≥ 120 cm	0 6	
Folding grab bar on the left hand side: 65 cm and 80 cm		



Basin:

Height and clearance beneath Tap: mixer tap the basin: 70 cm and 55 cm

Height of the lower edge of the mirror: Height of bathroom fittings: 120 cm 108 cm

Auditorium: on the ground floor, easily accessible, with no steps or changes in floor level.

All seats in the auditorium are removable, and there are no spaces specifically reserved for wheelchair users.

Three steps lead upwards to the stage and there is no alternative accessible route.

Other amenities	Location	Access	Main characteristics
Shop	Ground floor next to foyer		Height of the counter: 80 cm
Cloakroom	Ground floor next to ticket office	Accessible	
Cafe	Ground floor after the shop		Located in the Garden Rooms, that lead on to the Magnolio Gardens
Library	Ground floor	Accessible via the offices as the doorway is too narrow	The library can only be used one a study or research request has been made
Interactive room	First floor	Accessible by lift	The tables are 77 cm high and there is a silent interactive video on the age of Romanticism





/	ō		
	ηĿ	ξ.	
/ 1		N.	7
	•		_

Teatrino Hall First	floor Accessible by lift	The exhibition comprises a model of a typical period house with 10 large windows set at two different heights, 130 cm and 175 cm through which one can see holograms that show the say to day life of the period.
Temporary Grouexhibition rooms	und floor There are two steps which can be negotia- ted using a ramp	The ramp is 2.40 m long and 1 m wide and the incline depends where it is being employed.



ACCESSIBILITY - VISUALLY IMPAIRED

Information and Signs

Visitors are provided with a brochure outlining the different activities and exhibitions being held at the museum.

Signs the same size: **yes**, average height of ≥ 175 cm and a font size of ≤ 1.5 cm

Lettering in a colour which con- Text and symbols: **not in relief** trasts with the background: yes

and not in Braille

Lifts

Cab with audio signals: no

Lift buttons in contrasting colour: ves

Keypad with numbers in relief:

Keypad with numbers in Braille:

ves



ACCESSIBILITY - HEARING IMPAIRED

Ticket sales and souvenir shop

Both are equipped with magnetic induction loop

Auditorium

The auditorium is currently being refurbished but there are plans to implement a magnetic induction loop there.

Visual signs indicating the floor and direction of movement, both inside and outside the cab: ves

Emergency button with a light to show that the emergency call has been received: no



THE COSTUME MUSEUM





THE COSTUME MUSEUM

Avenida Juan de Herrera, 2 28040 Madrid 28040 Madrid

Telephone: 91 550 47 00

(f) Web: http://museodeltraje.mcu.es

Opening time: Tuesday to Saturday from 9:30 to 19:00 Sunday and public holidays from 10:00 to 15:30. Closed Monday, 1 and 6 January, 1 May and 24, 25 and 31 December.

Metro with lift: Ciudad Universitaria, Line 6 and Moncloa. Lines 3 and 6

Bus: 46, 62, 82, 83, 132 and 133

GENERAL INFORMATION

- The museum is set up in such a way that it provides visitors with a comprehensive insight into the history of clothing in Spain from ancient times to the present day. The exhibition is structured around a series of chronological eras (18th, 19th and 20th centuries) and specialised exhibition rooms (Regional Dress, Mariano Fortuny and Cristóbal Balenciaga).
- The museum boasts a teaching/workshop area that deals with a vast array of questions about clothes such as Why do we wear clothes? How are clothes made? or What shape do clothes have? All these can be answered through the artefacts on exhibit at the museum: replica clothes, mannequins, textiles and other textile related artefacts, and the gradual inclusion of tactile exhibits that can be enjoyed by the visually impaired.
- The Museum is also an Ethnological Heritage Research Centre that is managed by the Spanish Ministry of Culture.
- The ground floor of the museum houses the temporary exhibition spaces and the cafeteria. The permanent collection, the auditorium, the library and the teaching workshops are on the first floor. Movement between the different floors is facilitated by the use of lifts.

CUSTOMER SERVICE

- Customer care staff have not been trained in dealing with the different needs of people with disabilities.
- Customer service staff do not know Spanish Sign Language (SSL).
- Assistance dogs are permitted.
- People with Reduced Mobility (PRMs) are provided wheelchairs.
- Magnetic induction loops are available so that people with hearing aids can take part in the different museum activities.
- There is no emergency evacuation plan in place that takes into account individuals with disabilities.



THE COSTUME MUSEUM

ROUTE **07**

GUIDED TOURS

- Guided tours are available for groups of people with disabilities upon prior request.
- Guided tours using Spanish Sign Language (SSL) are available upon prior request.
- Requests to carry out specially adapted activities should be made via the following general information telephone 91 550 47 08 or to the following email: difusion.reservas.mt@mecd.es
- Audio-guides are available in Spanish, English and French.

ACCESS

- The entranceway is level with the street with a slight 3.5% incline and a clearance width of 1.20 m.
- The Costume Museum is located on the 1st floor. The museum is accessed via the outside staircase that connects the ground floor with the first floor. The stairwell comprises two sets of 16 steps with a clearance width of 8 m. The steps have both a riser and a nosing. In front of the stairs, there are two single steps, one 15 cm high, the other 26 cm. The stairs have a handrail on both sides at a height of 1 m. Neither ends of the ramp have a distinctively textured and contrastingly coloured strip to warn of the change in gradient.
- The main door to the museum is made of tinted glass, with two doors that open in both directions. Each door has a clearance width of **97 cm**. They are both marked with a circle in a contrasting colour.
- Just after the main door is a doormat securely affixed to the floor.
- There is alternative accessible entry via the lifts, and these are clearly signposted located at the stairs and bearing the International Sign for Accessibility (ISA). This entrance has restricted access and is only available to People with Reduced Mobility (PRM).
- The door accessing the lift comprises two glass doors that open in both directions. It has a clearance width of 1.38 m. They are marked with a green circle. Just before the lift is another door with the same characteristics followed by an 82 cm ramp that is 1.46 m wide with an accessible 10% incline. It has a non-slip floor.
- Upon exiting the lift, visitors must go through two emergency doors that lead to the Museum's customer help desk. To open the doors, visitors must first call on the intercom that is located at a height of 1.47 m. The doors have a clearance width of 87 cm.
- There is an accessible route that takes visitors straight to the reception and help desk.



ACCESSIBILITY - PHYSICALLY DISABLED

Ticket sales and information desk: on the first floor with no changes in floor level. Height of the information desk: **107 cm**

Permanent exhibition rooms

Location and access: The museum's permanent exhibition rooms are located on the 1st floor. All exhibition rooms can be accessed with no changes to floor level.

Clearance width: ≥ 120 cm
Clearance width of route: minimum of
120 cm
Rest area with benches: yes, benches
with no back support or armrests are
available in all exhibition rooms
Height of computers and interactive
screens: at different heights. Screens
at 135-160 cm and mouse at 105 cm
Height, depth and width of approach
area: the furniture does not accommo-
date wheelchair approach

Comments: At the end of the tour is the reconstruction of a walkway. Access is via a ramp that measures **2.40 m** in length, **1.70 m** wide with a **11.7%** incline. From the permanent exhibition rooms, visitors can access the "workshop" area via two sets of double tinted glass doors that swing in both directions with a clearance width of **76 cm**. They are heavy and are difficult to open for wheel-chair users. There is no audiovisual room. The audiovisual projection is part of the exhibition, and there are benches there for visitors to rest.

Temporary exhibition rooms

Location and access: The museum's temporary exhibition rooms are located on the ground floor outside the main museum. It can be accessed via the courtyard and there are no changes to the floor level.

Access: two sets of double glass doors that swing open in both directions.	•
	Clearance width of route: minimum of 120 cm
, · · · · · · · · · · · · · · · · · · ·	Rest area with benches: depends on the exhibition
Lift	No. of lifts: 2 – both with the same characteristics
Connects all floors via a ramp describes above	Accessible up to the door
Height of call buttons: 127 cm	Door width: 110 cm
Width and depth of cab: 153 and 144 cm	Min. and max. height of lift buttons:

162 <u>MADRID FOR ALL</u> <u>ACCESSIBLE TOURISM GUIDE</u> 163







THE COSTUME MUSEUM





Adapted toilets	No. of adapted toilets: one specially
	adapted cubicle for each sex in each of the toilets
	• • • • • • • • • • • • • • • • • • • •
Location: next to the reception area	On the 1st floor, accessible
Door: inward opening with a width of	Cubicle door: inward opening with a
82 cm	width of 80 cm
Clear turning circle inside (diameter): Ø	150 cm
Toilet	0
Seat height: 41 cm	Height of flush mechanism: 74 cm
Width of approach: left hand side	Folding grab bar on the right hand
172 cm, front 90 cm	side: 53 – 75 cm
Grab bar on the left hand side: none	•
Basin	
Height and clearance beneath the	Tap: mixer tap easy to use
basin: 63 cm and 30 cm	•
Height of the lower edge of the mirror:	Max. and min height of bathroom
91 cm	fittings: 87 cm and 94 cm
Comments: the sink height is adjustable	
	·

Other amenities	Location	Access	Main characteristics
ticket sales and	1st floor next to the customer care desk	Accessible	Maximum height of the lockers: 144 cm and 59 cm. Coin-and-key system requires a twisting action of the wrist. Sufficient manoeuvring space for wheelchair users: yes Height of cloakroom counter: 106 cm
Cafeteria / Restaurant	Ground floor of the museum building	Accessible	Braille menu available: No Height of bar: 116 cm Height of table: 74 cm Height below table: 72 cm Width below table: 80 cm Depth below table: 29 cm
Auditorium	1st floor	Accessible	No spaces reserved for PRMs. The whole floor is on the same level. Wheelchair users can position themselves in the aisles or in front of the front row. There is

			a permanent magnetic induction loop but it is not indicated as such. Places can be reserved for the hard of hearing or the visually impaired. There is a ramp to get up to the stage – at a height of 50 cm. It is 210 cm long, 100 cm wide with a sharp 23% incline.
Workshop	1st floor	Accessible	Clear turning circle inside: Ø 150 cm, the floor is uniform and non-slip as is the rest of the building Furniture Height of table: 73 cm Height below table: 69 cm Width below table: ≥ 80 cm Depth below table: 78 cm Moveable chairs with no armrests.
Library	1st floor	Accessible	After the main entrance, there is a security check with a clearance width of 91 cm Type of counter: two tiered. 72 cm and 111 cm The counter is equipped with a magnetic induction loop, identified with the corresponding logo. Sufficient space to manoeuvre wheelchairs: yes Reading room and reference books: Height of table: 77 cm Height below table: 65 cm Width below table: 100 cm Shelves are at a height of between 15 cm and 178 cm Computer room: Desktops computers: Height of table: 74 cm Height below table: 71 cm Width below table: 89 cm

Depth below table: 30 cm





ACCESSIBILITY - VISUALLY IMPAIRED

Permanent exhibition rooms

The museum's permanent exhibition rooms are located on the 1st floor. All exhibition rooms are accessible

floor. All exhibition rooms are acc	essible
Doors in a contrasting colour: no	Glass doors with frames in a
	contrasting colour: no
Changes in level: none	Type of floor: uniform and
	non-slip
Type of lighting: not uniform and	Free of projecting elements: no .
does not produce glare. Low	There are information screens
lighting to help conserve the	that protrude 30 cm from the
artefacts on display.	wall at a height of 50 cm
Models or plans in relief, with	Interactive elements accessible
information in Braille: no	for visually impaired visitors:
	yes, in the workshop area
Descriptive panels	· · · · · · · · · · · · · · · · · · ·
Backing material: matt	Lettering in a colour which
	contrasts with the background:
	yes
Easy to read font: yes	Size of the lettering: 1 cm
Easy to read font: yes	

Comments: All panels that contain information about the exhibitions have spotlights. There is an audiovisual presentation that is part of the exhibition that is narrated and has background music. There is no audio description provided.

Information and signs

Visitors are provided an information brochure that describes the different floors of the museum, the services available in each one and the corresponding exhibitions. It is available in different languages.

Signs the same size: **yes**, average height of **> 175 cm** and a font size of **2 cm**

Lettering in a colour which contrasts with the background: **yes** and **not in Braille**





THE COSTUME MUSEUM

07



External stairs to access the n	nuseum	
Edge of stairs marked with a	Side protection skirting board of	
non-slip strip in a contrasting	≥ 12 cm on both sides: yes	
colour: no	•	
Steps have a riser: yes	All steps are the same height:	
,	yes	
Steps have nosing: yes	•	
The space under the stairs is	Handrail on either side: yes	
blocked off: yes	• •	
Continuous handrails on	Handrail extends at top and	
half-landings: yes	bottom of stairs: yes	
Distinctively textured and contrastingly coloured strip at the top		
and bottom of the stairs: no		
Lifts		
Cab with audio signals: yes	Control buttons in contrasting	
, , , , , , , , , , , , , , , , , , ,	colours: no	
Keypad with numbers in relief:	Keypad with numbers in Braille:	
no	no	
Distinctively textured and contrastingly coloured strip at entrance		
to lift: no		
Emergency System		
Audible alarm system in place in case of emergency: yes		
	<u> </u>	





ACCESSIBILITY - HEARING IMPAIRED

Exhibition rooms and audiovisual rooms		
Brochure with the content of the	Brochure that outlines the	
exhibition: yes , there is a general	recommended route for the visit:	
brochure plus individual sheets	yes	
per gallery to explain the exhibition	v 0	
	The narration, dialogue and sounds	
	of the videos are subtitled: no	
Communal WCs	•	
Door lock with visual aid to indicate	Cubicle doors with a gap underneath	
either free or occupied: no	to see if there is someone inside:	
	no	
Lifts		
Visual signs indicating the floor and	Emergency button with a light to	
direction of movement, both inside	show that the emergency call has	
and outside the cab: yes	been received: no	
Emergency System		
Emergency alarm systems with visual alerts: no		







NATIONAL MUSEUM OF ANTHROPOLOGY

C/ Alfonso XII, 68 28014 Madrid

(**)** Teléfono: 91 539 59 95

Web: www.mnantropologia.mcu.es

Opening times: Tuesday to Saturday from 9:30 to 20:00 Sunday and public holidays from 10:00 to 15:00. Closed Monday.

Metro with lift: Atocha Renfe, Line 1
Metro without lift: Atocha

Bus: 6, 7, 10, 14, 19, 24, 26, 27, 32, 34, 37, 45, 85, 150 and C.

Accessible parking: RENFE Atocha parking.

GENERAL INFORMATION

- The museum provides visitors a global overview of the culture of different nations, highlighting the cultural similarities and differences that links them with a display that shows the variety of cultures that exist around the world.
- The building is a "Palacete" (stately town house) dating from the 19th Century with four floors, all of which are open to the public. Movement between the different floors is accessible via the lift with the exception of basement floor -1 (Conference Rooms) to which there is a single door that is accessed via the street.

CUSTOMER SERVICE

- Customer service staff do not know Spanish Sign Language (SSL).
- Assistance dogs are permitted.
- Magnetic induction loops are available so that the hearing impaired can take part in the different museum activities (guided tours, talks...). These are available from the ticket sales desk and in the conference rooms.
- People with Reduced Mobility (PRMs) are provided wheelchairs.
- Customer care staff have not been trained in dealing with the different needs of people with disabilities.
- There is no emergency evacuation plan in place that takes into account individuals with disabilities.

GUIDED TOURS

- Guided tours are available for groups of people with disabilities upon prior request.
- Requests to carry out specially adapted activities should be made via the following telephone number 91 539 59 95.

ACCESS

- The entranceway is level with the street with a slight **5.2%** incline and a clearance width of **1.50 m**.
- The main entrance to the museum has a number of **15 cm** steps. There is an alternative entrance for wheelchair users located at Calle Alfonso XII no. 68.

168



- The alternative entrance has a very slight **3 cm** step, with double doors, with an overall clearance width of **171 cm**.
- The door has a video intercom located at a height of **1.20 m**. The video intercom is operated using a single button.
- There is an accessible route that takes visitors straight to the reception and help desk.



ACCESSIBILITY - PHYSICALLY DISABLED

Ticket sales: on ground floor, no steps	Height of ticket counter: 91 cm	
Height of information desk: 91 cm	•	
Exhibition rooms		
Location and access: The museum's exhibition rooms are located on the ground floor and floors 1 and 2. All exhibition rooms can be accessed via the lift or the stairs.		
Access: outward opening double	Clearance width: 140 cm	
part-glass doors. These remain open at all times.	0 0 0 0	
Changes in level: none	Clearance width of route: minimum of 110 cm	
Type of floor: uniform and non-slip	Rest area with benches: yes , on all floors	
Height of models, display units or hori	zontal glass display cases: 79 cm	
Approach of displays for wheelchair	Height, depth and width of approach	
users: side	area: 60 cm, 150 cm and 120 cm	
Conference and audiovisual room	•	
Location: floor -1	Accessible via side entrance to	
Type of floor: uniform and non-slip	museum. Type of chairs: fixed	
Spaces reserved for PRMs: yes	Indicated by the ISA logo: no	
Width of reserved place: ≥ 1 m	Depth of reserved place: ≥ 1 m	
Lift	No. of lifts: 1	
Connects the ground floor and floors 1 and 2	Accessible	
Height of call buttons: 100 cm	Door width: 80 cm	
Width and depth of cab: 97 and 127 cm	Min. and max. height of lift buttons: 92 cm and 120 cm	
Adapted toilets	No. of adapted toilets: 1	
Location: next to side entrance to the museum		
Door: outward opening, must be accompanied by a members of the width museum staff.	Cubicle door: outward opening with a of 90 cm	
Clear turning circle inside (diameter):	Ø 141 cm	
Toilet	•	
Seat height: 48 cm	Height of flush mechanism: 107 cm	



ROUTE 01

	Fixed horizontal grab bar on the right hand side: 70 cm
front 67 cm	0
Folding grab bar on the left hand side: 56 – 71 cm	Distance between bars: 81.5 cm
Basin	•
basin: 65 cm and 60 cm	Tap: mixer tap easy to use
Height of the lower edge of the mirror: 95 cm	Max. and min height of bathroom fittings: 90 cm

Other amenities	Location	Access	Main characteristics
Auditorium	Floor -1	Accessible via side entrance to museum	Max. and min. height of lockers: 200 cm and 67 cm. Key-and-coin operating system requiring a twisting action of the wrist. Sufficient manoeuvring room for wheelchair users: yes. Spaces reserved for PRMs but are not indicated by the ISA. They are located on the back row and are accessible. There are portable magnetic induction loops available but is not marked as such. There is no specially adapted toilet for PRMs



ACCESSIBILITY - VISUALLY IMPAIRED

Exhibition rooms

Location and routes: The different exhibition rooms are accessible via the lift or the stairs, with the exception of the conference room located on basement floor -1, which is accesses straight from the street via a door located on the side of the building.

street via a door located on the side of the building.	
Doors in a contrasting colour:	Glass doors with frames in a
	contrasting colour: none
Changes in level: none	Type of floor: uniform and
	non-slip
Type of lighting: uniform and	Free of projecting elements: yes
scarce for the conservation	•
of the artefacts on display	0 0
Models or plans in relief, with	Interactive elements accessible
information in Braille: no	for visually impaired visitors: no







Descriptive panels		
Backing material: matt	Lettering in a colour which	
	contrasts with the background:	
	NO	
Easy to read font: no Comments: There are small infort	Size of the lettering: 0.3 cm	
facts on display	•	
Conference room – Audiovisua		
Location: floor -1	Route: accessible	
Type of floor: horizontal and non-slip	Type of chairs: fixed	
Video with: narrative, dialogues	Images and sounds with	
and music depending on the	audio-descriptions: no	
subject matter		
Information and signs	and have always the state of a south and the s	
Visitors are provided an information		
different floors of the museum, the and the corresponding exhibitions		
languages.	s. It is available in different	
Signs the same size: yes , averag	e height of 120 cm and a font	
size of 0.5 cm	e neight of 120 cm and a fort	
Lettering in a colour which con-	Text and symbols: not in relief	
trasts with the background: yes	and not in Braille	
Main stairs		
Edge of stairs marked with a	Side protection skirting board of	
non-slip strip in a contrasting	≥ 12 cm on both sides: yes	
colour: no	All atoms are the some baimbt.	
Steps have a riser: yes	All steps are the same height:	
Steps have nosing: yes	yes	
The space under the stairs is	Handrail on either side: no ,	
blocked off: yes	just on one side	
Continuous handrails on	Handrail extends at top and	
half-landings: yes	bottom of stairs: no	
Distinctively textured and contras	tingly coloured strip at the top	
and bottom of the stairs: no		
Lifts	Ocatas I haddan a in a catas ation	
Cab with audio signals: no	Control buttons in contrasting colours: yes	
Keypad with numbers in relief: yes	Keypad with numbers in Braille: yes	
Distinctively textured and contras to lift: no	tingly coloured strip at entrance	
Emergency System		
Audible alarm system in place in	case of emergency: no	



ROUTE 01


173



ACCESSIBILITY - HEARING IMPAIRED -

	Exhibition rooms and audiovisual ro	ooms
	Brochure with the content of the	Brochure that outlines the
	exhibition: yes	recommended route for the visit:
		no
	Audiovisual rooms with magnetic	The narration, dialogue and sounds
	induction loops: yes , but nothing to	of the videos are subtitled: depending
	indicate that.	on the talk or the exhibition
	Communal WCs	
	Door lock with visual aid to indicate	Cubicle doors with a gap underneath
	either free or occupied: no	to see if there is someone inside:
		no
	Lifts	
	Visual signs indicating the floor and	Emergency button with a light to
	direction of movement, both inside	show that the emergency call has
	and outside the cab: yes	been received: yes
Emergency System Emergency alarm systems with visual alerts: ves		





NATIONAL MUSEUM OF DECORATIVE ARTS

Calle Montalbán, 12 28014 Madrid

Telephone: 91 532 64 99/68 45

Web: http://mnartesdecorativas.mcu.es/ **Facebook:** http://www.facebook.com/pages/Museo-Nacional-de-Artes-Decorativas/307453706024?fref=ts

Twitter: @MNAD Madrid

Blog: http://mnartesdecorativas.blogspot.com

Opening times: Tuesday to Saturday from 9:30 to 15:00. Sunday and public holidays from 10:00 to 15:00. Afternoon openings: Please consult the web page. Closed: Mondays, 1 January, 1 May, 24, 25 and 31 December, and on two local bank holidays

Metro without lift: Banco de España and Retiro, Line 2

Bus: 1, 2, 5, 9, 14, 19, 20, 27, 37, 45, 51, 52, 74 and 146

Accessible parking: Underground parking at Calle Montalbán

GENERAL INFORMATION

- The National Museum of Decorative Arts is one of the first museum of this type to be created in Europe and is based on the South Kensington Museum (nowadays the Victoria and Albert Museum) in London and the Musée des Arts Dècoratifs (Museum of Decorative Arts) in Paris.
- It was founded in 1871 with its original name, the Industrial Museum. In 1912 it was renamed the National Museum of Industrial Arts, and in 1931, it was given its present name, the National Museum of Decorative Arts.
- The collection consists of some 70,000 museum artefacts and documents including objects from a variety of sources, mostly Spanish, European and Oriental. The collections all types of decorative and industrial art, textiles, precious metals, furnishings, ceramic and porcelain, glass and crystal, metalwork...
- The museum building has five floors that are interconnect with stairwells. There is a lift (to use it staff must be advised beforehand), the door has a width of **70 cm** and the cabin is narrow, measuring **1.11 m** wide and **75 cm** deep. The museum is access via 8 steps and there is no alternative accessible entrance.

CUSTOMER SERVICE

- Customer service staff have received in depth training in dealing with the different needs of people with disabilities.
- Customer service staff do not know Spanish Sign Language (SSL).
- Assistance dogs are permitted.
- Magnetic induction loops are available from the ticket counters so that the hearing impaired can take part in the different museum activities (guided tours, talks, workshops, storytelling...).



■ People with Reduced Mobility (PRMs) are provided wheelchairs

■ There is an emergency evacuation plan in place that takes into account individuals with disabilities but there is no special action protocol.

GUIDED TOURS

- There are often guided tours for groups of people who are mentally disabled.
- To sign up for these activities, visitors must first sign up for them by calling the following number 91532 64 99 Ext: 303.

ACCESS

- The entranceway is level with the street with a clearance width of **1.20 m**.
- The main door to the museum comprises a double inward opening door, each with a clearance width of **1.05 cm**. These stay open throughout public opening hours. The door has a **7 cm** step.
- This is followed by a set of eight 12 cm steps, with no alternative access available. The stairwell has no handrail with a clearance width of 3.4 m.
- After the door and just before the stairs there are two doormats one of them securely affixed to the floor.
- After the stairs, to get to the museum visitors reception, visitors must go through two sets of double automatic sliding glass doors with a width of 1.50 m. They are not marked with double horizontal stripes in contrasting colours.
- There is an accessible route that takes visitors straight to the reception and help desk from the glass doors.
- The customer service desk has a magnetic induction loop, which is sign-posted with the corresponding logo.



ACCESSIBILITY - PHYSICALLY DISABLED

Ticket sales and information desk: on the ground floor, no steps. Height of the information desk: **111 cm**

Exhibition rooms

Location and access: The museum's exhibition rooms are located on the ground floor and floors 1, 2, 3 and 4. All exhibition rooms can be accessed via the stairs. There is a lift that is available to people with reduced mobility (PRMs) but exhibition staff must be notified beforehand. The lift is too narrow for wheelchair users. Temporary exhibitions are housed on the ground floor and part of the 1st floor, while the rest of the floors are home to the permanent collection.

Access: no doors, just the doorways	Doorway clearance width: ≥ 124 cm
Changes in level: none	Clearance width of route: minimum of
	≥ 120 cm
Type of floor: uniform and non-slip	Rest area with benches: no
Height of models, display units or	Height of computers and interactive
horizontal glass display cases: 62 cm	screens: none
and 137 cm	0 0 -

01



	ğ			\
1	Œ	ĸ	۱	
	Į	٤	7	Ι

Approach of displays for wheelchair users: side	Height, depth and width of approach area: displays do not facilitate frontal approach
Lift – restricted use	No. of lifts: 1
Connects all floors	Accessible up to the door from the reception area
Height of call buttons: 80 cm	Door width: 70 cm
Width and depth of cab: 111 and 75 cm	Min. and max. height of lift buttons: 111 cm and 145 cm
Comments: there is a 3 cm lip betwee	n the lift floor and the landing.
Adapted toilets	No. of adapted toilets: 1
Location: next to the lift and the rest of the toilets	On the 3rd floor, not accessible
	Cubiala daaw inward ananing with a
Door: inward opening with a width of 78 cm	Cubicle door: inward opening with a width of 78 cm
Clear turning circle inside (diameter):	Ø 150 cm
Toilet	0
Seat height: 48 cm	Height of flush mechanism: 113 cm
Width of approach: left hand side	Folding grab bar on the right hand
80 cm, front 160 cm	side: 64 cm – 80 cm
Grab bar on the left hand side: none	0 0
Basin	• •
Height and clearance beneath the basin: 74 cm (adjustable height) and	Tap: mixer tap easy to use
60 cm	0
Height of the lower edge of the mirror: 120 cm	Max. and min height of bathroom fittings: 91 cm and 113 cm

Other amenities	Location	Access	Main characteristics
Cloakroom	Ground floor next to the customer help desk	Accessible	Max. and min. height of lockers: 200 cm and 67 cm. Key-and-coin operating system requiring a twisting action of the wrist. Sufficient manoeuvring room for wheelchair users: yes.
Multi-	Ground floor,	Not	The customer help area can also
purpose	same area	accessible	be used as a venue for events
rooms	as customer	from	(concerts, talks, etc.)
	help desk	museum	•
		entrance	



ROUTE 01



ACCESSIBILITY - VISUALLY IMPAIRED -

Exhibition rooms

The museum exhibition rooms are located on floors 1, 2, 3 and 4. All exhibition rooms can be accessed via the stairs (the main stairway (escalera monumental) goes to the 1st floor, the other stairway serves all four floors) There is a lift that is available to people with reduced mobility (PRMs) but exhibition staff must be notified beforehand. The lift is too narrow for wheelchair users. Temporary exhibitions are housed on the ground floor and part of the 1st floor, while the rest of the floors are home to the permanent collection.

Doors in a contrasting colour: no	
doors, just the doorways	contrasting colour: none
Changes in level: none	Type of floor: uniform and
	non-slip
Type of lighting: not uniform and	Free of projecting elements: yes
does not produce glare	•
	Interactive elements accessible
information in Braille: none	for visually impaired visitors:
	none
Descriptive panels	0 0 0
Backing material: matt	Lettering in a colour which
•	contrasts with the background:
	yes
Easy to read font: ves	Size of the lettering: 1 cm

Information and signs

Visitors are provided an information brochure that describes the different floors of the museum, the services available in each one and the corresponding exhibitions. It is available in different languages.

Signs the same size: **yes**, average height of between **50 cm** and **250 cm** and a font size of **1 cm**

200 om and a fort size of 1 om	
Lettering in a colour which con- Text	
trasts with the background: yes and	
"Escalera monumental" only conne	cts the ground floor with
the 1st floor	

the 1st floor	
Edge of stairs marked with a	Side protection skirting board of
non-slip strip in a contrasting	12 cm on both sides: no,
colour: no	only on one side
Steps have a riser: yes	All steps are the same height:
	yes
Steps have nosing: yes	•
The space under the stairs is	Handrail on either side: yes,
blocked off: no	on the first part, only on one

side for the rest





Continuous handrails on half-landings: yes	Handrail extends at top and bottom of stairs: no		
Distinctively textured and contrast and bottom of the stairs: no	stingly coloured strip at the top		
Main stairs			
Edge of stairs marked with a non-slip strip in a contrasting colour: no	Side protection skirting board of 12 cm on both sides: no , only on one side		
Steps have a riser: yes	All steps are the same height: yes		
Steps have nosing: yes	•		
The space under the stairs is blocked off: no	Handrail on either side: yes , on the first part, only on one side for the rest		
Continuous handrails on half-landings: no	Handrail extends at top and bottom of stairs: no		
Distinctively textured and contrastingly coloured strip at the top and bottom of the stairs: no			
Lifts			
Cab with audio signals: no	Control buttons in contrasting colours: yes		
Keypad with numbers in relief: Keypad with numbers in Braille: yes no			
Distinctively textured and contrastingly coloured strip at entrance to lift: no			
Emergency System			
Audible alarm system in place in case of emergency: yes			



ACCESSIBILITY - HEARING IMPAIRED

Exhibition rooms and audiovisual rooms				
Brochure with the content of the exhibition: yes	Brochure that outlines the recommended route for the visit: yes			
Communal WCs				
Door lock with visual aid to indicate either free or occupied: no	Cubicle doors with a gap underneath to see if there is someone inside: yes			
Lifts	•			
Visual signs indicating the floor and direction of movement, both inside and outside the cab: no, only inside	Emergency button with a light to show that the emergency call has been received: no			
Emergency System				
Emergency alarm systems with visual alerts: no. (The emergency evacuation plan states that it is the staff who are in charge of warning visitors of an emergency)				





NATIONAL MUSEUM OF SCIENCE AND TECHNOLOGY



NATIONAL MUSEUM OF SCIENCE AND TECHNOLOGY

Paseo de las Delicias, 61 28045 Madrid

Telephone: 91 603 74 00

Web: www.muncyt.es

Opening times: Tuesday to Saturday, from 10:00 to 14:00 and from 16:00 to 18:00. In July and August, from 9:00 to 15:00. Sunday and public holidays, from 10:00 to 14:30. Closed Monday

Metro with lift: Delicias

Bus: 8, 19, 45, 47, 59, 85 and 86

The National Museum of Science and Technology was created by Royal Decree in 1980, whereupon its team began to bring together a collection of instruments and apparatus from different educational and research establishments. The museum is located in the former Delicias railway station, a wonderful example of the wrought iron architecture of Emili Chachéviliére, who was apprenticed to the renowned engineer, Alexander Gustave Eiffel. The collection contains instruments from the sixteenth through to the eighteenth century, donated by bodies such as the San Isidro Institute (inheritors of the collections of the Royal Academy of Mathematics of Felipe II, the Royal Studies of San Isidro and the Cardinal Cisneros Institute).

The more recent collections came to the museum from other educational institutions such as the Faculty of Physical Sciences of the Madrid Complutense University and National Geographic Institute. These collections document the evolution of technology, industry and engineering.

CUSTOMER SERVICE

- A wheelchairs is available for use by visitors.
- Guide dogs and assistance dogs are permitted.
- None of the customer service staff have knowledge of Spanish Sign Language (SSL).

GUIDED TOURS

■ Guided tours for groups are available upon prior request.

178 <u>MADRID FOR ALL</u> <u>ACCESSIBLE TOURISM GUIDE</u> 179



ACCESS

- The main entrance to the museum has a door, **1.37 m** wide, which remains open during public opening hours, followed by a second, automatic sliding glass door with a width of **1.20 m**.
- The exhibition rooms are on the ground and first floors. The first floor is reached by an escalator.
- Wheelchair users can access the exhibitions on the first floor by using a lift reserved for people with reduced mobility (PRM), which is operated by a key. A member of the customer service staff accompanies visitors using the lift.



the basin: 85 cm and 59 cm

ACCESSIBILITY - PHYSICALLY DISABLED

Customer service desk: next to the entranceway, at a height of 100 cm				
Floor access: Accessing the exhibition rooms on the first floor requires the use				
of the lift	i i			
Museum Lift	No. of lifts: 1, connects all four floors			
	of the building			
Route: accessible	Height of call buttons: 110 cm			
Door width: 80 cm	Width and depth of cab:			
	87 and 120 cm			
Height of lift buttons: 112 cm	There is no handrail			
	for wheelchair users on the ground floor			
and it is indicated by the International	Symbol of Access (ISA) logo.			
Door: opens outwards with a width of	Clear turning circle inside (diameter):			
80 cm	Ø 150 cm			
Toilet:	•			
Seat height: 40 cm	Height of flush mechanism: 84 cm			
Width of approach: right hand side	Folding grab bar on the right hand			
140 cm, left hand side 22 cm, front	side: 60 cm and 80 cm			
≥ 150 cm	•			
Fixed grab bar on the left hand side:	Distance between bars: 68 cm			
80 cm	0 0			
Basin:	0			
Height and clearance beneath	Tap: mixer tap			





NATIONAL MUSEUM OF SCIENCE AND TECHNOLOGY

Height of the lower edge of the mirror: Height of bathroom fittings: **90 cm**



Workshops: located on the ground floor, accessible

The museum has two adjoining rooms which are uses for ruinning workshops, and are also used for screen documentaries and temporary exhibitions.

Other amenities	Location	 Main characteristics
Cloakroom	Ground floor	They use a key and are located at different heights



ACCESSIBILITY - VISUALLY IMPAIRED

Information and Signs The museum has no publicly available printed material showing a plan of the exhibits, nor information relating to them. Signs the same size: yes, average height of 59 cm and 205 cm and a font size of ≥ 1.5 cm Lettering in a colour which contrasts with the background: yes Lifts Cab with audio signals: no Keypad with numbers in relief: yes Lift buttons in contrasting colour: yes Keypad with numbers in relief: yes





ACCESSIBILITY - HEARING IMPAIRED

Workshops

It is not equipped with a magnetic induction loop

Lifts

Visual signs indicating the floor and direction of movement, both inside and outside the cab: **yes**

Emergency button with a light to show that the emergency call has

been received: no







NAVAL MUSEUM

Paseo del Prado, 5 28014 Madrid

Telephone: 91 523 87 89

Web: www.armada.mde.es/museonaval

Opening times: Tuesday to Sunday, from 10:00 to 18:00. Closed Monday and throughout the month of August. Free entry.

Metro without lift: Banco de España

Bus: 1 ,2, 14 , 27, 37, 51, 146, 150, 202 and 522

Accessible parking: Underground paid parking Plaza de las Cortes and Calle Montalbán

The Naval Museum has two routes through its exhibition halls. The first is a chronological journey through the history of the Spanish Navy from the days of the Catholic Kings to the present day. The second is a series of displays which show the relationship of man to the sea, naval construction, scientific and technological advances in navigation and living conditions on board naval vessels.

CUSTOMER SERVICE

- A wheelchair is available for use by visitors.
- Guide dogs and assistance dogs are permitted.
- None of the customer service staff have knowledge of Spanish Sign Language (SSL).

GUIDED TOURS

- Free guided tours take place on Saturday and Sunday mornings at 11:30.
- Guided tours for the mentally disabled can be arranged if at least 8 days notice is given via email: museonaval@fn.mde.es.

ACCESS

- The main entrance has a step down. The double access doors open outwards, and have an opening of **90 cm** on each side. One side is always open during public opening hours.
- Once inside, visitors must pass through a control point and scanner with a width of 74 cm.
- There is a panoramic lift to the museum, which is located on the first floor. The lift is marked with the International Symbol of Access (ISA). The museum can also be reached via the stairs, the first set of which has 4 steps, and stops in front of a glass double door which swings open in both directions. It is not marked with horizontal strips or a logo in a contrasting colour.
- The stairs continue after the door, with 4 sets of between 5 and 10 steps. The staircase has a handrail on one side.
- To reach the exhibition halls from the reception area on the first floor, there is a glass double door which opens in both directions. Each door is **90 cm** wide. This door is marked with the shape of a boat in red.

182





ACCESSIBILITY - PHYSICALLY DISABLED

Visitor services desk: in the museum's lobby, at a height of **110 cm**Floor access: The museum has 2 floors, which are connected by a panoramic lift. A ramp leads downwards from the entrance to the exhibition halls. The ramp is 180 cm wide, 86 cm long and has an incline of 17.6%. The ramp's floor surface is a carpet completely anchored to the floor. There is no handrail.

Lift

Route: accessible up to the door	Height of call buttons: 120 cm
Door width: 90 cm	Width and depth of cab:
	90 and 210 cm
Height of lift buttons: 90-120 cm	Height of handrail: 90 cm

	Location	Access	Main
amenities	•		characteristics
Shop	First floor	Accessible	Height of the counter: 110 cm
Toilets	First floor	Accessible	There are no adapted toilets for
	•	•	wheelchair users



ACCESSIBILITY - VISUALLY IMPAIRED

Information and Signs

A brochure is available (in Spanish and English) which includes details of the contents of the exhibition halls and a suggested route around them.

Signs the same size: **yes**, average height of ≥ **175 cm** and a font size of ≥ **1.5 cm**

	Text and symbols: not in relief
trasts with the background: yes	and not in Braille
Lifts	•
Cab with audio signals: yes	Lift buttons in contrasting
	colour: no
Keypad with numbers in relief:	Keypad with numbers in Braille:
ves	ves




ACCESSIBILITY - HEARING IMPAIRED

_		
	itta	
_	шж	
_		

Visual signs indicating the floor and	Emergency button with a light to
direction of movement, both	show that the emergency call has
inside and outside the cab: yes	been received: no







REINA SOFÍA MUSEUM

- Calle de Santa Isabel, 52 28012 Madrid
- **Telephone:** 91 774 10 00
- Web: www.museoreinasofia.es
- Opening times: Monday to Saturday, from 10:00 to 21:00. Sunday 10:00 to 19:00. Closed Tuesday.
- Metro with lift: Atocha Renfe and Lavapiés
 Metro without lift: Atocha
- **Bus:** : 6, 8, 10, 14, 19, 24, 26, 27, 32, 34, 36, 37, 41, 45, 47, 54, 57, 59, 60, 78, 85, 86, 102, 116, 118, 119, 141, 148, 247, E3 and Circular
- Accessible parking: Underground parking in Plaza de Sánchez Bustillo

This is without doubt the most important Spanish museum of art from the end of the nineteenth century to the present day. It mainly exhibits works by Spanish artists; specifically those of Dalí, Miró, Juan Gris, Julio González, Tapies and Chillida. The star exhibit is Pablo Picasso's Guernica (1937). The museum is in a beautiful building, originally the Hospital General de San Carlos, designed in the reign of Carlos III by Sabatini and restored in the 1980s. The work to increase the capacity of its interior spaces, overseen by Jean Nouvel, was finished in 2005. These are now used to house exhibitions, auditoriums and a library.

CUSTOMER SERVICE

- Entry is free for the disabled and for their essential companions.
- Spanish Sign Language interpreters are also available by prior arrangement made at least two weeks before the visit.
- Wheelchairs are available for use by visitors.
- Guide dogs and assistance dogs are permitted.
- None of the customer service staff have knowledge of Spanish Sign Language (SSL).
- Individual magnetic induction loops are available for those people with hearing aids, so that they can take part in the many activities staged by the museum.
- There is an informative brochure that details the museum's general conditions of accessibility, along with the activities and services available to the disabled. It is also available in Braille, and can be downloaded from the web site.

GUIDED TOURS

Audio guides are available in Spanish, English, French, German and Italian, and are compatible with the individual magnetic induction loops which can be borrowed free of charge.

184 <u>MADRID FOR ALL</u> <u>ACCESSIBLE TOURISM GUIDE</u> 185



- There are 6 sign-guides (video signing with subtitles) available for use by the hearing impaired
- For the visually impaired, a tactile tour is available and this includes a selection of sculptures from the permanent collection, as well as a guided tour, which is supported with diagrams in relief on microcapsule paper.
- Activities are also available for the mentally disabled. A simplified reading text about the contents of the tour can be downloaded from the web site.
- A free guided tour with a Spanish Sign Language interpreter takes place on the first Saturday of each month at 11:00. Magnetic induction loops are provided, and reservations are not necessary. The meeting point for this tour is in the entrance of the Sabatini Building.
- Every month there are guided tours given by Spanish Sign Language interpreters and individual magnetic induction loops are available for a variety of areas within the museum's collection. Tours are provided free of charge, reservations are not required and the departure point is on the 1st floor where the two buildings join.
- Activities for the disabled are free, and should be requested by telephone, fax or email. Telephone: 91 774 10 00 ext. 2033. Fax: 91 774 11 03. Email: accesibilidad@museoreinasofia.es

ACCESS

- The museum has 2 entrances, one in the main façade of the Sabatini Building and the other in the Nouvel Building.
- Wheelchair access is via Calle Santa Isabel or the Plaza de Sánchez Bustillo.
- The entrance to the Nouvel Building (Plaza Emperador Carlos V, next to Ronda de Atocha) is level and is accessible to wheelchair users by means of ramps.



ACCESSIBILITY - PHYSICALLY DISABLED

Ticket sales in the Sabatini Building, not adapted, height of 110 cm

Information points: height of counter, 80 cm

Ticket sales in the Nouvel Building, adapted, height of 80 cm

Floor access: 3 banks of panoramic lifts lead to the museum's exhibition halls. Two banks of lifts, with 3 lifts to each, are on the main facade of the Sabatini Building. The other 2 lifts are next to the entrance to the Nouvel Building. Ramps are in place in the exhibition halls to deal with changes in floor levels. The museum's 2 buildings are linked by 2 ramps, both of which are 257 cm wide, 345 cm long and with a suitable incline of 8.5%. The ramps have handrails on both sides. The auditorium, library and bookshop in the Nouvel Building have their own lifts.



ROUTE 01

Lifts - Sabatini Building	No. of lifts: 6, connects floors	
	1, 2, 3 and 4	
Route: accessible up to the door	Height of call buttons: 135 cm	
Door width: 110 cm	Width and depth of cab:	
	140 and 220 cm	
Height of lift buttons: 120-150 cm	Height of handrail: 100 cm	
Lifts - Nouvel Building	No. of lifts: 2, connects floors 0, 1, 2	
	and terrace	
Route: accessible up to the door	Height of call buttons: 105 cm	
Door width: 80 cm	Width and depth of cab:	
	115 and 165 cm	
	Height of handrail: 90 cm	
Toilets: there are 3 toilet cubicles for wheelchair users in the museum. The		
first is next to the main gallery on the first floor, the second is on the fourth		
floor next to Room 406 and the third is in the Nouvel Building, on the mezza-		
nine between the ground and first floor	s. All 3 toilets are indicated by the Inter-	

national Symbol of Access (ISA) logo. Door: opens outwards with a width of Clear turning circle inside (diameter): Ø 150 cm 92 cm Toilet: Seat height: 44 cm Height of flush mechanism: 95 cm Width of approach: right hand side Folding grab bar on the right hand 120 cm, left hand side 30 cm, front side: 70 cm 145 cm Fixed grab bar on the left hand side: Distance between bars: 75 cm 70 cm Basin: Height and clearance beneath Tap: mixer tap the basin: 66 cm and 50 cm

Auditorium: the museum has 3 conference venues; auditoria 200 and 400 in the Nouvel Building, and the Sabatini auditorium in the Sabatini Building. Seats can be reserved in advance for persons with physical, visual or auditory disabilities who wish to attend events organized by the museum.

Height of the lower edge of the mirror: Height of bathroom fittings: 90 cm

Auditorium 200

There are spaces reserved for wheelchair users in the last row of seats. Access is by way of an lift, the use of which is restricted.

Wheelchair users can reach the stage by an alternative accessible route.

The auditorium has 1 toilet cubicle adapted for wheelchair users.

Auditorium 400

2 spaces are reserved for wheelchair users in the middle of the auditorium. The access route from the lobby is level.

Wheelchair users can reach the stage by an alternative accessible route.

The auditorium has 2 toilet cubicles; 1 for ladies, 1 for gentlemen, which have been adapted for wheelchair users.



186 <u>MADRID FOR ALL</u> <u>ACCESSIBLE TOURISM GUIDE</u> 187







Auditorium Sabatini

Access is by way of ramps with suitable inclines. Wheelchair users are placed in the side aisles or in front of the first row of seats.

Wheelchair users cannot reach the stage without assistance.

Other amenities	Location	Access	Main characteristics
Cloakroom 1	Next to the entrance of the Sabatini Building	Accessible via ramp	Accessible counter and lockers for wheelchair users
Cloakroom 2	Next to the entrance of the Nouvel Building	Not accessible, steps	For bulky objects, please use these lockers
Cloakroom 3	Nouvel Building	Accessible	Clearly marked with the ISA (International Symbol of Access) logo
Restaurant / Café	Ground floor	Accessible	In the new extension. Height of bar: 1.13 m There are two adapted cubicles within the men's and women's toilets.
La Central Shop	Next to the entrance of the Sabatini Building	Accessible via ramp	To access via the ramp, please contact staff
La Central Bookshop	Ground floor and first floor of the Nouvel Building		To use the lifts, please contact staff







ACCESSIBILITY - VISUALLY IMPAIRED

Information and Signs

A brochure (in Spanish and English) is available, detailing the contents of the permanent collection located on the second and fourth floors of the Sabatini Building and the services provided in the museum.

Also available is a large print brochure which provides plans of the museum and information regarding the artists whose work in on display. These brochures can be obtained from the museum's information desks or downloaded from its web site.

Signs the same size: **yes**, average height of ≤ **175 cm** and a font

size of ≥ 1.5 cm	
Lettering in a colour which con-	
trasts with the background: yes	and not in Braille
Lifts	0
Cab with audio signals: no	Lift buttons in contrasting
	colour: no
Keypad with numbers in relief:	Keypad with numbers in Braille:
yes	yes



ACCESSIBILITY - HEARING IMPAIRED

Auditorium

Individual magnetic induction loops are provided to take part in seminars

Visual signs indicating the floor and : Emergency button with a light to direction of movement, both show that the emergency call has inside and outside the cab: yes been received: no

Ticket counters and information desk in the Nouvel entryway

There are permanent magnetic induction loops for the "T" position. Indicated with the corresponding icon.





SOROLLA MUSEUM

Calle General Martínez Campos, 37 28010 Madrid

Telephone: 91 310 15 84

Web: www.museosorolla.mcu.es

Opening times: Tuesday to Sunday from 09:00 to 2:00. Closed Monday.

Metro with lift: Iglesia, Line 1. Gregorio Marañón, Lines 7 and 10

Metro without lift: Rubén Darío, Line 5

Bus: 5, 7, 14, 16, 27, 40, 45, 61, 147 and 150.

GENERAL INFORMATION

- The Sorolla Museum was founded at the request of Sorolla's widow, Clotilde García del Castillo, who in her will 1925, bequeathed all her belongings to the State to found a museum in memory of her husband. The museum, opened in 1932, is located in the building that was once both the painter's home and workshop and that was designed by architect Enrique María Repullés.
- The museum has three floors, on basement floor -1 is the ticket office, the toilets and the Andalusian courtyard, on the ground floor (main floor) is the artist's workshop and most of the collection while the first is used to house the temporary exhibitions. Movement between the floors is not accessible due to the stares and the lack of an alternative accessible route.

CUSTOMER SERVICE

- Customer service staff do not know Spanish Sign Language (SSL).
- Assistance dogs are permitted.
- Magnetic induction loops are available from the ticket office, as are sign language guides and audio-guides so that all visitors can take part in the different museum activities (guided tours, talks...).
- There is no emergency evacuation plan in place that takes into account individuals with disabilities.

ACCESS

- The entranceway to the museum is not level with the street. It has a clearance width of **3.50 m.**
- The main entrance to the museum has two **18 cm** high steps, with no alternative ramp.
- The building is accessed by crossing the garden that stands before the main building.
- The route that takes visitors from the garden to the ticket office and customer help desk is along a cobblestone path where visitors have to navigate four changes in level with between 2 and 3 steps, each step measuring 19 cm high.



- The entrance to the main building that housed the ticket counter and the Andalusian courtyard comprises two sets of double doors. The first set is a pair of double glass doors that open in both directions and are marked with horizontal stripes in contrasting colour; the second set are made of wood and are always open.
- Before the first doors are two steps and after the second door, there are another two, both going down.
- To start on the tour of the exhibition, visitors have to take the stairs and there is no alternative accessible route for wheelchair users.



ACCESSIBILITY - PHYSICALLY DISABLED -

Ticket sales and information desk: on basement level -1, with changes in				
floor level. Height of the information desk: 80 cm and 110 cm				
Exhibition rooms	Exhibition rooms			
Location and access: The museum's	exhibition rooms are located on floors			
-1, 0 and 1. All exhibition rooms can be	e accessed via stairs			
Access: archway	Clearance width: 112 cm			
Changes in level: none	Clearance width of route: minimum of			
	: 120 cm			
Type of floor: uniform and non-slip	Rest area with benches: no			
Height of models, display units or	: Height of computers and interactive			
horizontal glass display cases: 88 cm	screens: none			
Approach of displays for wheelchair	Height, depth and width of approach			
users: front	area: 70 cm, > 70 cm and 144 cm			
Comments: Most of the works of art a	re paintings (hanging on the walls)			
Non-adapted toilets	No. of adapted toilets: 0			
Location: next to reception	On floor -1, not accessible			
Entrance: clearance width of 118 cm	Cubicle door: inward opening with a			
	width of 78 cm			
Clear turning circle inside (diameter): Ø 109 cm				
Toilet	•			
Seat height: 37 cm	Height of flush mechanism: 68 cm			
Width of approach: right hand side	No grab bars			
35 cm, left hand side 77 cm and	•			
front 230 cm				
Basin	•			
Height and clearance beneath the	Tap: mixer tap easy to use			
basin: 80 cm and 20 cm	0			
Height of the lower edge of the mirror				
100 cm	fittings: 100 cm			





ACCESSIBILITY - VISUALLY IMPAIRED

Exhibition rooms		
Location and routes: The different exhibition rooms are accessib		
via stairs		
Doors in a contrasting colour:	Glass doors with frames in a	
none	contrasting colour: none	
Changes in level: no	Type of floor: uniform and	
	non-slip	
Type of lighting: uniform and	Free of projecting elements: yes	
does not produce glare	•	
Models or plans in relief, with	Interactive elements accessible	
information in Braille: no	for visually impaired visitors: no	
Descriptive panels	•	
Backing material: matt	Lettering in a colour which con-	
_	trasts with the background: yes	
Easy to read font: no	Size of the lettering: 0.1 cm	

Comments: Just small tests next to the pictures although an information brochure handed to visitors at reception

Information and signs
Visitors are provided an information brochure that describes the different floors of the museum, the services available in each one and the corresponding exhibitions. It is available in different languages.

Signs the same size: **yes**, average height of **97 cm** and a font size of **3 cm**

	OI O CIII	
	Lettering in a colour which	Text and symbols: not in relief
	contrasts with the background:	and not in Braille
	yes	0 0 0
	Main stairs	•
	Edge of stairs marked with a	Side protection skirting board of
	non-slip strip in a contrasting	≥ 12 cm on both sides: yes
ı	colour: no	•
	Steps have a riser: yes/no	All steps are the same height:
ı	· ·	yes
	Steps have nosing: no	0
ĺ	The space under the stairs is	Handrail on either side: no ,
	blocked off: yes	just on one side
ĺ		Handrail extends at top and
	half-landings: no	bottom of stairs: no
ĺ	Distinctively textured and contrastingly coloured strip at the top	
	and bottom of the stairs: no	





ACCESSIBILITY - HEARING IMPAIRED

Exhibition rooms	
Brochure with the content of the	Brochure that outlines the
exhibition: yes	recommended route for the visit: yes
Communal WCs	
Door lock with visual aid to indicate	Cubicle doors with a gap underneath
	to see if there is someone inside: yes
Emergency System	
Emergency alarm systems with visual alerts: no	







THYSSEN-BORNEMISZA MUSEUM

Palacio de Villahermosa Paseo del Prado. 8 28014 Madrid

Telephone: 902 760 511

Web: www.museothyssen.org

Opening times: Tuesday to Sunday from 10:00 to 19:00. Closed Monday. Ticket counters close at 18:30.

Metro with lift: Atocha Renfe and Sol

Metro without lift: Atocha and Banco de España

Bus: 10, 14, 27, 34, 37 and 45

Accessible parking: Underground parking in Plaza de

las Cortes and Plaza de Cibeles

This museum, housed in an eighteenth century palace, holds the world's most important private art collection. Around 1,000 works by artists covering 700 years of the history of universal painting, from the thirteenth century to the avant-garde artists of the twentieth century.

CUSTOMER SERVICE

- Wheelchairs are available for use by visitors.
- Guide dogs and assistance dogs are permitted.
- One of the customer service staff has knowledge of Spanish Sign Language (SSL).

GUIDED TOURS

- Audio guides are available in Spanish, English, French, German and Italian.
- Sign-guides (video signing with subtitles) are available for use by the hearing impaired
- A micro receptor device is used for guided tours so visitors can hear the guide's voice though headphones.



ROUTE

- A tour program exists for visitors with special needs which tours the museum's various galleries and facilitates access to painting through materials and activities designed and specially adapted for people with disabilities.
- Tours for the hearing impaired includes a sign language interpreter.
- For more information, telephone **91 360 03 34**, Tuesday to Friday, between 10:00 and 14:00. There is also an educational program for adults, young people and children which can also be adapted for groups with special needs by prior arrangement. For more information, visit www.educathyssen.org.

ACCESS

- Level entranceways are available via any of the three doors. The outward-opening doors are made of glass and are 1.40 m wide. They are not indicated with a contrasting colour.
- Following each entrance door, there is a second automatic sliding glass door, with a width of 1.40 m and is marked with the museum's logo in a contrasting colour.



ACCESSIBILITY - PHYSICALLY DISABLED

Ticket sales in the foyer of the Information points: height of counter, museum, at a height of 100 cm 100 cm

Floor access: The building has 4 floors connected by 4 lifts. Three lifts operate between the first and second floors, where the permanent collections are held, while the fourth connects the museum's lobby with the lower ground floor, where the educational workshop, event halls, the auditorium, toilets and baby feeding facilities are to be found. The restaurant / cafe can either be reached by way of some stairs outside the building or by an interior ramp 220 cm wide, 10.5 m long and with an incline of 10.0%. The ramp has handrails on both sides.

200	
Lifts –	No. of lifts: 2, connects floors 0,
in the Villahermosa Palace	1 and 2
Route: accessible up to the door	Height of call buttons: 109 cm
Door width: 130 cm	Width and depth of cab:
	155 and 280 cm
Height of lift buttons: 120-115 cm	There is no handrail
Lifts – in the new extension	No. of lifts: 1, connects floors 1 and 2
Route: accessible up to the door	Height of call buttons: 132 cm





Door width: 90 cm	Width and depth of cab:	
Height of lift buttons: 115-110 cm	There is no handrail	
Panoramic lift	No. of lifts: 1, connects floors 0 and -1	
Route: accessible up to the door	Height of call buttons: 100 cm	
Door width: 100 cm	Width and depth of cab:	
11 11 6161 11 400 445	110 and 150 cm	
	Height of handrail: 91 cm	
	icles for wheelchair users, all of which	
	abol of Access (ISA). Two of these are	
	wer ground floor. These cubicles do not	
have their own hand washing facilities	s, but wheelchair users can reach the	
hand basins in the main public toilets.	The third cubicle is in the ladies' toilets,	
on the first floor of the museum's extension next to the rest area.		
Door: opens outwards with a width of	Clear turning circle inside (diameter):	
80 cm	Ø 150 cm Č	
Toilet:	0	
Seat height: 43 cm	Height of flush mechanism: 102 cm	
Width of approach: right hand side	Folding grab bar on the right hand	
90 cm, front ≥ 120 cm	side: 60 cm and 76 cm	
Fixed grab bar on the left hand side:	Distance between bars: 76 cm	
76 cm	2.0.0	
Basin:	0	
Height and clearance beneath	Tap: mixer tap	
the basin: 81 cm (variable) and	iap. iiikoi tap	
30 cm		
Height of the lower edge of the mirror:	Height of hathroom fittings:	
99 cm	Towel dispenser: 135 cm	
33 CIII		
	Nappy changing table: 120 cm	
Auditorium on bosoment floor 4	Waste paper basket: 85 cm	
Auditorium: on basement floor -1, acc		
There are spaces reserved for wheelchair users in the last row of seats.		
There is no access the stage with a wheelchair.		



ROUTE 01

Other amenities	Location	Access	Main characteristics	(
Cloakroom	Ground floor	Accessible	Height of counter: 85 cm	
Shop	Ground floor	Accessible	•	
Restaurant / Cafe		via a ramp	Height of bar: 1.10 m There are no adapted cubicles for wheelchair users	
Multipurpose room	Basement -1	via lift	There are 3 rooms, accessible for wheelchair users with capacity to 280 people	
Breastfee- ding room	Basement -1	Accessible via lift	0 0 0 0	



196 <u>MADRID FOR ALL</u> <u>ACCESSIBLE TOURISM GUIDE</u> 197





ACCESSIBILITY - VISUALLY IMPAIRED

Information and Signs

The museum has 2 information brochures available to visitors, both of which are printed in various languages. The first gives information about the Thyssen-Bornemisza Collection, and the second about the Carmen Thyssen-Bornemisza collection. The brochures show the floor plans of the museum, the facilities available on each floor and details of the works on display. Braille versions of both brochures are also available.

Signs the same size: **yes**, average height of ≤ **175 cm** and a font size of ≥ **1.5 cm**

size of ≥ 1.5 cm		
Lettering in a colour which con-	Text and symbols: not in relief	
trasts with the background: yes	and not in Braille	
Lifts		
Lifts in the Villahermosa Palace	0	
Cab with audio signals: yes	Lift buttons in contrasting	
	colour: yes	
Keypad with numbers in relief:	Keypad with numbers in Braille:	
yes	: yes	
Lifts in the extension	0	
Cab with audio signals: yes	Lift buttons in contrasting	
	colour: yes	
Keypad with numbers in relief:	Keypad with numbers in Braille:	
yes	no	
Panoramic lift	0	
Cab with audio signals: yes	Lift buttons in contrasting	
	colour: yes	
Keypad with numbers in relief:	Keypad with numbers in Braille:	
ves	no	



ACCESSIBILITY - HEARING IMPAIRED

Auditorium

It is equipped with simultaneous interpreting equipment

Lifts

Visual signs indicating the floor and direction of movement, both inside and outside the cab: **yes**

Emergency button with a light to show that the emergency call has

been received: no

MUSEUM FOR THE BLIND



MUSEUM FOR THE BLIND

Dirección: Calle Coruña, 18 28020 Madrid

Telephone: 91 589 42 19

(Web: www.museo.once.es

Opening hours: Tuesday to Saturday from 10:00 to 14:00 and 17:00 to 20:00. Saturdays only open to 14:00. Closed Monday.

Metro without lift: Estrecho, Line 1

Bus: 1, 42, 43, 64, 124, 125 and 127

Accessible parking: Underground parking on Calle Asunción Castel on the corner of Calle Coruña

GENERAL INFORMATION

- A museum conceived so that visitors can see and touch the objects on display, although what really makes it stand out from other museums is the fact that it is designed and built based on feedback received from its users in accordance with their needs.
- It houses the cultural heritage of ONCE (the Spanish National Organisation for the Blind) with temporary exhibitions featuring works by blind artists as well as its own collection appearing in temporary exhibitions elsewhere. In both cases, the aim is to promote and satisfy the cultural needs of people who are seriously visually impaired, as well as being a showpiece of the dedication and hard work by ONCE for social integration and standardization.
- The museum is housed on the 2nd and 3rd floors. The main entrance is on the 3rd floor with the plastic arts exhibition and finishes with a tour of the second floor with the exhibition entitled "history of learning for the blind".
- Movement between the different floors is accessible via the lift.

CUSTOMER SERVICE

- Customer care staff have been trained in dealing with the different needs of people with disabilities.
- Customer service staff do not know Spanish Sign Language (SSL).
- Assistance dogs are permitted.
- There is an emergency evacuation plan in place that takes into account individuals with disabilities.



GUIDED TOURS

- Guided tours are available for groups of people with disabilities upon prior request.
- Guided tours in Spanish Sign Language (SSL) are available.
- Requests to carry out any specially adapted activities should be made via the general information telephone number or email.

ACCESS

- The entranceway to the museum is level with the street. It has a clearance width of **1.35 m.**
- The main entrance to the museum is via an access ramp. The ramp is feasible, 10 m in length with a 10.5 % incline. It is 4.35 m wide but does not have a handrail.
- Neither ends of the ramp have a distinctively textured and contrastingly coloured strip to warn of the change in gradient.
- The main entrance comprises two sets of double outward-opening, glass doors with a clearance width of **75 cm**. Neither is marked with double horizontal stripes or the logo in contrasting colours.
- There is a doorbell located at a height of **155 cm**.
- Before the first door and between the two doors is a doormat that is not securely affixed to the floor.
- There is an accessible route that takes visitors straight to the reception and help desk, as they are found in the entrance hall.



200

ACCESSIBILITY - PHYSICALLY DISABLED

Ticket sales and information desk: at the main desk in the lobby and on the 3rd floor, no steps and accessible via lift. Height of the information desk: **106 cm**

Exhibition rooms

Location and access: The museum's exhibition rooms are located on the 2nd and 3rd floors. All exhibition rooms can be accessed via the lift. The tour starts on the 3rd floor with the plastic arts exhibition and finishes on the 2nd floor with the exhibition on blindness entitled "historia de los ciegos a nivel de aprendizaje" (history of learning for the blind)

aprendizaje (nistory of learning for the blind)		
Access: set of double antipanic doors	Clearance width: 87 cm for each	
that are always open	door	
Changes in level: none	Clearance width of route: minimum of	
	120 cm	
Type of floor: uniform and non-slip	Rest area with benches: no	
Height of models, display units or	Height of computers and interactive	
horizontal glass display cases: 85 cm	screens: none	
	Height, depth and width of approach	
users: front	area: 60 cm, 15 cm and 100 cm	



Auditorium Audioviouslusem		
Auditorium - Audiovisual room	* D (A '! !	
Location: entrance lobby on ground	Route: Accessible	
floor	•	
Type of floor: horizontal, uniform	Type of chairs: fixed	
and non-slip	•	
Spaces reserved for PRMs: no , but	Marked with the International Symbol	
there is space to the side	of Access (ISA): no	
Lift in the workshop building	No. of lifts: 1	
Connects all floors	Accessible up to the door	
Height of call buttons: 112 cm	Door width: 80 cm	
Width and depth of cab: 95 and	Min. and max. height of lift buttons:	
120 cm	106 cm and 125 cm	
Adapted toilets	No. of adapted toilets: 2, with similar	
Adaptod tonoto	characteristics. One specially	
	adapted cubicle for each sex in each	
	of the communal toilets	
Location: in the main lebby poyt to	On the 3rd floor accessible via lift	
Location: in the main lobby next to	On the 3rd 1100r accessible via lift	
the reception desk before getting to	0 0	
the exhibition rooms	° Outstale de sur l'accord au sur l'accordite	
Door: inward opening with a width	Cubicle door: inward opening with a	
of 76 cm	width of 78 cm	
Clear turning circle inside (diameter):	Ø 150 cm	
Toilet	•	
Seat height: 40 cm	Height of flush mechanism: 57 cm	
Width of approach: right hand side	Grab bar on the right hand side:	
85 cm, front 100 cm	none	
Fixed horizontal grab bar on the left hand side: 76 cm		
Basin		
Height and clearance beneath the	Tap: requires a twisting action of the	
basin: 55 cm and 60 cm	wrist and is difficult to use	
Height of the lower edge of the mirror:	Max. and min height of bathroom	
100 cm	fittings: 130 cm and 150 cm	
	•	

Other amenities	Location	Access	Main characteristics
	Ground floor off main lobby	Accessible	No spaces reserved for PRMs. PRMs can position themselves to the left of the hall. There is no magnetic induction loop. There are no specially adapted toilets for PRMs







ACCESSIBILITY - VISUALLY IMPAIRED

EVN		n r	ooms

Location and routes: The different exhibition rooms are accessible via the lift with the exception of the *Salón de Actos* (Auditorium) which is accessed via the entrance lobby on the ground floor

Boold in a contracting colour.	. Class acors with harries in a
yes	contrasting colour: no
Changes in level: none	Type of floor: uniform and
	non-slip
Type of lighting: not uniform and	Free of projecting elements: yes
does not produce glare	•
Models or plans in relief, with	Interactive elements accessible
information in Braille: yes	for visually impaired visitors: no
The exhibition floor is marked wit	h a distinctively textured and con-
trastingly colored strip.	•

Descriptive panels

Backing material: matt

Lettering in a colour which contrasts with the background: yes

Easy to read font: yes

Size of the lettering: 2 cm

Comments: All the models and other parts of the exhibition have a descriptive panel in Braille

Auditorium – Audiovisual room

Location: entrance lobby on ground floor

Type of floor: horizontal, uniform and non-slip

Video with: narrative, dialogues and music

Route: Accessible

Type of chairs: fixed

Images and sounds with audiodescriptions: yes, the majority

Information and signs

Visitors are provided an information brochure that describes the different floors of the museum, the services available in each one and the corresponding exhibitions. It is available in different languages and in Braille.

Signs the same size: **yes**, average height of **150 cm** and a font size of **2 cm**

	size of 2 cm	
		Text and symbols: in relief
	contrasts with the background:	and in Braille
	yes	e e
	Main stairs	o o
	Edge of stairs marked with a	Side protection skirting board
	non-slip strip in a contrasting	≥ 12 cm on both sides: yes
	colour: yes	•
Ì		All steps are the same height:

ves




Steps have nosing: no	0 0		
The space under the stairs is	Handrail on either side: yes		
blocked off: none	- 0 0		
Continuous handrails on	Handrail extends at top and		
half-landings: yes	bottom of stairs: no		
Distinctively textured and contras	tingly coloured strip at the top		
and bottom of the stairs: yes			
Lifts	•		
Cab with audio signals: yes	Control buttons in contrasting		
	colours: yes		
Keypad with numbers in relief:	Keypad with numbers in Braille:		
yes	yes		
Distinctively textured and contrastingly coloured strip at entrance			
to lift: yes			
Emergency System	Emergency System		
Audible alarm system in place in case of emergency: yes			



ACCESSIBILITY - HEARING IMPAIRED

Exhibition rooms and audiovisual rooms		
Brochure with the content of the	Brochure that outlines the	
exhibition: yes	recommended route for the visit:	
	yes	
Audiovisual rooms with magnetic	The narration, dialogue and sounds	
induction loops: no	of the videos are subtitled: yes ,	
	the majority	
Communal WCs	0 0	
	Cubicle doors with a gap underneath	
either free or occupied: yes	to see if there is someone inside:	
	yes	
Lifts		
Visual signs indicating the floor and	Emergency button with a light to	
direction of movement, both inside	show that the emergency call has	
and outside the cab: yes	been received: yes	
Emergency System		
Emergency alarm systems with visual alerts: yes		





ROYAL TAPESTRY FACTORY

Calle de Fuenterrabía, 2 28014 Madrid

Telephone: 91 434 05 50

Web: www.realfabricadetapices.com

Opening times: Monday to Friday, from 10:00 to 14:00.

Metro with lift: Atocha Renfe

Metro without lift: Menéndez Pelayo

(Gutenberg exit)

Bus: 10, 14, 24, 26, 32, 37, 54, 102, 141, C1 and C2

La Real Fábrica de Tapices (Royal Tapestry Factory) was founded in 1721 by Felipe V following the model of the royal workshops established in France at the beginning of the seventeenth century. It is a living museum which demonstrates in situ the process of making carpets and tapestries.

CUSTOMER SERVICE

- Guide dogs and assistance dogs are permitted.
- None of the staff have knowledge of Spanish Sign Language (SSL).

GUIDED TOURS

- Guided tours take place in Spanish, English, French and Italian, Monday to Friday from 10:00 to 14:00, and on Saturdays and Sundays by prior arrangement.
- Guided tours for the disabled are also available, by prior arrangement.

ACCESS

- The main entrance has a staircase with 7 steps prior to reaching reception. The door remains open during public opening hours.
- There is an alternative entrance for wheelchair users a few meters from the main entrance in Calle de Fuenterrabía, on the corner of Andrés Torrejón. This entrance has a 12 cm step, which can be avoided via a ramp, 80 cm long, 1.74 m wide and with a non-recommended incline of 15%.
- The wooden entrance door opens outwards, and is 1.78 m wide. A member of staff has to open this door.
- Once inside, there is a glass door, which remains open during public opening hours, followed by a ramp, 1.90 m long, 1.43 m wide and with a non-recommended incline of 14%.
- This leads to the Sala Goya (Goya Room), the reception area, and the rest of the exhibition's facilities, including the toilets.



ROUTE



ACCESSIBILITY - PHYSICALLY DISABLED

Customer service desk: a table located in the lobby, height 88 cm Floor access: Although the building that houses the museum has several floors, only the ground floor is open to the public. All the public areas of the museum are covered with rugs and tapestries, and there are no stairs or changes in floor level. The passageways of the route through the museum and the doors are all more than 120 cm wide.

Toilets: The museum has **1** separate toilet cubicle suitable for wheelchair users. It is not indicated by the International Symbol of Access (ISA) logo. Main door: opens outwards with Cubicle door: opens outwards with a a width of **78 cm**. It leads to the sink. width of **76 cm**. It leads to the toilet.

Clear turning circle inside (diameter): Ø 150 cm		
Toilet:		
Seat height: 41 cm	Height of flush mechanism: 71 cm	
Width of approach: left hand side	Fixed grab bar on the right hand	
110 cm, front 90 cm	side: 75 cm	
Folding grab bar on the left hand side	Distance between bars: 70 cm	
79 cm		
Daniel III.	1	

Height and clearance beneath Tap: mixer tap the basin: 78 cm and 50 cm

Height of the lower edge of the mirror: Height of bathroom fittings: 140 cm

140 cm



ACCESSIBILITY - VISUALLY IMPAIRED

Information and Signs

A brochure providing information about the Royal Tapestry Factory is available in Spanish and English.

The route through the museum is linear, so there is nothing to indicate the location of the different rooms.



ACCESSIBILITY - HEARING IMPAIRED

Information

There is no magnetic induction loop around the whole auditorium





BERNABÉU TOUR

SANTIAGO BERNABÉU STADIUM Avenida de Concha Espina, 1 28036 Madrid

Telephone: 91 398 43 62

Web: www.realmadrid.com

Opening times: Monday to Saturday from 10:00 to 19:00. Sundays and public holidays from 10:30 to 18:30.

Metro without lift: Santiago Bernabéu.

Bus: 14, 27, 40, 43, 120, 147 and 150.

Accessible parking: outside the stadium facilities, along the Paseo de la Castellana

This is a tour of the home of Real Madrid, visiting one of the most sacred paces for fans of the sport and particularly supporters of the team. A comprehensive tour of the stadium which includes a visit to the trophy room, the pitch, the changing rooms, and the Presidential Box of the best football club of the 20th Century, according to FIFA.

CUSTOMER SERVICE

- Wheelchairs are available for use by visitors.
- Guide dogs and assistance dogs are permitted.
- One of the customer service staff has knowledge of Spanish Sign Language (SSL).
- Entry is free for those with reduced mobility or the visually impaired.

GUIDED TOURS

- Guided tours are available in Spanish and English.
- Tours in other languages can also be arranged, as can tours with a Spanish Sign Language (SSL) interpreter.
- The visually impaired are allowed to touch the trophies.

ACCESS

Access is via Tower B. There are stairs to the security checkpoint on the second floor, after which more stairs lead to the fourth floor, where the tour begins.



- People with reduced mobility (PRM) must speak to the security guard, who will accompany them to gate 23, where there is a step followed by a ramp which leads to the 2 lifts to the fourth floor and the start of the tour. The ramp is in 2 sections, one 3.30 m long and the other 4.40 m long, 1.38 m wide and with a non-recommended incline of 14%.
- The entrance door to the Trophy Room remains open during public opening hours and is **2.0 m** wide.
- Wheelchair users cannot complete a full tour, although they can visit the trophy room and the pitch. Visitors are accompanied by members of staff at all times. The full tour takes approximately 1 hour and 30 minutes.



ACCESSIBILITY - PHYSICALLY DISABLED

Ticket sales: tickets for the tour can be purchased at the stadiums ticket desk 10 along the Paseo de la Castellana next to Gate 7

To along the Faseo de la Gastellana next to Gate 7		
Floor access: There are 2 panoramic lifts which connect the floors open to the		
public		
Lifts	No. of lifts: 2	
Route: accessible up to the door	Height of call buttons: 120 cm	
via a ramp	• •	
Door width: 110 cm	Width and depth of cab:	
	180 and 140 cm	
	Height of handrail: 93 cm	
	Ichair users indicated by the Internatio-	
	located on the ground floor, next to the	
pitch in the tunnel next to Gate 48.		
Main toilet Door: opens inwards with	Clear turning circle inside (diameter):	
a width of 200 cm	Ø 150 cm	
Toilet:	•	
Seat height: 50 cm	Height of flush mechanism: 120 cm	
Width of approach: right hand side	Folding grab bar on the right hand	
140 cm , left hand side, none, front	side: 78 cm and 98 cm	
150 cm	9 8	
Fixed grab bar on the left hand side:	Distance between bars: 65 cm	
78 cm and 98 cm	o o	
Basin: located outside the toilet fac	ilities	
Height and clearance beneath the	Tap: mixer tap	
basin: 80 cm and 60 cm (variable)	0	
Height of the lower edge of the mirror:	Height of bathroom fittings: 97 cm	
107 cm	•	





Other amenities	Location	Access	Main characteristics
Restaurant	Gate 57	Accessible with a stair lift	
Presidential Box	Reserved area		Adapted toilets for wheelchair users
Shop	Ground floor	Accessible	In Calle Padre Damián
Trophy Room	Floors 3 and 4	Accessible via lift	
Access to the pitch	Gate 48, accessed from the street	Accessible via a vehicle ramp of over 8 m in length with an inline of 14%	



ACCESSIBILITY - VISUALLY IMPAIRED

Information and Signs Signs the same size: yes, average height ≥ 175 cm and a font size ≥ 1.5 cm				
Lettering in a colour which contrasts with the background: yes Lifts				
Cab with audio signals: yes	Lift buttons in contrasting colour: yes			
7.	Keypad with numbers in Braille: yes			



ACCESSIBILITY - HEARING IMPAIRED

Lifts

208

Visual signs indicating the floor and direction of movement, both inside and outside the cab: **yes**Emergency button with a light to show that the emergency call has been received: **no**

MADRID FOR ALL

<u></u>



OTHER MUSEUMS AND EXHIBITION ROOMS

PALACIO DE CRISTAL DE LA ARGANZUELA GREENHOUSES				
91 588 61 37	www.madrid.es www.esmadrid.com			
Paseo de la Chopera, 10	Tue-Sun 09:30-17:30. Mon closed			
Legazpi (with lift)	6, 18, 19, 45, 47, 59, 62, 76, 78, 86, 148 and 247			

A 7,100 m^2 wrought iron and glass greenhouse, this historic building is located in the vicinity of Madrid Rio and Matadero Madrid. It is home to some 9,000 plant species, divided into 4 separate microclimates.

ACCESS: level entranceway. Large, manually opened door.
FLOOR ACCESS: two floors connected via stairs with 8 steps with a handrail.
There is a ramp with a slight slope and two sets of handrails.
TOILETS: two toilets. Wide and spacious. Toilet with fixed and folding grab bars.

DII	DI I	~ A	DTI		
	о п	•		WI U 15	- LJW

I ODEIO AITI MOCEOM	
91 588 59 28	www.madrid.es www.esmadrid.com
Paseo de la Castellana, 40 (beneath the Juan Bravo pedestrian walkway)	0
Rubén Darío (without lift)	5, 14, 27, 45 and 150

An open-air collection comprising major sculptures by 15 internationally acclaimed artists such as Chillida and Martin Chirino.

ACCESS: located out in the open, within a pedestrian area. FLOOR ACCESS: on a single level.

TOILETS: no

ACCESSIBLE TOURISM GUIDE 209



CONTEMPORARY ART MUSEUM

91 588 59 28

www.madrid.es www.esmadrid.com

Conde Duque Gallery Calle del Conde Dugue, 9 and 11

Tue-Sat 10:00-14:00 & 17:30-21:00 Sun and Pub. Hol. 10:30-14:30. Mon. closed

Ventura Rodríguez and Plaza de España (with lift)

21, 1, 2, 44, 74, 133, 138, 202 and 21, 1, 2, Circular

Located in the former Conde Duque barracks, built by Pedro de Ribera in the early 18th Century, it is home to a collection of paintings, graphic art, sculptures, photography and drawings.

ACCESS: level entranceway. A ramp available to negotiate steps.

FLOOR ACCESS: three floors connected via stairs. A fully accessible lift.

GALLERIES: some elements of the exhibition can not be seen from a wheel chair due to the height.

TOILETS: One. Wide and spacious. Toilet with grab bars and space for transfer.

CITY MUSEUM

(1) 91 588 65 99

Calle del Príncipe de Vergara, 140



www.esmadrid.com www.madrid.es

Tue-Fri 9:30-20:00. Sat & Sun 10:00-14:00. Mon & Pub Hol closed. Free entry

1, 9, 29, 52 and 73

Focusing on the history of Madrid, from its early beginnings through to the age of Enlightenment. It also shows how the city and its amenities (gas, water and sewers, street lighting, airport...) have evolved, allowing the city to grow and develop, as well as major buildings constructed during the 19th and 20th Centuries.

ACCESS: accessible entry. With a large, manually opened double.

FLOOR ACCESS: five levels connected via stairs with 22 steps per floor, each step 17 cm high and with a handrail. Four fully accessible lifts.

GALLERIES: easily accessible.

CUSTOMER SERVICE: for the deaf, there is a specially adapted tour using "Signo-guías" or "Sign Guides". Free service.

TOILETS: clearly marked, wide and spacious. With fixed and folding grab bars and transfer space.







OTHER MUSEUMS AND EXHIBITION ROOMS

SAN ANTONIO DE LA FLORIDA SHRINE AND MUSEUM

(1) 91 542 07 22

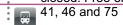
www.madrid.es www.esmadrid.com

Glorieta San Antonio de la Florida, 5



Moncloa and Principe Pio (with lift) and cercanías

TOILETS: no public toilets available.



A neoclassical chapel built during the latter part of the 18th Century with frescos by Francisco de Goya. Since 1919, it has been the final resting place of the mortal remains of the artist. The collection housed there is one of the most comprehensive and original of its kind.

ACCESS: a 5 cm rise. Large, manually opened door.

FLOOR ACCESS: only one floor is accessible.

MUSEUM OF THE ORIGINS. CASA DE SAN ISIDRO

91 366 74 15

Plaza de San Andrés, 2

www.esmadrid.com Tue-Fri 9:30-20:00. Sat & Sun 10:00-14:00. Mon & Pub Hol closed. Free entry 3, 17, 18, 23, 35, 60, 65 and 148

www.madrid.es

Latina and Tirso de Molina (without lift)

A building dating from the 16th Century, and which according to popular belief was the former residence of the Vargas family, for whom San Isidro was a servant. San Isidro both lived and died here. It houses a fascinating collection of Madridbased archaeology.

ACCESS: a 4 cm difference in level. Manually opened double door.

FLOOR ACCESS: four levels connected via stairs, with 25 steps for floor, each 16 cm high.

GALLERIES: some rooms are not accessible.

TOILETS: access and movement within toilets is difficult. Toilet without grab bars and no space for transfer.



NATIONAL MUSEUM OF NATURAL SCIENCES

91 411 13 28

www.mncn.csic.es

Calle de José Gutiérrez Abascal, 2

Tue-Fri 10:00-18:00. Sat 10:00-20:00. Sun & Pub Hol 10:00-14:30. Mon closed

Gregorio Marañón (with lift)

7, 12, 14, 27, 40, 45, 147 and 150

The museum was set up by Carlos III in 1772. It features a wonderful meteorite display, as well as insect and prehistory collections.

ACCESS: stairs with five 17 cm steps. A stair lift available. Manually opened double door. Metal detector machine must be passed through in the Biology Building. TO access it, there is a steep slope.

FLOOR ACCESS: three levels connected via stairs, with 17 steps per floor, each one 16 cm high and with a handrail. An accessible lift.

GALLERIES: some elements of the exhibition can not be seen from a wheel chair due to the height.

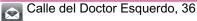
CUSTOMER SERVICE: for the visually impaired and the mentally handicapped, there are special group workshops and tours, by prior reservation. Telephone: 91 564 61 69 91 / 91 411 13 28 ext.1165 reservas@mncn.csic.es

TOILETS: Biology Building, basement. Wide and spacious. Toilet without grab bars.

NATIONAL MINT MUSEUM

91 566 65 44

www.fnmt.es



Tue-Fri 10:00-17:30. Sat, Sun & Pub Hol 10:00-14:00. Mon closed

O'Donnell (without lift) Goya (with lift)

2, 28, 30, 56, 71, 143 and Circular

One of the foremost museums in the world in its field and the key to learning about the world and history of money in Spain.

ACCESS: stairs with five 17 cm steps. Stair lift available, upon prior request. Manually opened double door and metal detector arch

FLOOR ACCESS: the museum is located on the third floor. It can be reached via stairs with 21 steps per floor, each 17 cm and with a handrail. Two accessible lifts.

GALLERIES: easily accessible.

CUSTOMER SERVICE: for the hearing impaired, there is a specially adapted tour using "Signo-guías" or "Sign Guides". Free service.

TOILETS: only accessible in the sink area.









THEATRES Y CINEMAS







THEATRES AND CINEMAS	213
1. Roxy-B Cinemas	215
2. Conde Duque Goya Cinemas	
3. Renoir Retiro Cinemas	
4. Madrid Circo Price Theatre	221
5. Coliseum Theatre	
6. Compac Theatre Gran Vía	227
7. Español Theatre	229
8. Fernán Gómez Theatre and Art Centre	231
9. Lope de Vega Theatre	237
10. María Guerrero Theatre	239
11. Marquina Theatre	
12. Nuevo Alcalá Theatre	243
13. Real Theatre	
14. Rialto Theatre	247
15 Del Canal Theatres	2/10







Box Office: outside, accessible

I CINEMAS ROXY-B

Calle Fuencarral, 123 28010 Madrid

Telephone: 914 461 623

Web: www.cinesrenoir.com

Metro without lift: Bilbao

Bus: 3, 21, 37, 40, 147 and 149

Height of counter: 112 cm

Accessible parking: Parking Calle Fuencarral,

120

ACCESS

- The main entrance is accessible, and is level.
- There are 4 sets of double swing doors, each of which has an opening width of **90 cm**. The glass doors are not indicated by markings in a contrasting colour. The doors remain open prior to the screening.
- From the lobby, the access route to auditorium 1 is via a ramp which is more than 3 m wide, 9 m long and which has a suitable incline of 10.5%. There is a double door leading into the auditorium, each side of which has a width of 72 cm. The floor is carpeted.



ACCESSIBILITY - PHYSICALLY DISABLED

Height of automatic ticket dispenser: 114 cm	Snack bar: on ground floor via the ramp described earlier
Spaces reserved for wheelchair users: les, there are reserved spaces for 3 whogo (International Symbol for Access) part of the corridor is 120 cm wide. The the reserved spaces are sloping.	neelchairs, clearly marked with the ISA on the floor. Accessible, the narrowest
Adapted bathrooms	No. of adapted toilets: 1 clearly indicated with the ISA logo
	Door: Inward opening with a width of 86 cm
Clear turning circle inside (diameter): Ø 150 cm	Light does not work on a timer switch
Toilet:)
Height of seat: 42 cm	Height of flush mechanism: 90 cm
Approach area: right hand side 50 cm , left hand side 50 cm , front 120 cm	Folding grab bar on the right hand side at a height of 61-83 cm
No fixed grab bar on the left hand side	





Height and clearance beneath the basin: 76 cm and 25 cm. with pedestal

Tap: pressure tap

Height of the lower edge of the mirror: Height of bathroom fittings: 115 cm

95 cm



ACCESSIBILITY - VISUALLY IMPAIRED

Signs

There is a programme called "Cine accessible 2010" (Accessible Cinema 2010) which screen 10 films a year with descriptive sound in Screening Room 1.

Signs the same size: **yes**, average height of ≥ **175 cm** and a font size of ≥ 3 cm

Lettering in a colour which con- Text and symbols: **not in relief**

trasts with the background: yes and not in Braille



ACCESSIBILITY - HEARING IMPAIRED

Both the ticket sales desk and Cinemas 1 and 2 are equipped with an audio induction loops, and these are clearly indicated using the corresponding international hearing impaired logo.







CINEMAS CONDE DUQUE GOYA

Calle de Goya, 67

Telephone:91 578 31 52

Web: www.condeduque.com

Metro with lift: Goya

Bus: 15, 21, 26, 29, 30, 43, 52, 53, 61, 63, 146,

152 and 215

ACCESS

- Because of the slope of the street, the entrance has a step, the height of which varies between 3 cm and 12 cm.
- Entry is via 2 double glass swing doors, both of which are **67 cm** wide on each side. One of these doors remains open prior to the screening.
- The doors are not marked with horizontal strips or a logo in a contrasting colour.

ACCESSIBILITY - PHYSICALLY DISABLED

Box Office: on ground floor, just Cafe: on ground floor in the main before the main doors foyer, prior to the cinemas Height of bar: 114 cm Height of counter: 115 cm

Height of automatic ticket dispenser: 114 cm

Spaces reserved for wheel chair users: Screening room 3 on the 1st floor, accessible via service lift. It is the only cinema with spaces reserved for wheel chair users

Service lift No. of lifts: 1 Route: accessible up to the door Height of call buttons: 110 cm Width and depth of cab: Width of door: 80 cm 95 and 140 cm Height of the lift buttons: 110-120 cm : Height of handrail: 90 cm **Adapted bathrooms** No. of adapted toilets: 1, clearly indicated with the ISA logo On ground floor, accessible Door: Inward opening with a width of 85 cm

Clear turning circle inside (diameter): Ø 150 cm

Toilet:

Height of seat: 40 cm Height of flush mechanism: 75 cm Approach area: right hand side 120 cm, Folding grab bar on the right hand left hand side 50 cm, front 180 cm side at a height of 53-68 cm





No fixed grab bar on the left hand side

Basin: on a pedestal which hinders approaching from the front by wheelchair users

Height and clearance beneath the Tap: mixer tap basin: 78 cm and 12 cm

Height of the lower edge of the mirror: Height of bathroom fittings: 110 cm

100 cm



ACCESSIBILITY - VISUALLY IMPAIRED

Information and Signs

Signs the same size: **yes**, average height of ≤ 175 cm and a font size of ≥ 1.5 cm

Lettering in a colour which contrasts with the background: yes

Text and symbols: not in relief and not in Braille

Lifts Cab with audio signals: no

Lift buttons in contrasting colour: no

Keypad with numbers in relief:

Keypad with numbers in Braille:

ves

ves



ACCESSIBILITY - HEARING IMPAIRED

Films without subtitles

Service Lift

Visual signs indicating the floor and Emergency button with a light to direction of movement, both show that the emergency call has inside and outside the cab: no been received: yes





CINEMAS RENOIR RETIRO

Calle de Narváez, 42 28009 Madrid

Telephone: 91 574 24 31 y 91 409 77 63

Web: www.cinesrenoir.com Metro without lift: Ibiza

Bus: 2, 15, 20, 26, 28, 61, 63, 152, 202, 215 and Bus. 2, Circular

ACCESS

- The entrance has 2 steps, each **18 cm** high. An alternative wooden ramp can be requested in advance at the ticket office, which leads onto the street.
- The ramp is **92 cm** long, **1 m** wide and has a non-recommended incline of 28.6%.
- Access is via 2 sets of double glass swing doors, both of which are each 87 cm wide. The doors remain open prior to the screening. The doors are not marked with horizontal strips or a logo in a contrasting colour.



ACCESSIBILITY - PHYSICALLY DISABLED

Box Office: on ground floor, the desk Cafe: on ground floor in the main faces onto the street, and in front of it foyer, prior to the screening rooms, there are two 18 cm steps accessible. Height of counter: 102 cm Height of bar: 108 cm

Height of automatic ticket dispenser located within the foyer next to the bar

of the cafe: 114 cm

Spaces reserved for wheel chair users: only Screening Rooms 1 and 2 on the ground floor are accessible to wheelchair users. Screening Rooms 3 and 4 are on the 1st floor, and are reached via stairs. Films shown at this cinema are rotated from screen to screen so that all films are shown in the accessible screening rooms.

Adapted bathrooms No. of adapted toilets: 1

On ground floor, accessible Door: Inward opening with a width of

76 cm

Clear turning circle inside (diameter): Ø 150 cm

Toilet:

Height of flush mechanism: 55 cm Height of seat: 40 cm





	Folding grab bar on the right hand side at a height of 90 cm
Fixed grab bar on the left hand side at a height of 90 cm	Distance between bars: 78 cm
Basin:	0
Height and clearance beneath the basin: 82 cm and 40 cm	Tap: mixer tap
Height of the lower edge of the mirror: 90 cm	Height of bathroom fittings: 80-100 cm



ACCESSIBILITY - VISUALLY IMPAIRED

Information and Signs

Signs the same size: **yes**, average height of ≤ **175 cm** and a font size of ≥ **1.5 cm**

Lettering in a colour which contrasts with the background: **yes**Text and symbols: **not in relief**and **not in Braille**



ACCESSIBILITY - HEARING IMPAIRED

Films in original version with subtitles.





MADRID CIRCO PRICE THEATRE



Ronda de Atocha, 35 28012 Madrid.

(Telephone: 91 527 98 65

Web: www.teatrocircoprice.es

Accessible metro station: Atocha, line 1 and Embajadores, line 3 and suburban train network.

Bus: 27, 34, 36, 41, 119 and C

Accessible parking: Own parking



MADRID CIRCO

- A member of the theatre staff knows Spanish Sign Language (SSL).
- Assistance dogs are permitted.
- There is an emergency evacuation plan in place that takes into account individuals with disabilities. Theatre staff recommend that wheelchair users be accompanied.

ACCESS

- The entrance to the theatre is level with the street (the vehicle entrances from the adjoining buildings at number 37 and 33 Ronda de Atocha) with a clearance width of **2 m**.
- The main entranceway is accessible with no changes in level.
- There are various doorways along the main façade. They are all double, partially glazed, outward opening doors with a clearance width of 88 cm. They are marked with horizontal stripes, not in a contrasting colour, and the theatre logo in a contrasting colour.
- After the doors, there is a doormat that is securely affixed to the floor.
- There is an accessible route that takes visitors straight to the reception and help desk.



ACCESSIBILITY - PHYSICALLY DISABLED

Box Office: via the door to the far left hand side of the main façade. At a height of $\bf 89\ cm$

"El Price" theatre

Access to the different levels is via the ground floor, through the main lobby, with a clearance width of **12.5 m**, and a length of **5 m** and a **6.9%** incline. Floors 1 and 2 can be accessed via the lift. Access to the first level of box seats is via the stairs. For people with reduced mobility, access to the second level of box seats is via the lift.

Access to the room: no door, but a curtain that is opened prior to the performance

Clearance width: 360 cm







Reserved spaces clearly marked with the ISA: no
Route to the reserved spaces: accessible
Depth of reserved space: 125 cm
Type of flooring: stepped, uniform and non-slip and to get to the upper floors, there are a series of 20 cm steps that have a non-slip strip and emergency lighting.
Width of clearance route: Min. 120 cm
oint visitors to their correct area and
Accessible up to the door
Width of door: 80 cm
Min. and max. height of the lift
buttons: 114 cm and 135 cm
Mirror opposite the door: no
Accessible up to the door
•
Width of door: 80 cm
Min. and max. height of the lift buttons: 105 cm and 125 cm
Mirror opposite the door: no
No. of adapted toilets: 3
Ground floor, accessible
Cubicle door: outward opening with a
clearance width of 88 cm
Ø 150 cm
Height of floor manch agricum 75
Height of flush mechanism: 75 cm
Folding grab bar on the right hand side at a height of 65-80 cm
Distance between bars: 86 cm





MADRID CIRCO PRICE THEATRE



//	
V	
/ .	

Basin:	
	Tap: pressure tap
basin: 67 cm and 60 cm	• • • • • • • • • • • • • • • • • • •
Height of the lower edge of the mirror:	Min. and max. height of bathroom
125 cm	fittings: 100 cm and 110 cm
	-

· · · · · · · · · · · · · · · · · · ·			
Other amenities	Location	Access	Main characteristics
Cloakroom	Lobby, ground floor	Accessible	Type of counter: single level Height of counter: from 116 cm to 132 cm because the floor is on a slight 10.5% slope Sufficient manoeuvring space for wheelchair users: yes
Exhibition rooms (2)	Floors 1 and 2	Accessible via alterna- tive lift	Depending on the event and exhibition, the furniture and distribution may vary
Cafeteria / Restaurant	Ground floor	Accessible from the lobby, and from the street, there is a 10 cm step to navigate	Menu in Braille: No Height of bar: 110 cm Height of table: 74 cm Height below table: 72 cm Width below table: 80 cm Depth below table: 37 cm
Parking	Floors -1, -2 and -3	Accessible via lift	Access to the parking area is via no. 25 Calle Sebastian Cano. There are 5 parking spaces reserved for people with reduced mobility (PRM), indicated by the disabled parking sign (SIA), three on floor -2, and two on floor -3



ACCESSIBILITY - VISUALLY IMPAIRED

"El Price" theatre

Access to the different levels is via the ground floor, through the main lobby, with a clearance width of **12.5 m**, and a length of **5 m** and a **6.9%** incline. Floors 1 and 2 can be accessed via the lift. The first level of box seats can only be accessed via the stairs.

Theatre door: curtains, opened	Doors in a contrasting colour:
prior to the show	yes
Type of floor: horizontal, stepped, uniform and non-slip	Type of lighting: not uniform
Carpeted: yes , the whole hall	Free of projecting elements: yes
impaired: yes, in the "Platea"	Audio description available for the visually impaired: depends on the show

222____





ROUTE

225

Information and signs

Signs the same size: yes, average height of 185 cm and a font size of **4-11 cm**

Lettering in a colour which contrasts with the background:

Text and symbols: not in relief and not in Braille

yes

Main stairs

Edge of stairs marked with a Side protection skirting board of ≥ 12 cm on both sides: no non-slip strip in a contrasting colour: yes

Steps have a riser: ves All steps are the same height: yes

Steps have nosing: no

The space under the stairs is Handrail on either side: yes

blocked off: yes

Continuous handrails on Handrail extends past top and half-landings: ves bottom of stairs: no

Distinctively textured and contrastingly coloured strip at the top and bottom of the stairs: no

Lifts 1 and 2

Cab with audio signals: no Control buttons in contrasting colours: ves

Keypad with numbers in relief: Keypad with numbers in Braille: ves ves

Distinctively textured and contrastingly coloured strip at entrance to lift: no

Emergency System

Audible alarm system in place in case of emergency: yes



ACCESSIBILITY - HEARING IMPAIRED

"El	Price"	theatre

Theatres with magnetic induction Spaces reserved for the visually impaired: yes, in the "Platea" area loops: no and by prior reservation

Performances subtitled for the hard of hearing: depends on the show

Communal WCs

Door lock with visual aid to indicate Cubicle doors with a gap underneath either free or occupied: yes to see if there is someone inside: yes

Lifts No. 1 and 2

Visual signs indicating the floor and direction of movement, both inside and outside the cab: yes

Emergency button with a light to show that the emergency call has been received: **yes**

Emergency System

Emergency alarm systems with visual alerts: no





COLISEUM THEATRE

Gran Vía, 78 28013 Madrid

Telephone: 91 523 82 83

Web: www.stage.es

Metro with lift: Callao and Plaza España

Bus: 1, 2, 44, 46, 74, 75, 133, 138, 148 and C

Accessible parking: Underground parking in

Plaza de España

ACCESS

- Access is through the main entrance, which has 3 steps and an alternative ramp to the side. The ramp is 1.18 m wide, 97 cm long and has a non-recommended incline of 21%. There is no handrail, but the floor surface is marked with non-slip strips in a contrasting colour.
- The doors are double-width swing doors. Each door is 1 m wide and is manually opened.
- On the way to the lobby there are 5 steps, with an alternative L-shaped ramp. The ramp is 1.27 m wide, and has a non-recommended incline of 12%. The first stretch is 5 m long, followed by a landing measuring 1.27 m x 1.27 m. The second stretch is 2.70 m long. There is a handrail to the side of the ramp, and its surface is non-slip and distinctively textured.



Box Office: on around floor.

ACCESSIBILITY - PHYSICALLY DISABLED

Box Office. off ground floor,	Caro. ori ground noor, accocolbio
accessible	•
Height of counter: 126 cm	Height of bar: 100 cm
	: There are 8 spaces reserved for whe-
elchair users in the front row of the St	alls seating area on the ground floor of
the theatre. These spaces are mark	ked with the International Symbol for
Access (ISA). There are another 17 s	paces reserved for wheelchair users in
Row 20	
Adapted bathrooms	No. of adapted toilets: 1 - unisex
On ground floor, accessible via ramp,	Door: Outward opening with a width
76 cm wide, 160 cm long, and a	of 85 cm
non-recommended incline of 19.5%.	• •
Clear turning circle inside (diameter):	Ø 150 cm
Toilet:	A
Height of seat: 40 cm	Height of flush mechanism:
	70 cm

Cafe: on ground floor, accessible





Approach area: right hand side 96 cm , left hand side none, front 90 cm	Folding grab bar on the right hand side at a height of 61-76 cm
No grab bar on the left hand side	0
Basin:	0
Height and clearance beneath the basin: 78 cm and 15 cm , with pedestal	Tap: pressure tap
Height of the lower edge of the mirror: 90 cm	Height of bathroom fittings: 100 cm



ACCESSIBILITY - VISUALLY IMPAIRED

Information and Signs

Signs the same size: **yes**, average height of ≤ **175 cm** and a font size of ≥ **1.5 cm**

Lettering in a colour which contrasts with the background: **yes**Text and symbols: **not in relief**and **not in Braille**



ACCESSIBILITY - HEARING IMPAIRED

A subtitles screen for works performed in foreign languages.

Seats can be reserved for the deaf in the front row by prior arrangement.







COMPAC THEATRE GRAN VÍA

- Gran Vía, 66 28013 Madrid
- **Telephone:** 91 541 55 59
- Web: www.theatrecompacgranvia.com
- Metro with lift: Plaza de España and Callao
- **Bus:** 1, 2, 44, 46, 74, 75, 133, 138, 148 and C
- Accessible parking: underground parking in Plaza de España

ACCESS

- The main entrance has 2 steps, and an alternative ramp which is 90 cm wide, 1.20 m long and has a non-recommended incline of 21%. There is no handrail, and its ends are not indicated by a distinctively textured or contrastingly coloured floor surface.
- The main access has double glass, each one **1.24 m** wide and these remain open prior to the start of the performance.
- There is another entrance at 3, Calle de García Molinas, which leads to the second auditorium on the lower ground floor. There is a set of 3 steps, which can be negotiated via a portable ramp. The ramp is 1.40 m wide, 1.40 m long and has a non-recommended incline of 36%. The second auditorium can be reached from the lobby via the same ramp, followed by a staircase with a chair-lift.
- Theatre staff are available to help with getting around the theatre.



ACCESSIBILITY - PHYSICALLY DISABLED

Box Office: on ground floor , with a	Cafe: on ground floor , accessible
12 cm step	•
Height of counter: 102 cm	Height of bar: 113 cm
Spaces reserved for wheel chair users	in the Main Auditorium: One space is
available in Row 24 of the Stalls of the	e Main Auditorium on the ground floor,
accessible.	

Spaces reserved for wheel chair users in the **Secondary Auditorium**: Another space is available in Row 12 of the Stalls of the Second Auditorium, which is on the lower ground floor, and is reached by via chairlift.

is on the lower ground hoor, and is reached by via chaining.		
Adapted bathrooms	No. of adapted toilets: 1 - unisex	
•	Door: Inward opening with a width of 72 cm	
Clear turning circle inside (diameter): Ø 150 cm		





Toilet:	0 6 0
Height of seat: 40 cm	Height of flush mechanism: 75 cm
Approach area: right hand side 96 cm,	
left hand side none, front 80 cm	side at a height of 57-74 cm
Fixed grab bar on the left hand side at a height of 74 cm	Distance between bars: 67 cm
Basin:	0
basin: 74 cm and 40 cm , with pedestal	Tap: mixer tap
Height of the lower edge of the mirror:	Height of bathroom fittings: 100 cm



ACCESSIBILITY - VISUALLY IMPAIRED

Information and Signs

Signs the same size: yes, average height of ≤ 175 cm and a font size of ≥ 1.5 cm

Lettering in a colour which con- Text and symbols: **not in relief** trasts with the background: yes and not in Braille



ACCESSIBILITY - HEARING IMPAIRED

A subtitles screen for works performed in foreign languages Seats can be reserved for the deaf in the front row by prior arrangement.







ESPAÑOL THEATRE

Calle del Príncipe, 25 (plaza de Santa Ana) 28012 Madrid

Telephone: 91 360 14 84

Web: www.esmadrid.com/teatroespanol

Metro with lift: Sol, lines 1, 2 and 3

Bus: 3, 5, 6, 9, 15, 20, 26, 32, 51, 52, 53, 57, 65 and 150

Accessible parking: underground parking in Plaza de Santa Ana

ACCESS

- Entry is via a ramp, 1.50 m wide, 2.85 m long and with a suitable incline of 10.5%. There is no handrail, and the end of the ramp are not indicated by a distinctively textured or contrastingly coloured floor texture.
- There is a double door, **80 cm** wide on each side. The doors are made of glass and are marked with a logo in a contrasting colour.



ACCESSIBILITY - PHYSICALLY DISABLED

Box Office: on ground floor,	Cate: on ground floor, accessible	
accessible	•	
Height of counter: 116 cm	: Height of bar: 100 cm	
	s: There are spaces reserved for whe-	
elchair users in Box 7 and Box 8 on	the ground floor. The route to both	
boxes is fully accessible.		
Lifts	No. of lifts: 1	
Route: accessible up to the door	Height of call buttons: 100 cm	
Width of door: 80 cm	Width and depth of cab:	
	107 and 139 cm	
Height of the lift buttons: 90-120 cm	Height of handrail: 80-90 cm	
Adapted bathrooms	No. of adapted toilets: 1 - unisex.	
On ground floor, accessible	Door: Inward opening with a width of	
_	95 cm	
Clear turning circle inside (diameter): Ø 150 cm		
Toilet:		
Height of seat: 40 cm	Height of flush mechanism: 80 cm	
Approach area: right hand side none,	Fixed grab bar on the right hand side	
left hand side 124 cm, front 120 cm	at a height of 72 cm	





Folding grab bar on the left hand side at a height of 56-72 cm	Distance between bars: 66 cm
Basin:	
Height and clearance beneath the basin: 65 cm and 40 cm	Tap: automatic
Height of the lower edge of the mirror: 80 cm	Height of bathroom fittings: 100 cm



ACCESSIBILITY - VISUALLY IMPAIRED

Information and Signs

Signs the same size: **yes**, average height of \leq 175 cm and a font size of \geq 1.5 cm

Lettering in a colour which contrasts with the background: **yes**Text and symbols: **not in relief**and **not in Braille**



ACCESSIBILITY - HEARING IMPAIRED

A subtitles screen for works performed in foreign languages

Seats can be reserved for the deaf in the front row by prior arrangement.







FERNÁN GÓMEZ THEATRE AND ART CENTRE

Plaza de Colón, 4 28001 Madrid

Telephone: 91 436 25 40

Web: www.teatrofernangomez.com

Accessible suburban train stations: Recoletos

Bus: 14, 21, 27 and 53

Accessible parking: underground parking at Plaza

del Descubrimiento – Centro Colón

CUSTOMER SERVICE

- Customer service staff do not know Spanish Sign Language (SSL).
- Assistance dogs are permitted.
- The two theatres and ticket sales are equipped with magnetic induction loops.
- There is an emergency evacuation plan in place that takes into account individuals with disabilities.

ACCESS

- The entrance to the theatre is level with the street with a clearance width of 2 m.
- The theatre or art centre has two entrances, one at each end of the main façade. Both have seventeen **14 cm** steps but the north entrance, on the corner of Calle Goya, does have alternative ramp access.
- The ramp is navigable, in the shape of a "C", and is **27 m** long with a **14%** incline, a clearance width of **1.47 m** but no handrails. Neither ends of the ramp have a distinctively textured and contrastingly coloured strip to warn of the change in gradient.
- The north and south entranceways share similar characteristics. Each has four sets of double, partially glazed outward opening doors. Each door has a clearance width of **77 cm**. The first set are marked with double horizontal stripes but not in a contrasting colour.





ACCESSIBILITY - PHYSICALLY DISABLED

Box Office: next to the south entrance. Access is via the ramp at the north entrance, and visitors must then make their way across the whole complex. To get to the box office, visitors must go through a set of double, partially glazed outward-opening doors with a clearance width of **73 cm**. They are marked with several horizontal stripes but not in a contrasting colour. Height of the ticket counter **110 cm** equipped with a protective glass screen.

Main theatre "GIRAU"

Access is via the ground floor, next to the box office, through the main doors and theatre doors, six in total with a clearance width of over **80 cm**

and theatre doors, six in total with a clearance within or over 60 cm			
Access to the room: opens prior to	Clearance width: 84 cm		
the performance	0 0		
No. of spaces reserved for PRMs: 6	Reserved spaces clearly marked with		
	the ISA: none		
Location of reserved spaces: row	Route to the reserved spaces:		
no. 16, next to the box seating	accessible, next to each doorway		
	Depth of reserved space: 125 cm		
Floor of reserved space: horizontal	Type of flooring: stepped, uniform		
	and non-slip		
Carpeted: yes , the whole hall	Width of clearance route: Min.		
	120 cm		

Comments: the seating goes to form a single stand so wheelchair users can only access the box seating.

Small theatre "DOS"

Access is via the ground floor, next to the box office, through the main entranceway and theatre door with a clearance width of **84 cm**

entranceway and theatre door with a clearance width or 64 cm				
· · · · · · · · · · · · · · · · · · ·	Clearance width: 84 cm			
the performance				
No. of spaces reserved for PRMs: 10, although depending on the performance, more could be made available	Reserved spaces clearly marked with the ISA: none			
Location of reserved spaces: front	Route to the reserved spaces:			
row, right next to the stage	accessible			
	Depth of reserved space: 100 cm			
	Type of flooring: stepped, uniform and non-slip			
	Width of clearance route: Min.			
odipotod. II o	120 cm			

Comments: access to the hall leads straight to the stage, while the rest of the seating is in the form of stands where each row is on a different step.





FERNÁN GÓMEZ THEATRE AND ART CENTRE



Lift	No. of lifts: 1			
Floors it connects to: the lobby with	Accessible up to the door			
the exhibition room	·			
Height of call buttons: 99 cm	Width of door: 80 cm			
Width and depth of cab: 106 cm	Min. and max. height of the lift			
and 137 cm	buttons: 87 cm and 100 cm			
Height of handrail: 88 cm	Mirror opposite the door: yes			
Adapted bathrooms	No. of adapted toilets: 2			
Location: next to the exhibition room	On floor -1 accessible via the lift			
Main door: outward opening with a	Cubicle door: outward opening with a			
clearance width of 78 cm plus	clearance width of 92 cm			
another door of 38 cm	0 0			
Clear turning circle inside (diameter): Ø 150 cm				
Toilet:				
Height of seat: 48 cm	Height of flush mechanism: 97 cm			
Approach area: right hand side	Folding grab bar on the right hand			
57 cm and front 150 cm	side at a height of 64-84 cm			
No grab bar on the left hand side	0			
Basin:	0			
Height and clearance beneath the	Tap: mixer tap, easy to use			
basin: 80 cm and 44 cm	•			
Height of the lower edge of the	Min. and max. height of bathroom			
mirror: no mirror	fittings: 100 cm and 125 cm			







		_	
Other amenities	Location	Access	Main characteristics
Cloakroom	Lobby, ground floor	Accessible	Type of counter: single level Height of counter: 80 cm Sufficient manoeuvring space for wheelchair users: yes
Exhibition rooms (1 - panelling available to divide into 2)	Floor -1	Accessible via lift	A maximum clearance width of 120 cm En route, there are three 16 cm steps with an alternative ramp provided. It is 4.25 m in length with a 10.5% incline. It has a clearance width of 84 cm with a handrail on one side at a height of 85 cm. Neither ends of the ramp have a distinctively textured and contrastingly coloured strip to warn of the change in gradient. At the far end of the room there are an additional three 17 cm with an alternative ramp provided. It is 4.20 m in length, with a 10.5% incline. It has a clearance width of 130 cm with a handrail on one side at a height of 87 cm. Neither ends of the ramp have a distinctively textured and contrastingly coloured strip to warn of the change in gradient. The exhibitions are temporary so the distribution of the rooms may vary.







ACCESSIBILITY - VISUALLY IMPAIRED ----

Main theatre "GIRAU"				
Access is via the ground floor, next to the box office, through the				
main doors and theatre doors, six in total				
Theatre door: open or closed	Doors in a contrasting colour:			
prior to the performance	no			
Type of floor: stepped, uniform	Type of lighting: not uniform			
and non-slip	Francis diameter			
Carpeted: yes , the whole hall	Free of projecting elements: yes			
Spaces reserved for the visually	Audio description available for			
impaired: yes , in the first row by prior arrangement	the visually impaired: depends on the organizer			
Small theatre "DOS"	on the organizer			
This hall can be set up in differen	nt ways. The chairs are on a			
platform in the form of stands. Ac				
the stage level.				
Theatre door: open or closed	Doors in a contrasting colour:			
prior to the performance	no			
Type of floor: uniform and	Type of lighting: not uniform			
non-slip	•			
Carpeted: no	Free of projecting elements: yes			
Spaces reserved for the visually	Audio description available for			
impaired: yes , in the first row	the visually impaired: depends			
depending on how the hall is set up	on the organizer			
Information and signs	•			
Signs the same size: yes , average height of 170 cm and a font				
size of 3-10 cm	yo noight of 11 o on and a form			
Lettering in a colour which	Text and symbols: not in relief			
contrasts with the background:	and not in Braille			
yes	•			
Main stairs				
Edge of stairs marked with a	Side protection skirting board of			
non-slip strip in a contrasting	12 cm on both sides: yes			
colour: no	All atoms are the some beight.			
Steps have a riser: yes	All steps are the same height:			
Steps have nosing: yes	yes			
The space under the stairs is	Handrail on either side: yes ,			
blocked off: yes	and in the centre			
Continuous handrails on	Handrail extends at top and			
half-landings: yes	bottom of stairs: no			





Distinctively textured and contrastingly coloured strip at the top and bottom of the stairs: no

Lifts

Cab with audio signals: no Control buttons in contrasting

colours: yes

Keypad with numbers in Braille: Keypad with numbers in relief:

ves ves

Distinctively textured and contrastingly coloured strip at entrance to lift: **no**

Emergency System

Audible alarm system in place in case of emergency: yes



ACCESSIBILITY - HEARING IMPAIRED

Theatre and exhibition rooms (both)				
Theatres with magnetic induction	Spaces reserved for the visually			
loops: yes , clearly indicated	impaired: yes , by prior arrangement			
Performances subtitled for the hard of hearing: depends on the organizer				
Communal WCs				
Door lock with visual aid to indicate	Cubicle doors with a gap underneath			
either free or occupied: no	to see if there is someone inside: no			
Lifts No. 1 and 2				
	Emergency button with a light to			
	show that the emergency call has			
	been received: yes			
Emergency System				
Emergency alarm systems with visual alerts: no				







LOPE DE VEGA THEATRE

Gran Vía, 57 28013 Madrid

Telephone: 91 523 82 83

Web: www.stage.es

Metro with lift: Plaza de España and Callao

Bus: 1, 2, 44, 46, 74, 75, 133, 147 and 148

Accessible parking: Underground parking in Plaza de España

ACCESS

- The main entrance has 5 steps, which can be negotiated using a chairlift.
- There are 2 sets of 3 entrance doors, all of which are double glass doors which open outwards and are 90 cm wide. They are not marked with horizontal strips or a logo in a contrasting colour. They remain open prior to the start of the performance.



ACCESSIBILITY - PHYSICALLY DISABLED

	Box Office: on ground floor , accessible via chairlift	Cafe: on ground floor , accessible		
	Height of counter: 120 cm	Height of bar: 100 cm		
Spaces reserved for wheel chair users: All boxes on the ground floor ar accessible.				
	Adapted bathrooms	No. of adapted toilets: 1 - unisex		
		Door: Inward opening with a width of 84 cm		
	Clear turning circle inside (diameter): Ø 150 cm			
	Toilet:			
	Height of seat: 40 cm	Height of flush mechanism: 75 cm		
	Approach area: right hand side 40 cm,	No grab bar on the right hand side		
	left hand side 100 cm, front 40 cm			
	Folding grab bar on the left hand side at a height of 70-84 cm Basin:			
	Height and clearance beneath the	Tap: pressure tap		
	basin: 77 cm and 20 cm, with	0		
	pedestal	0		





Height of the lower edge of the mirror: Height of bathroom fittings: **90 cm 120 cm**



ACCESSIBILITY - VISUALLY IMPAIRED

Information and Signs

Signs the same size: **yes**, average height of ≤ **175 cm** and a font size of ≥ **1.5 cm**

Lettering in a colour which contrasts with the background: **no**Text and symbols: **not in relief**and **not in Braille**



ACCESSIBILITY - HEARING IMPAIRED

A subtitles screen for works performed in foreign languages
Seats can be reserved for the deaf in the front row by prior arrangement.





MARÍA GUERRERO THEATRE





MARÍA GUERRERO THEATRE

- Calle de Tamayo y Baus, 4 28004 Madrid.
- **Telephone:** 91 310 15 00
- Metro without lift: Chueca, Colón, Banco de España
- **Bus:** 5, 14, 27, 37, 45 and 150
- Accessible parking: underground parking in Paseo de Recoletos

ACCESS

- There is a level entranceway to the right hand side of the building.
- The main double door is **84 cm** wide on each side and swings outwards.
- The rest of the doors have a step of between 5 cm and 10 cm.
- On the way to the auditorium there is a ramp, 3.50 m long, 82 cm wide and with a non-recommended incline of 14%.



ACCESSIBILITY - PHYSICALLY DISABLED

Box Office: on ground floor,	Cafe: there is none
accessible via an 8 cm step	0
Height of counter: 120 cm, behind	0
protective screen	• •
Spaces reserved for wheelchair users:	All boxes on the ground floor are
accessible. There are 4 reserved space	es on the ends of the last two rows of
the Stalls.	
Adapted bathrooms	No. of adapted toilets: 1 - unisex
On 1st floor, accessible via lift	Door: Inward opening with a width of
	78 cm
Clear turning circle inside (diameter):	Ø 150 cm
Toilet: the folding grab bar is some	distance from the toilet and can not
be used for the transfer from the wh	neelchair eelchair
Height of seat: 40 cm	Height of flush mechanism: 70 cm
Approach area: right hand side	Folding grab bar on the right hand
77 cm, left hand side none, front	side at a height of 70-86 cm
80 cm	0
Fixed grab bar on the left hand side	Distance between bars: 120 cm
at a height of 86 cm	•





Basin:	
Height and clearance beneath the basin: 70 cm and 20 cm	Tap: mixer tap
Height of the lower edge of the mirror: 100 cm	Height of bathroom fittings: 150 cm
Service lift	No. of lifts: 1
Route: accessible up to the door	Height of call buttons: 100 cm
Width of door: 80 cm	Width and depth of cab: 100 and 100 cm
Height of the lift buttons: 100 cm	Height of handrail: 90 cm



ACCESSIBILITY - VISUALLY IMPAIRED

Information and Signs

Signs the same size: yes, average height of ≤ 175 cm and a font size of **≥ 1.5 cm**

Lettering in a colour which con- Text and symbols: **not in relief** trasts with the background: yes and not in Braille Lifts

Cab with audio signals: no Lift buttons in contrasting colour: ves

Keypad with numbers in Braille: Keypad with numbers in relief:

ves ves



ACCESSIBILITY - HEARING IMPAIRED

A subtitles screen for works performed in foreign languages.

Seats can be reserved for the deaf in the front row by prior arrangement.

Service Lift

Visual signs indicating the floor and Emergency button with a light to direction of movement, both show that the emergency call has inside and outside the cab: ves been received: no





ROUTE

MARQUINA THEATRE

Calle Prim, 11 28004 Madrid

Telephone: 91 531 65 35 / 91 532 31 86

Web: www.teatrosdemadrid.com

Metro without lift: Chueca

Buses: 5, 14, 27, 37, 45 and 150

Accessible parking: Underground parking in

Plaza del Rev

ACCESS

- Due to the street having an incline of **6.9%**, the main entrance has a step down on the left hand side, and, on the other side, a step up, 12 cm high.
- The 5 entrance doors are all double swing doors. They are 56 cm wide and open manually. They always remain open prior to the start of the performance.
- The doors lead to the lobby and main hall of the theatre on the ground floor, which in turn lead directly to the stalls via corridor which is ≥ 1.50 m wide.



ACCESSIBILITY - PHYSICALLY DISABLED

Box Office: outside, on **ground floor**, Cafe: on **ground floor** accessible accessible. from outside the theatre next to the main door, and from the foyer,

access to the café is down 2 steps.

Height of counter: 125 cm Height of bar: 113 cm

Spaces reserved for wheelchair users: There are 3 spaces reserved for wheelchair users in the Stalls on the ground floor, which can be found on the ends of Rows 7, 8 and 9. These places are not marked with the ISA (International Symbol of Access), and the entire floor of the Stalls has an incline of 6.9%.

Adapted bathrooms No. of adapted toilets: 1 - unisex, it is not marked with the ISA symbol. On ground floor, accessible Door: Outward opening with a width of **77 cm**

Clear turning circle inside (diameter): Ø 150 cm

Toilet:

Height of seat: 40 cm Height of flush mechanism: 72 cm





	Fixed grab bar on the right hand side at a height of 70 cm
Fixed grab bar on the left hand side at a height of 70 cm	Distance between bars: 66 cm
Basin:	0
Height and clearance beneath the basin: 77 cm and 17 cm , with a pedestal	Tap: pressure tap
Height of the lower edge of the mirror: 90 cm	Height of bathroom fittings: 100 and 130 cm



ACCESSIBILITY - VISUALLY IMPAIRED

Information and Signs

Signs the same size: **yes**, average height of ≤ **175 cm** and a font size of ≥ **1.5 cm**

Lettering in a colour which contrasts with the background: **ves** and not in Braille



ACCESSIBILITY - HEARING IMPAIRED

A **subtitles screen** for works performed in foreign languages is not available, but depending on the work being performed, and the theatre company performing it, these may be provided.

Seats can be reserved for the deaf in the front row by prior arrangement.







🤋 NUEVO ALCALÁ THEATRE

- Calle de Jorge Juan, 62, on the corner of Calle de Alcalá 28013 Madrid
- **Telephone:** 91 435 34 03
- **Web:** www.teatroalcalamadrid.com
- Metro with lift: Goya

Metro without lift: Príncipe de Vergara

Bus: 15, 29, 30, 43, 69 and 146

ACCESS

- The theatre has **3** entrance doors with **2** steps, one of which is accessed via a ramp. All doors are located on the main façade of the building.
- The ramp is 1.50 m wide, 3.20 m long and with a non-recommended incline of 14%. On either side of the ramp are two rows of handrails at a height of 70 cm and 90 cm respectively. The ramp has a non-slip surface, and its ends are not indicated by a distinctively textured or contrastingly coloured floor surface.
- After each door is another with the same characteristics. They are all double, swing doors made of glass with an opening width of 1.25 m. They always remain open prior to the start of the performance.
- Billboards cover the first set of doors. The second set is marked with 2 horizontal strips in a non-contrasting colour.



ACCESSIBILITY - PHYSICALLY DISABLED

Box Office: Located in the theatre foyer, and can be reached via a wheel-chair accessible door equipped with a ramp. The direct route from the access door to the Box Office has 3 steps with a height of **18 cm**.

Height of counter: **115 cm** Cafe: there is none

Main Auditorium (A) (ground floor, accessible)

 There are 4 spaces reserved for wheelchair users, 2 on each side of the last row (Row 21) in the central section of the Orchestra Stalls. These spaces are clearly marked on the floor with the International Symbol of Access. The spaces are level and are 130 cm x 180 cm.

Secondary Auditorium (B) (lower ground floor, accessible via lift and ramp)

- The ramp is used to negotiate 3 steps, is carpeted and is 95 cm wide,
 2.16 m long and has a non-recommended incline of 24.9%.
- There are no spaces reserved for wheelchair users in this auditorium, which
 is used for special events and which uses different configurations of the
 space and its seating depending on the show being staged.

Lifts

No. of lifts: 1, connecting all floors

Levels -1 to 3

Route: accessible up to the door

Height of call buttons: 110 cm





Width of door: 78 cm	Width and depth of cab:					
	105 and 173 cm					
Height of the lift buttons: 90-130 cm	No handrail					
Adapted bathrooms	No. of adapted toilets: 1 - unisex					
On ground floor , next to cloakroom,	Door: Sliding door with a width of					
accessible	78 cm					
Clear turning circle inside (diameter):	Ø 150 cm					
Toilet:						
Height of seat: 40 cm	Height of flush mechanism: 75 cm					
Approach area: right hand side none,	Folding grab bar on the right hand					
left hand side 130 cm, front 140 cm	side at a height of 70-83 cm					
Folding grab bar on the left hand side	Distance between bars: 72 cm					
at a height of 70-83 cm						
Basin:	•					
Height and clearance beneath the	Tap: pressure tap					
basin: 75 cm and 50 cm						
Height of the lower edge of the mirror:	Height of bathroom fittings: 85 cm					
93 cm						
Cloakroom						
On ground floor, accessible. Height of	counter: 94 cm					



ACCESSIBILITY - VISUALLY IMPAIRED

Information and Signs						
Signs the same size: yes , average height of ≤ 175 cm and a font						
size of ≥ 1.5 cm						
	Text and symbols: not in relief					
trasts with the background: yes and not in Braille						
Lifts						
Cab with audio signals: no	Lift buttons in contrasting					
-	colour: yes					
Keypad with numbers in relief:	Keypad with numbers in Braille:					
yes	yes					



ACCESSIBILITY - HEARING IMPAIRED

A subtitles screen for works performed in foreign languages.								
Seats can be reserved for the deaf in the front row by prior arrangement.								
Service Lift	Service Lift							
	Emergency button with a light to							
direction of movement, both show that the emergency call has								
inside and outside the cab: yes been received: no								







REAL THEATRE

Plaza de Oriente s/n 28013 Madrid

Telephone: 91 516 06 06

Web: www.teatro-real.com

Metro with lift: Ópera, Sol

Bus: 3, 25, 39 and 148

Accessible parking: underground parking in Plaza de Oriente

ACCESS

- There are 3 accessible entrances for wheelchair users.
- The entranceway in Plaza de la Oriente is level, and has a revolving door which can be slowed down via button and which folds open to facilitate access for people with reduced mobility. It leads directly to a lobby. To get from here to the stalls, 3 stairways must first be negotiated, each of which has its own chair-
- The entranceway via Calle Carlos III is level, and has a revolving door of the same characteristics as the one mentioned earlier.
- The entranceway via Calle Felipe V has a stairway with **7** steps, next to which is a ramp that is 1.46 m wide, 11 m long and with a suitable incline of 6.9%. There is a handrail on either side. The ends of the ramp are not indicated by a distinctively textured or contrastingly coloured floor surface.



ACCESSIBILITY - PHYSICALLY DISABLED

	Cate: on floors 2 and 6, accessible
the main façade. Access is via 4 steps	via lift
which can be negotiated using	0
a chairlift	•
Height of counter: 95 cm	Height of bar: 113 cm
Spaces reserved for wheelchair use	rs: There are 12 spaces reserved for
wheelchair users: 4 in the Stalls, 2 in th	e Orchestra Boxes, 2 on the second tier
of the Circle, 2 on the third tier of the	e Circle, and 2 on the fourth tier of the
Circle. All these spaces have a compa	nion seat available. The routes leading
to the spaces are clearly marked with the	e International Symbol of Access (ISA).

No. of adapted toilets: 2, both unisex **Adapted bathrooms** On 2nd floor, accessible via lift Door: Inward opening with a width of

Clear turning circle inside (diameter): Ø 150 cm





Toilet: the fixed grab bar on the left hand side impedes transfer from the wheelchair to the toilet

Wheelchail to the tollet	
Height of seat: 40 cm	Height of flush mechanism: 80 cm
Approach area: right hand side none,	Fixed grab bar on the right hand side
left hand side 153 cm, front 90 cm	at a height of 74 cm
Fixed grab bar on the left hand side	Distance between bars: 77 cm
at a height of 74 cm	•
Basin:	0
Height and clearance beneath the	Tap: mixer tap
basin: 60 cm and 20 cm	0
Height of the lower edge of the mirror:	Height of bathroom fittings: 90 cm
90 cm	•
Service lift	No. of lifts: 6
Route: accessible up to the door	Height of call buttons: 130 cm
Width of door: 80 cm	Width and depth of cab:
	105 and 158 cm
Height of the lift buttons: 140-170 cm	There is no handrail



ACCESSIBILITY - VISUALLY IMPAIRED

Signs the same size: yes, average height of ≤ 190 cm and a font size of > 1.5 cm

SIZE OF E 1.3 CITE	
Lettering in a colour which contrasts with the background: yes	
Lifts	
Cab with audio signals: no	Lift buttons in contrasting colour: yes
Keypad with numbers in relief:	Keypad with numbers in Braille:

no



ves

Αs	ubtitles	screen for	or ۱	NC	rks	per	forn	ned	lin	fore	eign	lan	gua	ges.	
				-		•		_	_		_			_	

Seats can be reserved for the deaf in the front row by prior arrangement.

L	if	t	

Visual signs indicating the floor and Emergency button with a light to direction of movement, both show that the emergency call has inside and outside the cab: yes been received: no







RIALTO THEATRE

Gran Vía. 54 28013 Madrid

Telephone: 91 541 91 66

Metro with lift: Callao, Plaza de España

Bus: 1, 2, 44, 46, 74, 75, 133, 146, 147, 148 and

Accessible parking: parking in Plaza de Santa María Soledad Torres Acosta

ACCESS

- The accessible entrance is a side door on Calle de los Libreros. At the main entrance, there are 6 steps between it and the stalls.
- The alternative double door opens outwards, and each individual door is 73 cm wide. It is the auditorium's emergency exit, and is also used as access for people with reduced mobility (PRM).
- The floors are not on the same level, and these are negotiated via a portable ramp, 1.80 m wide, 70 cm long and with a non-recommended incline of 40%. It has no handrail.



ACCESSIBILITY - PHYSICALLY DISABLED

Box Office: on **ground floor**, next to Cafe: on **ground floor**, leading off the main entrance, where 3 steps rom the Stalls, access is via a portable ramp (described above) have to be negotiated Height of counter: 110 cm Height of bar: 130 cm Spaces reserved for wheel chair users: There are 2 spaces reserved for wheelchair users, which are not clearly indicated, at the ends of the first row on the ground floor. Access to these spaces is via an alternative entrance. **Adapted bathrooms** No. of adapted toilets: 2, both unisex On **ground floor**, leading off from the Door: Outward opening with a width Stalls, access is via a portable ramp of 84 cm

Clear turning circle inside (diameter): Ø 150 cm

(described above)

Height of seat: 40 cm Height of flush mechanism: 100 cm





	Folding grab bar on the right hand side at a height of 80 cm
No grab bar on the left hand side	•
Basin:	v 0
basin: 78 cm and 20 cm , with a pedestal	Tap: pressure tap
Height of the lower edge of the mirror: 80 cm	Height of bathroom fittings: 100 cm



ACCESSIBILITY - VISUALLY IMPAIRED

Information and Signs

Signs the same size: **yes**, average height of \leq 175 cm and a font size of \geq 1.5 cm

Lettering in a colour which contrasts with the background: **yes**Text and symbols: **not in relief**and **not in Braille**



ACCESSIBILITY - HEARING IMPAIRED

A subtitles screen for works performed in foreign languages.

Seats can be reserved for the deaf in the front row by prior arrangement.







DEL CANAL THEATRES

Calle de Cea Bermúdez, 1 28003 Madrid

Telephone: 91 308 99 99 **Fax:** 91 308 99 98

Web: www.teatrosdelcanal.org

Metro with lift: Canal

Buses: 3, 12, 37 and 149

Accessible parking: underground parking in Glo-

rieta de Bilbao

ACCESS TO THE RED HALL

- There is direct access to the Red Hall and cafe. In the entranceway, there are two sections of ramp. The first section is 1.25 m wide, 1.30 m long, with a suitable incline of 10.5%. The second section is 2.38 m wide, 11 m long, with a suitable incline of 3.5%. There is no handrail, and the ends of the ramp are not indicated by a distinctively textured or contrastingly coloured floor surface.
- Entry is via **3** double swing doors made of glass, each with a width of **80 cm**. The doors are marked with the theatre's logo in a non-contrasting colour.

ACCESS TO THE GREEN HALL

- Access is via a downward sloping ramp with a suitable incline of 6.9%. It is reasonably wide but does not have handrails. Its ends are not indicated by a distinctively textured or contrastingly coloured floor surface.
- Entry is through 2 double swing doors made of glass, each with a width of 80 cm. The doors are marked with the theatre's logo in a non-contrasting colour.

ACCESS TO THE TICKET OFFICE (SITUATED ON THE LEFT HAND SIDE OF THE ENTRANCE TO THE RED HALL)

■ The ticket office can be reached via 2 sets of double swing doors made of glass, each with a width of 1.10 m. The space between the doors is approximately 1.80 m, band both doors are marked with the theatre's logo in a noncontrasting colour.





ACCESSIBILITY - PHYSICALLY DISABLED

Box Office: on **ground floor**, accessible, located between the **2** rooms.

Cafe: on ground floor next to the Sala

Roja

Height of bar: 108 cm

Height of counter: 116 cm

Sala Roja (Red Auditorium):

The whole of Row 11 of the Orchestra Stalls can be reserved for wheelchair users, and is accessible by lift. There is always 1 reserved space at either end of Row 11 marked with the International Accessibility Symbol. Up to 32 of Row 11's seats can be dismantled by prior arrangement.

Sala Verde (Green Auditorium):

Wheelchair users can be accommodated at the ends of the rows of the Lower Circle. Up to **18 seats** can be dismantled by prior arrangement, and the spaces are accessible by lift. Up to **20** seats can be dismantled in the Upper Circle by prior arrangement to provide spaces for wheelchair users. These spaces are also accessible via lift.

Lift	No. of lifts: 4, two for each
Ent	auditorium, with similar
	characteristics and which connect all
	floors. The ground floor and 1st floor
	are also connected via an escalator.
Route: accessible up to the door	Height of call buttons: 97-105 cm
Width of door: 95 cm	: Width and depth of cab: 142-192 cm
Height of the lift buttons: 90-113 cm	Height of handrail: 80-90 cm
Adapted bathrooms	No. of adapted toilets: 6, one for each
	sex in the Sala Roja, the Sala Verde
	and the cafe
On ground floor , of all auditoriums	Door: Outward opening with a width
g	of 80 cm
Clear turning circle inside (diameter):	•
Toilet:	
Height of seat: 47 cm	Height of flush mechanism: 78 cm
Approach area: right hand side	Folding grab bar on the right hand
140 cm , left hand side none, front	side at a height of 63-77 cm
92 cm	olde at a floight of co 11 cm
Fixed grab bar on the left hand side	Distance between bars: 71 cm
at a height of 63-77 cm	Distance between bars. 71 cm
Basin: outside the cubicle	0
	Ton: proceure ton
Height and clearance beneath the	Tap: pressure tap
basin: 75 cm and 63 cm	Light of bother one fittings.
Height of the lower edge of the mirror:	, ,
80 cm	80-120 cm
Cloakroom:	

The Cloakroom is on the ground floor next to the Box Office, and is accessible to wheelchair users by way of a 2 section ramp 6.96 m and 6.09 m long, 1.20 m wide and with a manageable incline of 6.9%. There is a double handrail fixed at 70 cm and 90 cm from the floor. The ends of the ramp are not





indicated by a distinctively textured or contrastingly coloured floor surface. It is also possible to get directly to the Sala Roja (Red Auditorium) from the lobby.

Height of counter: 100 cm.





ACCESSIBILITY - VISUALLY IMPAIRED

Information and Signs Signs the same size: ves

Signs the same size: **yes**, average height of **50 - 175 cm** and a font size of **≥ 1.5 cm**

Lettering in a colour which contrasts with the background: yes and not in Braille

Lifts

Cab with audio signals: **yes**Lift buttons in contrasting colour: **yes**

Keypad with numbers in relief: Keypad with numbers in Braille: ves ves



ACCESSIBILITY - HEARING IMPAIRED

A subtitles screen for works performed in foreign languages or depending on the theme of the performance.

The auditoriums are not equipped with audio induction loops.

Seats can be reserved for the deaf in the front row by prior arrangement.

Lift

Visual signs indicating the floor and direction of movement, both inside and outside the cab: **yes**Emergency button with a light to show that the emergency call has been received: **no**











MONUMENTS	
1. San Francisco El Grande Basilica	255
2. Almudena Cathedral	258
3. San Antonio de los Alemanes Church	26
4. The Royal Palace	263
5. San Ildefonso Parish Church	
6. Las Ventas Bullring	269
7. Royal Botanical Gardens	
8 The Dehod Temple	274





SAN FRANCISCO EL GRANDE BASILICA

Plaza de San Francisco, 1 28005 Madrid

Telephone: 91 365 38 00

Times of services: October to June inclusive: normal days, 8:30 and 10:00. Saturdays and on the eve of Public holidays: 20:00.; Sundays: 8:30, 10:30, 11:30, 12:30, 13:30 and 20:00. From July to September: normal days, from 8:30 and 10:00. Saturdays and on the eve of Public holidays: 20:00; Sundays: 10:30, 11:30, 12:30 and 20:00. Free access to the Basilica.

Museum opening times: October to June inclusive: Tuesday to Friday from 10:30 to 13:00 and from 16:00 to 19:00; Saturdays from 10:30 to 13:00. From July to September inclusive: Tuesday to Friday, from 10:30 to 13:00 and from 16:00 to 19:30. Saturdays from 10:30 to 13:00. The museum is closed if there is a service.

Metro without lift: La Latina and Puerta de Toledo

Bus: 3, 60 and 148

This wonderful monastery was built in the 18th Century on the site of a pre-existing mediaeval Franciscan monastery. The circular central floor is presided over by one of the largest cupolas in the world, 58 m high and 33 m in diameter. Of particular note is the collection of paintings dating from the 17th, 18th and 19th Centuries, and especially the frescoes which adorn the cupola.

CUSTOMER SERVICE

- Guide dogs and assistance dogs are permitted.
- The Superior has knowledge of Spanish Sign Language (SSL).

GUIDED TOURS

- Guided tours take place at the times show above.
- Guided tours for people with disabilities can be organized with prior notice.

ACCESS

- At the entrance to the Basilica, there is 5 cm high step.
- Access is to the right hand side of the main facade via a wooden ramp which negotiates 5 steps, each 15 cm high. The ramp is 3.10 m long, 1.03 m wide and with a non-recommended incline of 28.6%.



- There are double, glass main doors at the entrance to the basilica, which are open during visiting hours (fully opened, if required). Each door is 88 cm wide.
- Access to the museum from the basilica is via the Sagrario Chapel, through aset of double wooden swing doors, each with a width of 59 cm. The guide normally opens the doors.
- On the tour, to access the museum visitors must go up a steep ramp, **50 cm** long, 1.42 m wide and with a 17% incline.



ACCESSIBILITY - PHYSICALLY DISABLED

The Basilica and its museum are on the ground floor. The only steps are those which lead to the altar, which is the highest point of the building's ground floor. The Basilica floor is circular, with the pews and chapels to the centre and the confession booths arrayed around the perimeter. The altar is in a straight line from the main entrance, at the other end of the building.

Other amenities	Location	Access	: Main characteristics
Information and souvenirs	On the ground floor, in the entrance hall	Accessible	0 0 0 0 0 0 0 0 0
Pews	Ground floor	Accessible	There is no specially reserved area for wheelchair user although they can position themselves in the corridors or on the ends of the pews
Altar	Mezzanine	Not accessible due to the 9 steps, 15 cm high, with no alternative ramp	The minister holding the service uses a wireless microphone to be able to give communion to people with reduced mobility who are not able to reach the altar.
Chapels	Ground floor, surrounding the central pews	Only chapels open to the public are accessible	All chapels have a 10 cm step, and for those that are accesses from the painting gallery, there is an access ramp, 90 cm long, 3.80 m wide and a suitable incline of 10.5 %
Confessional	Ground floor	Accessible via ramp described above	0 0 0 0 0 0 0

MADRID FOR ALL





SAN FRANCISCO EL GRANDE BASILICA



ACCESSIBILITY - VISUALLY IMPAIRED

Information and Signs in the museum

The paintings, canvasses and frescos have an explanatory note at a height of 110 cm; and with a letter size of 1.5 cm.

Lettering in a colour which con- Text and symbols: not in relief trasts with the background: yes and not in Braille



ACCESSIBILITY - HEARING IMPAIRED

Pews and confessional

Not equipped with a magnetic induction loop.





ALMUDENA CATHEDRAL AND MUSEUM

Plaza de la Almudena, s/n 28013 Madrid

Telephone: 91 559 28 74

Web: Museum: www.museocatedral.archimadrid.es
Cathedral: www.catedraldelaalmudena.es

Museum opening times: Monday to Saturday, from 10:00 to 14:00. Closed on religious holidays and during official cathedral services.

Cathedral opening times: Open every day from 9:00 to 20:00. July and August, from 10:00 to 14:00 and from 17:00 to 21:00.

Metro with lift: Sol Metro without lift: Ópera

Bus: 3, 6, 17, 18, 23, 25, 26, 31, 32, 39, 41, 46, 50, 65, 75, 138, 148, C1 and C2.

Accessible parking: Underground parking in Plaza de Oriente

Artistic value aside, this museum has used the artefacts therein to explain the Catholic liturgy from its origin, through its historical evolution to its present form today. Of particular note are the recently completed Chapter House and Sacristy by the renowned artist Father Marco Rupnik, S.J., who also designed the Redemptoris Mater Chapel, located in The Vatican. Those who so wish can finish off their tour by climbing to the top of the cupola.

VISITOR SERVICES

- Guide dogs and assistance dogs are permitted.
- None of the staff has any knowledge of Spanish Sign Language (SSL).

GUIDED TOURS

Guided tours for people with disabilities must be organized in coordination with the entity requesting the tour.

ACCESS

- The entrance is to the right hand side of the cathedral's main façade.
- In front of the entrance door is a ramp, 1.60 m wide, 1.05 m long and with a non-recommended incline of 21.1%.
- The double doors open inwards and has a clearance of **1.40 m**. It remains open during public opening times. From the entry vestibule, the ticket office is reached by descending a staircase over **1.60 m** wide, with **7** steps and a central handrail. Wheelchair users and those with reduced mobility are taken care of in the vestibule itself.

MADRID FOR ALL



ROUTE 02

■ After purchasing their tickets, visitors without reduced mobility must pass through a security scanner **65 cm** wide on the same floor as the ticket office.



ACCESSIBILITY - PHYSICALLY DISABLED

Ticket sales: in the museum foyer. Height of counter: **105 cm** Floor access:

- From the lobby, the first floor is reached by way of a staircase with 11 steps, with a handrail on one side. There is a stair lift, but it is not suitable for all types of wheelchair. There is an alternative accessible route through the cathedral.
- A ramp ≤ 5 m long, ≥ 1.2 m wide and with a non-recommended incline of 10.5% leads upwards after the stairs.
- To reach the lift which leads from the first floor to the third floor museum exhibition rooms, 3 steps have to be negotiated, although there is an alternative stair lift.
- The museum has 2 exhibition halls, each with a similar elevator which connects the third floor to the Cupola. The lifts are reserved for visitors with reduced mobility, and access to them is restricted: museum staff must be contacted before any visitor is permitted to use them.
- There is a ramp ≤ 6 m long and ≤ 6 m wide, with a non-recommended incline of 10.5%, opposite the lift which connects Exhibition Hall I to the Cupola.
- There is a ramp ≤ 6 m long and ≤ 6 m wide, with a suitable incline of 6.9%, opposite the lift which connects Exhibition Hall II to the Cupola.
- There is another lift connecting the third floor and the cathedral at the exit
 of the second exhibition hall.

Lifts No. 1	No. of lifts: 1, connecting floors 1
	and 3
Route: accessible via 2 chairlifts	Height of call buttons: 120 cm
Door width: 100 cm	Width and depth of cab:
	168 and 178 cm
Height of lift buttons: 110-128 cm	Height of handrail: 97 cm
Lifts No. 2	No. of lifts: 2, connecting floor 3
	and the Cupola
Route: accessible via ramp	Height of call buttons: 120 cm
Door width: 80 cm	: Width and depth of cab:
	97 and 127 cm
Height of lift buttons: 105-120 cm	Height of handrail: 96 cm
Lifts No. 3	No. of lifts: 1, connecting floor 3
	and the Cathedral
Route: accessible up to the door	: Height of call buttons: 120 cm
Door width: 100 cm	Width and depth of cab:
	: 167 and 167 cm
Height of lift buttons: 105-120 cm	Height of handrail: 96 cm





Other amenities	Location	Access	Main characteristics
Toilets	On 1 st floor	Accessible via stair lift	There are no specially adapted toilets for wheelchair users
Cathedral	Ground floor	Accessible via ramps	The Cathedral is accessible via ramp from Calle Bailén. The ramp is over 10 m long, with a suitable incline of 7% , but with no handrails. There is a slight step at each of the entranceways.



ACCESSIBILITY - VISUALLY IMPAIRED

Information and Signs	
There are no information brochur	es available at the museum or at
the exhibition	
Signs the same size: yes , average	ge height of ≥ 175 cm and a font
size of ≥ 1.5 cm	
Lettering in a colour which con-	Text and symbols: not in relief
trasts with the background: yes	and not in Braille
Lifts	0 0
Cab with audio signals: no	Lift buttons in contrasting
	colour: yes
Keypad with numbers in relief:	Keypad with numbers in Braille:
no	no



ACCESSIBILITY - HEARING IMPAIRED

Lifts

Visual signs indicating the floor and	Emergency button with a light to
direction of movement, both	show that the emergency call has
inside and outside the cab: yes	been received: no







SAN ANTONIO DE LOS ALEMANES CHURCH

Calle Puebla, 22 28004 Madrid El Refugio Fraternity Calle Corredera Baja de San Pablo, 16 28004 Madrid

Telephone: 91 522 00 70 / 91 522 37 74

Times of services: Monday to Saturday, 12:00 and 19:00. Sundays and public holidays, 11:00, and 12:00. Holy Rosary with the Adoration of Eucharist from Monday to Friday at 18:30. Closed for month of August

Metro with lift: Callao

Metro without lift: Tribunal and Gran Vía

Bus: 1, 2, 3, 5, 9, 15, 20, 40, 44, 46, 46, 51, 52, 53, 74, 75, 133, 146, 147, 148, 149, 150 and 202

Work on the construction of the current building began in 1624, as per the designs of the Jesuit Pedro Sanchez, although architect, Francisco Seseña, oversaw the actual building work, assisted by Juan Gómez de Mora, to whom the facade has been attributed. With its oval shape, San Antonio de los Alemanes is one of the city's most beautiful churches. The frescoes inside the church were painted by Lucas Jordán, Francisco Carreño, and Francisco Ricci. Of particular interest are the superb main altarpiece, which dates from to the middle of the eighteenth century, designed by architect, Miguel Fernandez, with sculptures by Francisco Gutierrez.

CUSTOMER SERVICE

- Guide dogs and assistance dogs are permitted.
- None of the staff has any knowledge of Spanish Sign Language (SSL).

GUIDED TOURS

■ Tours are led by official guides.

ACCESS

- The main entrance has a lip of 3 cm.
- Access is via a set of wooden double doors which must be fully opened in order to remove a crossbar (17 cm high) out of the way.
- These are then followed by 2 inward opening side doors which lead into the reception area. Each door is 1.10 m wide.
- The church is then accessed via 2 glass doors which remain open during public opening times.





ACCESSIBILITY - PHYSICALLY DISABLED

The parts of the church that can be visited are on the ground floor of the building. The floor plan is square, with 3 rows of pews and 2 central aisles, both of which are over 120 cm wide. A 19 cm step leads to the sacristy, where visitors can enjoy an exhibition of pictures as well as the frescos on the ceiling and on the inside of the Cupola.

Other amenities	Location	Access	Main characteristics
Pews	Ground floor	Accessible	There is no specially reserved area for wheelchair user although they can position themselves in the corridors or on the ends of the pews
Altar	Mezzanine	accessible due to 1 step 17 cm high,	The minister holding the service uses a wireless microphone to be able to give communion to people with reduced mobility who are not able to reach the altar
Confessional	Ground floor	Can not be approached from the front	90 cm



ACCESSIBILITY - VISUALLY IMPAIRED

Information and Signs in the museum

The paintings, canvasses and frescos have an explanatory note at a height of 130-150 cm; and with a letter size of 3-9 cm.

Lettering in a colour which con- Text and symbols: not in relief trasts with the background: ves and not in Braille




ACCESSIBILITY - HEARING IMPAIRED

Pews and confessional

Not equipped with a magnetic induction loop.







THE ROYAL PALACE

Calle de Bailén, s/n 28071 Madrid

Telephone: 91 454 88 00

(III) Web: www.patrimonionacional.es

Opening times: October to March 10:00 - 18:00. April to September 10:00 - 20:00. Ticket counter close one hour prior to the doors closing. There are no specific closing day although the palace is closed to the public during official

Metro with lift: Sol Metro without lift: Ópera

Bus: 3, 6, 17, 18, 23, 25, 26, 31, 32, 39, 41, 46, 50, 65, 75, 138, 148, C1 and C2.

Accessible parking: Underground parking in Plaza de Oriente

The palace of Felipe V, first monarch of the Bourbon dynasty, was built on top of the ruins of the ancient Alcazar de los Austrias, which was devastated by fire on Christmas in 1734. This treasured heritage equates to that of other great European palaces, with its collections of tapestries, clocks, lamps, paintings and even Stradivarius violins. A major part of a tour of the palace is the Royal Armoury, with more than 2,000 artefacts; most of these were made more for tournaments than warfare, and have been conserved by the Spanish monarchy from the 13th Century onwards. From Plaza de la Armería, visitors can admire the impressive expanse of greenery, which stretches from the Casa de Campo, the former royal hunting grounds, to the foothills of the Sierra de Guadarrama.

CUSTOMER SERVICE

- Guide dogs and assistance dogs are permitted.
- Wheelchairs are available for use by visitors.

GUIDED TOURS

Video signing guides available free of charge to the hard of hearing.

ACCESS

- The 2 entrances to the palace are accessible by wheelchair users.
- The Calle Bailén entrance is level. The door remains open during public opening hours and is over 80 cm wide. Visitors then have to pass through a 75 cm wide control point with scanner. This entrance leads directly to the patio of the palace.



■ The entrance to Plaza de la Almudena has a step which can be navigated via a fixed ramp. The ramp is 1.06 m long, 1.60 m wide and has an incline of 15.5%. There is an automatic sliding glass door. It is 1.60 m wide and is marked with the emblem of the palace in a non-contrasting colour. Using this entrance also requires visitors to pass through a control point (75 cm wide) with a scanner. This entrance leads directly to the gift shop.



ACCESSIBILITY - PHYSICALLY DISABLED

Ticket sales: at the Calle Bailén entrance. Height of counter: **85.5 cm** Ticket sales: at the Plaza de la Almudena entrance. Height of counter: **100 cm** Floor access:

- A ramp, 1.75 m wide, 2.60 m long and with a suitable incline of 7.1% leads to the Palace Courtyard from the gift shop. The ramp has a protective baseboard on both sides, but there is no handrail.
- A ramp, 1.5 m wide, 6.6 m long and with a non-recommended incline of 9.5% is used to enter and exit the Real Farmacia (Royal Pharmacy). The ramp has a protective baseboard on both sides and a handrail on one side.
- A ramp, 1.5 m wide, 5.8 m long and with a suitable incline of 8.0% is used
 to enter and exit the exhibition halls of the Armería (Armoury). The ramp
 has a protective baseboard on both sides and a handrail on one side.
- The route to the Salones Oficiales (State Rooms) from the courtyard is flat and level. To reach the first floor, which is open to the public, wheelchair users are accompanied along an alternative accessible route by a member of the palace staff. This route makes use of a lift located in a part of the palace which is reserved for members of staff only. A 2 section ramp, 1.5 m wide, leads to the lift. The first section is 6.5 m long with a non-recommended incline of 9.3%, and the second section is 2.2 m long with a non-recommended incline of 11.5%.

No. of lifts: 1, connecting floors 0
and -1
Height of call buttons: 100 cm
Width and depth of cab:
96 and 130 cm
Height of handrail: 90 cm
No. of lifts: 1, connecting floors 0
and 1
Height of call buttons: 100 cm
Width and depth of cab:
177 and 130 cm
Height of handrail: 90 cm
No. of lifts: 2, connecting floors 0
and 1
Height of call buttons: 100 cm





Height of lift buttons: 100-110 cm Bathrooms: There are 2 specially adapted cubicles which are clearly marked with the ISA (International Symbol of Access), one for men, one for women. They are accessible and are located on the ground floor, next to the souvenir shop and the other toilets. Door: opens inwards with a width of 77 cm Toilet: Seat height: 45 cm Width of approach: right hand side 140 cm, front ≥ 120 cm Fixed grab bar on the left hand side at a height of 86 cm Basin: Height of the lower edge of the mirror: Height of bathroom fittings: 120 cm Height of bathroom fittings: 120 cm	Door width: 100 cm	Width and depth of cab: 110 and 130 cm
with the ISA (International Symbol of Access), one for men, one for women. They are accessible and are located on the ground floor, next to the souvenir shop and the other toilets. Door: opens inwards with a width of 77 cm Toilet: Seat height: 45 cm Width of approach: right hand side 140 cm, front ≥ 120 cm Fixed grab bar on the left hand side at a height of 86 cm Basin: Height and clearance beneath the basin: 70 cm (adjustable) and 60 cm Height of bathroom fittings: 120 cm	Height of lift buttons: 100-110 cm	Height of handrail: 90 cm
They are accessible and are located on the ground floor, next to the souvenir shop and the other toilets. Door: opens inwards with a width of 77 cm		
shop and the other toilets. Door: opens inwards with a width of 77 cm Toilet: Seat height: 45 cm Width of approach: right hand side 140 cm, front ≥ 120 cm Fixed grab bar on the left hand side at a height of 86 cm Basin: Height of the lower edge of the mirror: Height of bathroom fittings: 120 cm Clear turning circle inside (diameter): Ø 150 cm Flush flush mechanism: 100 cm Folding grab bar on the right hand side: 86 and 70 cm Distance between bars: 80 cm Tap: mixer tap		
Door: opens inwards with a width of 77 cm Ø 150 cm Toilet: Seat height: 45 cm Height of flush mechanism: 100 cm Width of approach: right hand side 140 cm, front ≥ 120 cm Fixed grab bar on the left hand side at a height of 86 cm Basin: Height and clearance beneath the basin: 70 cm (adjustable) and 60 cm Height of the lower edge of the mirror: Height of bathroom fittings: 120 cm		in the ground floor, next to the souvenir
77 cm Toilet: Seat height: 45 cm Width of approach: right hand side 140 cm, front ≥ 120 cm Fixed grab bar on the left hand side at a height of 86 cm Basin: Height and clearance beneath the basin: 70 cm (adjustable) and 60 cm Height of the lower edge of the mirror: Height of bathroom fittings: 120 cm		Clear turning circle inside (diameter):
Seat height: 45 cm Width of approach: right hand side 140 cm, front ≥ 120 cm Fixed grab bar on the left hand side at a height of 86 cm Basin: Height and clearance beneath the basin: 70 cm (adjustable) and 60 cm Height of the lower edge of the mirror: Height of flush mechanism: 100 cm Folding grab bar on the right hand side: 86 and 70 cm Distance between bars: 80 cm Tap: mixer tap Tap: mixer tap	•	
Width of approach: right hand side 140 cm, front ≥ 120 cm Fixed grab bar on the left hand side at a height of 86 cm Basin: Height and clearance beneath the basin: 70 cm (adjustable) and 60 cm Height of the lower edge of the mirror: Height of bathroom fittings: 120 cm	Toilet:	0 0
140 cm, front ≥ 120 cm side: 86 and 70 cm Fixed grab bar on the left hand side at a height of 86 cm Distance between bars: 80 cm Basin: Tap: mixer tap Height and clearance beneath the basin: 70 cm (adjustable) and 60 cm Height of the lower edge of the mirror: Height of bathroom fittings: 120 cm	Seat height: 45 cm	Height of flush mechanism: 100 cm
Fixed grab bar on the left hand side at a height of 86 cm Basin: Height and clearance beneath the basin: 70 cm (adjustable) and 60 cm Height of the lower edge of the mirror: Height of bathroom fittings: 120 cm		Folding grab bar on the right hand
at a height of 86 cm Basin: Height and clearance beneath the basin: 70 cm (adjustable) and 60 cm Height of the lower edge of the mirror: Height of bathroom fittings: 120 cm	140 cm , front ≥ 120 cm	side: 86 and 70 cm
Height and clearance beneath the basin: 70 cm (adjustable) and 60 cm Height of the lower edge of the mirror: Height of bathroom fittings: 120 cm	Fixed grab bar on the left hand side	Distance between bars: 80 cm
Height and clearance beneath the basin: 70 cm (adjustable) and 60 cm Height of the lower edge of the mirror: Height of bathroom fittings: 120 cm	at a height of 86 cm	
basin: 70 cm (adjustable) and 60 cm Height of the lower edge of the mirror: Height of bathroom fittings: 120 cm	Basin:	
Height of the lower edge of the mirror: Height of bathroom fittings: 120 cm	0	
110 cm		Height of bathroom fittings: 120 cm
110 0111	110 cm	

Other amenities	Location	Access	Main characteristics
Cloakroom (next to the shop)	Ground floor	Accessible	Lockers at a suitable height for wheelchair users
Souvenir shop	Ground floor	Accessible	0 0 0 0
Cafe (above the souvenir shop)		via lift	Height of the bar not suitable for wheelchair users. Rectangular tables with a central leg. Height of tables: 85.5 cm





ACCESSIBILITY - VISUALLY IMPAIRED

Signs

Visitors are provided a brochure which shows the different floors of the Palace, services available in each of the different exhibition areas

Signs the same size: **yes**, average height of ≥ **175 cm** and a font size of ≥ **1.5 cm**

Lettering in a colour which contrasts with the background: **yes**Text and symbols: **not in relief**and **not in Braille**

Lifts

Lifts to the Armoury Exhibition rooms

Cab with audio signals: **no**Lift buttons in contrasting colour: **yes**

Keypad with numbers in relief: Keypad with numbers in Braille:

Lifts to the Sate Rooms. An old lift in which visitors are always accompanied

Cab with audio signals: **no**Lift buttons in contrasting colour: **no**

Keypad with numbers in relief: Keypad with numbers in Braille: **no**

Panoramic lift serving the cafe-bar

Cab with audio signals: **no**Lift buttons in contrasting colour: **no**

Keypad with numbers in relief: Keypad with numbers in Braille:

yes yes



ACCESSIBILITY - HEARING IMPAIRED

Lifts

Visual signs indicating the floor and	Emergency button with a light to
direction of movement, both	show that the emergency call has
inside and outside the cab: yes	been received: no





SAN ILDEFONSO PARISH CHURCH





SAN ILDEFONSO PARISH CHURCH

Calle de Colón, 16 28004 Madrid

Telephone: 91 522 08 60

Web: http://www.terra.es/personal/psildef/

Times of services: From October 1 to June 30: Sundays and Public holidays: 10:00, 11:00, 12:30, 14:00 and 19:00, weekdays: 9:00, 11:00, 12:00, 19:00 and 20:00. From July 1 to September 30: Sundays and Public holidays: 10:00, 11:00, 12:30 and 20:00, weekdays: 9:00, 11:00 and 20:00.

Metro without lift: Tribunal, Chueca, Gran Vía.

Bus: 1, 2, 3, 37, 40, 44, 46, 74, 75, 133, 146, 147, 148, 149 and 202

The church is modest in its design, and was built over a triple nave basilica demolished in 1809 during the invasion by the French. In 1827, architect Juan Antonio Cuervo rebuilt it in the form of a Greek cross, with chapels which extended the 3 naves, and a vaulted ceiling with lunettes. In 1836 it became an independent parish church. The church has been subjected to fire damage and restoration work over the years; first after the fire of 1832, which required a new façade to be built. In more recent times, the church was almost destroyed during the Civil War, and was rebuilt in the 1950s.

CUSTOMER SERVICE

- Guide dogs and assistance dogs are permitted.
- None of the staff has any knowledge of Spanish Sign Language (SSL).

GUIDED TOURS

■ Tours are led by official guides.

ACCESS

- The main entrance has 2 steps, each 19 cm high. There is an alternative access route to the left hand side of the building.
- The alternative entrance has a ramp, 1.90 m long, 2 m wide and with a suitable incline of 10.5%. There is a double door, made of wood, that opens inwards. Each door has a width of 77 cm.
- This is followed by a door, **82 cm** wide, which leads into the church. The rest of the route is level.





ACCESSIBILITY - PHYSICALLY DISABLED

All parts of the church that can be visited are on the ground floor of the building. The church has 3 naves, the central one of which has 2 rows of pews and a central aisle with a width of over **120 cm**.

Other amenities	Location	Access	Main characteristics
Pews	Ground floor	Accessible	There is no specially reserved area for wheelchair user although they can position themselves in the corridors or on the ends of the pews
Altar	Mezzanine	Not accessible due to the 3 steps, 19 cm high, with no alternative ramp	The minister holding the service uses a wireless microphone to be able to give communion to people with reduced mobility who are not able to reach the altar.
Confessional	Ground floor	Can not be approached from the front	The height of the counter is 90 cm
Parish Offices	Ground floor, accessed from the outside	*	There is a door-bell at a height of 164 cm



ACCESSIBILITY - VISUALLY IMPAIRED

Information and Signs in the museum

There are signs indicating the location and direction of the different amenities at a height of **150-170** cm; and with a letter size of **1-1.5** cm.

Lettering in a colour which contrasts with the background: **yes**Text and symbols: **not in relief**and **not in Braille**



ACCESSIBILITY - HEARING IMPAIRED

Pews and confessional

Not equipped with a magnetic induction loop.







LAS VENTAS BULLRING



LAS VENTAS BULLRING

Calle de Alcalá, 237 28028 Madrid

Telephone: 91 356 22 00

Web: www.las-ventas.com

Opening times: open during events and during the bull-fighting season, from 10:00 to 14:00 and from 16:00 to 19:00.

Metro without lift: Ventas

Bus: 12, 21, 38, 53, 74, 106, 110, 146 and 210.

Accessible parking: outdoor parking (its own)

Spain's most important bullring is built in a neo-mudejar style, and holds 25,000 people. Opened in 1931, it is the work of the architects José Espeliú and Muñoz Monasterio. Bullfights (known locally as 'corridas') are held every Sunday from March to October, with the highlight of the season being the Feria de San Isidro, which takes place during May and part of June. The bullring is home to the *Museo Taurino* (Bullfighting Museum), a testament to stellar moments in the history of bullfighting.

CUSTOMER SERVICE

- Guide dogs and assistance dogs are permitted.
- None of the staff has any knowledge of Spanish Sign Language (SSL).
- Tickets for bullfight festivals can be acquired by telephoning (+34) 902 15 00 25 or by visiting www.taquillatoros.com. Tickets can be collected from the two pickup points in the arcades of the bullring, to the left of the ticket offices.

GUIDED TOURS

- **Taurotour:** Tours begin every **30 minutes** between 10:30 and 13.30, from Tuesday to Sunday. Tours are in Spanish and English, and last approximately 40 minutes.
- Tours with a **SSL** interpreter can be pre-booked. For more information, call 91 556 92 37.

ACCESS

- The bullring has **18** entranceways, the main one of which is called the Puerta Grande (Main Gate). To the rear of the building are the *Puerta de Cuadrillas*, *Puerta de Arrastre* and just next to it, *Puerta de Autoridades*. People with reduced mobility can access the lifts from the street via the *Puerta de Autoridades*, and gate before that that leads onto the *Patio de Cuadrillas*.
- It is not possible to tour the whole bullring from the ground floor, as the bull pens are situated between the **second** and **third** rows of front seats.
- During concerts, people with reduced mobility enter by the first row of front seats, and use an elevator to reach the second level, where there is reserved seating in section **six**.

268





side: **86-50 cm**

no mirror

ACCESSIBILITY - PHYSICALLY DISABLED

Ticket sales for bullfights and guided tours: located on either side of the main gate at a height of **114-130 cm**

Floor access: All floors of the building are connected by stairs and lifts. There are 6 lifts: 2 in section 1, another 2 in section 4, and 2 facing sections 7 and 8. All lifts share the same characteristics.

Lifts	No. of lifts: 6
Route: accessible up to the door	Height of call buttons: 120 cm
Door width: 80 cm	Width and depth of cab:
	142 and 126 cm
Height of lift buttons: 107-134 cm	Height of handrail: 90 cm

Bathrooms: In section **5**, ground floor, there are **2** women's cubicles and **1** men's cubicle all of which are adapted for wheelchair users. On the **2**nd **floor**, next to section **8**, there is one unisex cubicle, keys for which must be requested from cleaning staff, who will stay guard. None of them are marked with the **ISA** (International Symbol of Access) logo.

	ISA (International Symbol of Access) logo.				
	Door: opens outwards with a width of	Clear turning circle inside (diameter):			
	94 cm	Ø 150 cm			
ĺ	Toilet:	0			
	Seat height: 40 cm	Height of flush mechanism: 100 cm			
		Folding grab bar on the left hand			
	100 cm, left hand side 70 cm, front	side: 62-82 cm			
	120 cm	0 0			
ĺ	Fixed grab bar on the right hand side	Distance between bars: 78 cm			
	at a height of 62-82 cm	0 0 0			
ĺ	Basin:	•			
	Folding grab bar on the right hand	Tap: mixer tap			

no fittings

Height of the lower edge of the mirror: Height of bathroom fittings:

MADRID FOR ALL







LAS VENTAS BULLBING

Other amenities	Location	Access	Main characteristics
Areas reserved for people with reduced mobility	Terraces and in upper tiers 4 , 5 and 6		This requires the use of a ramp, 3.10 cm long, 1.94 m wide, with an incline of 11%. There is a specially reserved are for wheelchair users 1.64 cm x 3.30 cm
Souvenir shop	Ground floor, section 5	An 8 cm step	Access via the <i>Patio de Caballos</i> or Horses Courtyard
Antonio Chenel (Antoñete) Room	Ground floor, section 4	Accessible	Access via the <i>Patio de Caballos</i> or Horses Courtyard
Antonio Bienvenida Room	Ground floor, section 4	Two 19 cm steps	Access via the <i>Patio de Caballos</i> or Horses Courtyard
Outdoor parking Toros	Next to the Plaza de		There are 10 spaces reserved for people with reduced mobility, clearly marked on the ground with the ISA (International Symbol of Access) logo



ACCESSIBILITY - VISUALLY IMPAIRED

Information and Signs

Signs the same size: yes, average height of ≤ 200 cm and a large font size.

Lettering in a colour which contrasts with the background: yes	
ALifts	0
Cab with audio signals: yes	Lift buttons in contrasting
	colour: yes
Keypad with numbers in relief:	Keypad with numbers in Braille:
yes, in bas-relief	no



ACCESSIBILITY - HEARING IMPAIRED

Setun

Technical assistance for sound, Spanish Sign Language (SSL) interpreters, magnetic induction loops, medical services... are hired by the organisers of each event.


Lifts

Visual signs indicating the floor and	Emergency button with a light to
direction of movement, both	show that the emergency call has
inside and outside the cab: yes	been received: yes

2/0____







ROYAL BOTANICAL GARDENS

National Scientific Research Council Plaza de Murillo, 2 28014 Madrid

Telephone: 91 420 30 17

Web: www.rjb.csic.es

Opening times: open every day except Christmas Day and New Year's Day. November to February, from 10:00 to 18:00. March and October, from 10:00 to 19:00. April and September, from 10:00 to 20:00. May to August, from 10:00 to 21:00.

Metro with lift: Atocha Renfe

Bus: 10, 14, 19, 24, 26, 27, 32, 34, 45, 57, 140 and Circular

Accessible parking: Underground parking in Plaza Sánchez Bustillo

Located next to the Prado Museum, it was commissioned by Carlos III in 1781 designed by architect, Juan de Vilanueva, and botanist, Gómez Ortega. The garden covers some 8 hectares, and is divided into 3 terraces. The 2 lower terraces (Terraza de los Cuadrados and Terraza de las Escuelas Botanicas) are laid out in a Neoclassical style, and the upper terrace (Terraza del Plano de la Flor) in a Romantic style. Other highlights are the greenhouses, the Villanueva Pavilion, Linnaeus' Pond and the Laboratory and Research Building. The gardens are enclosed by a magnificent iron gate with 2 gates: Puerta de Murillo and Puerta del Rey, both of which were designed by Villanueva.

CUSTOMER SERVICE

- Guide dogs and assistance dogs are permitted.
- None of the staff has any knowledge of Spanish Sign Language (SSL).

GUIDED TOURS

- Public guided tours are available to the public every day throughout the year at 10:00, 12:00 and 16:00. From May to August, there is an additional tour at 18:00 (maximum **20** persons).
- Guided tours for the visually impaired are available as part of an initiative to make the gardens accessible to everyone: learning about plants through touch and smell is a great way to discover the world of botany.
- Guided tours with an SSL interpreter can be pre-booked.
- There is an extensive program of tours and workshops for schools and family groups, which can be downloaded from the web site.
- All guided tours and organized activities must be pre-booked by telephoning 91 420 04 38, on work days between 09:00 and 14:00. For more information, visit culturacientifica@rjb.csic.es



ROUTE 01

ACCESS

- The entranceway is level, and the plaza and access to the gardens are paved.
- Access is through a wrought iron gate which remains open during public opening hours and is over **2 m** wide.
- After buying tickets, visitors must pass through a check point, **85 cm** wide, before entering the gardens.



ACCESSIBILITY - PHYSICALLY DISABLED

Ticket sales and information: at the entrance, height of counter **116 cm**

Floor access: the garden's paths are made from compacted earth, and vary in width between 3 m and 5 m. Stairs and concrete ramps connect the different levels of the garden, with every step having an alternative ramp. The ramps are of differing lengths and widths, and their inclines vary between 7% and 30%. None of them have handrails. All pathways have benches where visitors can rest.

Bathrooms: there are 3 toilets for wheelchair users (marked with the International Symbol of Access (ISA), 2 in the ladies' and gentlemen's toilets at the Villanueva Pavilion, and another in the ladies' toilets at the Graells Greenhouse. The toilets at the Villanueva Pavilion are accessed by descending a ramp, the 2 sections of which form a right angle. The first section is 1.2 m wide, 1.1 m long and has an incline of 12.4%. The second section is 1.2 m wide, 3.4 m long and has an incline of 9.3%. The landing between the 2 sections measures 1.2 m x 1.2 m. There is no handrail.

Door: opens inwards with a width of Clear turning circle inside (diameter): **80 cm** Ø **136 cm**

Toilet: the fixed grab bar on the left hand side hinders any side approach

by wheelchair users	
Seat height: 45 cm	Height of flush mechanism: 50 cm
	Fixed grab bar on the right hand side:
,,	77 cm
≥ 150 cm	•
	Distance between bars: 73 cm
at a height of 75 cm	
Basin: located outside the cubicle	
Height and clearance beneath the	Tap: pressure tap
basin: 60 cm and 47 cm	0
Height of the lower edge of the mirror:	Height of bathroom fittings:
90 cm	110-120 cm

Auditorium: located behind the Villanueva Pavilion. Wheelchair access is via the Paseo de los Olivos (Olive Tree Walk). There is a **5 cm** step at the entran-

The furniture in the auditorium is fixed to the ground, so wheelchair users can only be accommodated in front of the first row or in the aisles.

To access the stage, there is a **22 cm** step which can be navigated using a portable ramp.

There is a toilet adapted for wheelchair users opposite the entrance to the auditorium.



	II.	VII.	U	IA	U	IVI	A	



Other amenities	Location	Access	Main characteristics
Bookstore / shop	Ground floor, next to the main entrance	Accessible, level floors	
Villanueva Pavilion	Behind the gardens, at the end of the Paseo de Carlos III	From the garden, accessible via a ramp	There is a 17 cm step at the main entrance, although the side entrances, without a step, can also be used. The main door is an automatic sliding door with a width of 120 cm. The doors to the side entrances are swing doors. All doors are made of glass, and only the main entrance door is marked with horizontal strips in a contrasting colour. Inside, to access the second hall, there are two 17 cm steps.
Graells Greenhouse and Exhibition Greenhouse		From the garden, accessible via a ramp	Visitors must access both green- houses via the Exhibition Green- house as there are steps at the entry to the Graells Greenhouse. The ramp is 6 m long, 2.30 m wide and a suitable incline of 10.2%
Bonsai Collection	Upper terrace (Terraza de los Laureles)	Accessible via the Paseo de los Olivos	It is quite a long path (≥ 50 m) with an incline of 12 %.



ACCESSIBILITY - VISUALLY IMPAIRED

Information and Signs

Visitors are provided an information brochure with plan of the garden and the difference services available. Throughout the garden, there are signs to indicated the route, the services and the location of the different gardens.

Signs the same size: **yes**, average height of **100-200 cm** and a font size of ≥ **1.5 cm**

Lettering in a colour which contrasts with the background: **yes**Text and symbols: **not in relief**and **not in Braille**



ACCESSIBILITY - HEARING IMPAIRED

Auditorium

There is no magnetic induction loop.



ROUTE **07**



THE DEBOD TEMPLE

Calle de Ferraz, 1 28008 Madrid

Telephone: 91 366 74 15

Web: www.egiptomania.es www.esmadrid.com

Opening times: Tuesday to Friday (1 April to 30 September), from 10:00 to 14:00 and from 18.00 to 20:00 and from 9:45 to 13:45 and 16:15 to 18:15 (1 October to 31 March). Saturday, Sunday and public holidays from 10:00 to 14:00. Closed Mondays as well as 25 December, 6 January and 1 May. Last entry 15 minutes prior to close

Metro with lift: Ventura Rodriguez, Line 3 and Plaza de España, Lines 2, 3 and 10

Bus: 25, 33, 39, 46, 74, 75 and 148

Accessible Parking: Plaza de España underground parking

GENERAL INFORMATION

- An Egyptian temple donated to Spain in 1968 to thank Spanish assistance with the saving of the Abu Simbel Temples. Construction began in the 2nd Century B.C. and continued through to the Roman era (1st and 2nd Centuries A.D.).
- The temple comprises two floors of exhibition space (ground floor and 1st floor) as well as a lower ground floor (floor -1) which is used to host educational workshops (prior reservation required).
- PRM visitors are not able to move between the different floors of the exhibition spaces as there is no alternative route to the stairs and to access the different chapels and exhibition rooms, there are a series of individual **5 cm** steps.
- The lower ground floor is not accessible either as there is no alternative route to the stairs.

CUSTOMER SERVICE

- None of the staff has any knowledge of Spanish Sign Language (SSL).
- Assistance dogs are permitted.
- There is no emergency evacuation plan in place that takes into account individuals with disabilities.



GUIDED TOURS

■ There are no guided tour programmes that cater to people with disabilities.

ACCESS

- The temple-museum is located within the Templo de Debod Gardens, which are themselves, part of the Parque del Oeste. Access to the park is level with the floor with a clearance width of 1.50 m.
- The main entrance to the temple comprises a series of eight different 16 cm steps with no alternative accessible route.
- There is an automatic sliding glass door with a clearance width of **1.80 m**. It is marked with the coat of arms of Madrid but not in a contrasting colour.
- Just before the door there is a 11 cm step.
- Once inside, there is an accessible route that takes visitors straight to the reception and help desk.



ACCESSIBILITY - PHYSICALLY DISABLED

Information desk: height of the counter: 102 cm but does not allow for wheelchair users to approach from the front.

Exhibition Rooms

The temple-museum exhibition rooms are located on the ground and first floors. The exhibition rooms or chapels on the ground floor can be accessed by navigating a 5 cm or 6 cm step, and on the first floor, they are not accessible as there is no alternative route to the stairs

as there is no alternative route to the stairs.			
Access: no door	Clearance width: between 72 cm		
	and 78 cm		
Differences in level: one step	Width of clearance route: Min.		
	120 cm		
Type of floor: stone floor, uniform	Rest area with benches: no		
and non-slip			
Height of models and horizontal	Height of computers and interactive		
display cases: 80 cm – 77 cm	screens: 104 cm		
Approach area for wheelchair users:	Height, depth and width of approach		
front area: 65 cm, 60 cm and 130 cm			
Comments: the clearance width for the passages between chapels and exhi-			
bition spaces are between 72 cm and 104 cm			



Audiovisual room

to a 6 cm step

ROUTE

A chapel located on the ground floor - "Capilla Norte" - Not accessible due

Type of floor: stone floor, uniform and Type of chairs: none non-slip

No. of spaces reserved for PRMs: 0 Reserved spaces clearly marked with the ISA: none

Comments: the audiovisual room is not equipped with a magnetic induction loop and the documentaries consist of images and sound.

Other amenities	Location	Access	Main characteristics
Educational Workshops	Lower ground floor (-1) accessed from outside at the back of the temple	Not accessible due to the stairs	Clearance width: Ø 150 cm. The ground is paved and uniform as is the rest of the complex. There are no spaces reserved for PRMs nor is there a magnetic induction loop. There are two toilets, neither of which is adapted to the needs of PRMs. Furniture: Height of table: 73 cm Height under table: 70 cm Width under table: 150 cm Depth under table: 80 cm
Communal WC	Lower ground floor	Not accessible	There are no adapted cubicles. The toilets are only for the use of
***	(-1)	due to the	those taking part in the
		stairs	workshops



ACCESSIBILITY - VISUALLY IMPAIRED

Exhibition rooms

Location and routes: The temple-museum exhibition rooms / chapels on the ground floor can be accessed by navigating a 5 cm or 6 cm step. To access those of the first floor, visitors must climb the stairs and these do not have a distinctively textured and contrastingly coloured strip to warn of the change in gradient, not is there a handrail.

Doors in a contrasting colour:	Changes in level: a step
none	•
Type of floor: stone floor, uniforn	
and non-slip	does not produce glare






Free of projecting elements: yes Models or plans in relief, with information in Braille: no Interactive elements accessible for visually impaired visitors: no **Descriptive panels** Backing material: matt Lettering in a colour which contrasts with the background: yes Easy to read font: yes Size of the lettering: 2 cm Comments: Most signs have additional lighting **Audiovisual room** Location: North Chapel No accessible due to the 6 cm (Capilla Norte) located on the step ground floor next to the help desk Type of floor: horizontal stone Type of chairs: none floor, uniform and non-slip Video with narrative and music Images and sound with audio-description: **no** Information and signs Visitors are provided an information brochure that describes the different floors of the museum, the services available in each one and the corresponding exhibitions. It is available in different lanquages. Signs the same size: yes, average height of **80 cm** and a font size of 2 cm Lettering in a colour which Text and symbols: not in relief contrasts with the background: and not in Braille ves **Main stairs** Edge of stairs marked with a Side protection skirting board of non-slip strip in a contrasting 12 cm on both sides: ves colour: **no** Steps have a riser: yes All steps are the same height: ves Steps have nosing: yes The space under the stairs is Handrail on either side: no blocked off: none Distinctively textured and contrastingly coloured strip at the top and bottom of the stairs: no Comments: clearance width of the stairs is 66 cm **Emergency System** Audible alarm system in place in case of emergency: yes

278 MADRID FOR ALL











CONGRESS AND TRADE FAIR FACILITIES 279

1. CentroCentro. Palacio de Cibeles	281
2. IFEMA-Madrid Trade Fair	289
3. Madrid Arena	293
4. Madrid Caja Mágica	296
5. Palacio de Cristal	299
6. Palacio de Deportes	302
7. Palacio Municipal de Congresos (Campo de las Naciones)	305





CENTROCENTRO. PALACIO DE CIBELES





CENTROCENTRO, PALACIO DE CIBELES

- Plaza de Cibeles, 1 28014 Madrid
- **Telephone:** 91 529 82 10
- Web: www.centrocentro.org
- Opening times: Tuesday to Sunday and public holidays, from 10:00 to 20:00 Closed Monday and 1 May.
- Metro with lift: Atocha Renfe, Line 1
 Metro without lift: Banco de España, Line 2
- **Bus:** 1, 2, 5, 9, 10, 14, 15, 20, 27, 34, 37, 45, 51, 52, 53, 74, 146, 150, 202 and 203
- Accessible parking: Underground parking at Plaza de Cibeles Recoletos.

GENERAL INFORMATION

- A place for contemplation, with the most avant-garde cultural and citizen participation activities and the creative management of public spaces, which deals with sustainability, and intelligent and effective and models of cohabitation, amongst others, via platforms for debate as well as artistic and entrepreneurial exploration.
- The building comprises exhibition rooms, venues for events and conferences, social get-togethers, a panoramic viewing platform and two restaurants: cafeteria and restaurant terrace.
- Visitors can get from one floor to another via lifts, stair lifts and stairs.

CUSTOMER SERVICE

- Customer service staff do not know Spanish Sign Language (SSL).
- Assistance dogs are permitted.
- Magnetic induction loops are available to allow visitors to take part in museum activities.
- Wheelchairs are available for visitors.
- There is an emergency evacuation plan in place that takes into account individuals with disabilities.



GUIDED TOURS

- Guided tours for groups of people with disabilities are available upon prior request.
- Spanish Sign Language (SSL) guided tours are available upon prior request.
- The organisation of adapted activities should be requested at the general information telephone number or email address.

ACCESS

- The entranceway is level with the street with a clearance width of 2 m.
- The main entranceway is accessible.
- The main entrance comprises a double, automatic, sliding glass door that works with a motion sensor. It has a clearance width of 310 cm. It is marked with the logo but not in a contrasting colour.
- There is no doorbell.
- In front of the door, there is a doormat securely affixed to the floor.
- The route to the customer service desk is accessible via the lifts or stairs, given that it is located on the mezzanine floor, as are the main foyer, the toilets, cafeteria and rest area.



ACCESSIBILITY - PHYSICALLY DISABLED

Visitor information desk: upper	
mezzanine floor accessible via	
the lift	

Information Desk: height of counter 85 cm and 110 cm

Exhibition Rooms

The museum exhibition rooms are located on the first and mezzanine floors beneath the entrance. All exhibition rooms can be accessed via lift or stair lift to navigate the 4 or 12 steps, depending on your route of access. Each step is **17 cm** high. The stair lift can be activated by museum security staff. The floor is non-slip.

floor is non-slip.		
Access: door always open	Clearance width: 150 cm	
	Width of clearance route: Min. 120 cm	
, · · · · · · · · · · · · · · · · · · ·	Rest area with benches: depends on the exhibit	
Height of models and horizontal display cases: 72 cm	Height of computers and interactive screens: 100 cm	
Approach area for wheelchair users: front and side	Height, depth and width of approach area: 64 cm , 100 cm and 110 cm	
Comments: all the exhibitions are temporary and last between three and six months. The furniture varies according to the theme of the exhibition.		





CENTROCENTRO. PALACIO DE CIBELES

ROUTE 01

Caja de Música Auditorium Ground floor of the building. Accessible via a stair lift activated by museum

Ground floor of the building. Accessible via a stair lift activated by museum security staff.		
Type of floor: horizontal, uniform and non-slip. Row 7 bis reserved for PRMs, on a 6.9% incline from rows 1 to six and stepped from rows 8 to 15, each step with a height of 12 cm .	Type of chairs: fixed	
Places reserved for PRMs: yes	Clearly marked with the ISA: no	
Width of reserved space: 100 cm	Depth of reserved space: 150 cm	
Lift No. 1	No. of lifts: 4 (2 with a greater width	
	and depth for greater capacity, 2 with a smaller capacity)	
Connects the ground floor or lobby all the way up to the 6th floor.	Accessible up to the door	
Height of call buttons: 96 cm to 100 cm	Door width: 80 cm	
Width and depth of cab: 108 cm and 140 cm / 157 cm and 140 cm	Max. and min. height of lift buttons: 90 cm and 110 cm	
Height of handrail: 80-90 cm	Mirror opposite the door: yes	
Lift No. 2 Towers	No. of lifts: 2 (2 cabins, one in each	
	tower next to the historic staircase)	
Connects the first floor all the way up to the 6th floor	Accessible up to the door via lift no. 1	
Lift No. 3 Observation deck	No. of lifts: 1	
From the 6th floor up to observation deck on the 8th floor	Accessible up to the door via lift no. 1	
Height of call buttons: 96 cm to 100 cm	Door width: 80 cm	
Width and depth of cab: 108 cm and 140 cm	Max. and min. height of lift buttons: 90 cm and 110 cm	
Adapted tollets:	Total no. of adapted toilets. 4 individual cubicles for both sexes with similar characteristics on floors -1, 2, 3 and 6	
Location: next to the cafeteria	On the 2nd floor – according to the plan, the upper first floor, at the main entrance with the main information desk and public service desk, accessible via lift no. 1	
Bathroom door: opens inwards,	Cubicle door: opens inwards with a	
always open, with a clearance with 76 cm	width of 76 cm	
Clear turning circle inside (diameter):	Ø 150 cm	



CONGRESS AND TRADE FAIR FACILITIES



ROUTE



Toilet:	0
Seat height: 40 cm	Height of flush mechanism: 100 cm
	Folding grab bar on the right hand
120 cm , and front 140 cm	side: 62 and 76 cm
Folding grab bar on the left hand side:	Distance between bars: 76 cm
62 cm and 76 cm	0
Basin:	0
Height and clearance beneath the	Tap: mixer tap easy to use
basin: 77 cm and 55 cm	•
Height of the lower edge of the mirror:	Min. and max. height of bathroom
85 cm	fittings: 85 cm and 100 cm

Other amenities	Location	Access	Main characteristics
and customer service desk, guided	1st floor - according to the main entrance (the upper first floor according to the plan)	via lift no. 1	Type of counter: two levels Height of counter: 85 cm and 110 cm Sufficient clearance to manoeuvre wheelchairs : yes



CENTROCENTRO. PALACIO DE CIBELES

$\langle Z S \rangle$		
/L	5.	
	פא	

Cafeteria	1st floor - according via to the main entrance (the upper first floor according to the plan)	Accessible lift no. 1	Menu in Braille: no Height of bar: 115 cm Height of table: 74 cm Height under table: 72 cm Width under table: 68 cm Depth beneath table: 32 cm There are four round tables with similar characteristics
Restaurant	6th floor	Accessible via lift no. 1	Menu in Braille: No Height of table: 75 cm Height under table: 73 cm Width under table: 120 cm Depth beneath table: 90 cm
Pedro Feduchi rest area	Upper 1st floor - according to the main entrance (the 2nd floor according to the plan)	Accessible via lift	Sufficient clearance to manoeuvre wheelchairs: yes There are low tables and chairs without armrests, sofas and lamps. There is a PRM adapted toilet on this floor.
Observatory/ Viewing platform	· · · · · · · · · · · · · · · · · · ·	Accessible via lift no.1 and lift no. 3	Access to the viewing platform is via lift no. 3, through a single outward opening glass door with a clearance of 90 cm . No signage of any kind and remains open at all times. Sufficient clearance to manoeuvre wheelchairs: yes



CONGRESS AND TRADE FAIR FACILITIES



NTROCENTRO, PALACIO DE CIBELES

ROUTE

ACCESSIBILITY - VISUALLY IMPAIRED

Exhibition rooms		
Access to the different exhibition rooms is via the lift with the exception of those located on floor -1, which are accessed from		
the main lobby via a stair lift		
Doors in a contrasting colour: no	Glass doors with frames in a	
	contrasting colour: no	
Different levels: none	Type of floor: uniform and	
	non-slip	

	Hon-slip
	Free of projecting elements: yes
does not produce glare	0
Models or plans in relief with	Interactive elements accessible
	for the visually impaired: no
Descriptive panels	•
Backing material: matt	Lettering in a colour which
-	contrasts with the background:
	yes
Easy to read font: yes	Size of the lettering: 3 to 10 cm

Auditorium	
Basement floor -2. Accessible via stair lift or goods of	elevator.

Basement floor -2. Accessible via stair lift or goods elevator.		
Type of floor: horizontal, uniform Type of chairs: fixed		
and non-slip. Row 7 bis reserved		
for PRMs, on a 6.9% incline		
from rows 1 to six and stepped		
from rows 8 to 15, each step		
with a height of 12 cm		
	Images and sound with	
	audio-description: depends on	
	the event	

Information and signs
Visitors are provided an information brochure that describes the different floors of the museum, the services available in each one and the corresponding exhibitions. It is available in different languages.

Signs the same size: yes, average height of 170 cm and a font size of 3-10 cm

312C OI 3-10 CIII	
Lettering in a colour which	Text and symbols: not in relief
contrasts with the background:	and not in Braille
ves	•





	Main stairs	
	Edge of stairs marked with a	Side protection skirting board of
	non-slip strip in a contrasting	12 cm on both sides: no, just on
	colour: yes	one side
	Steps have a riser: yes	All steps are the same height:
		yes
	Steps have nosing: yes	0 0
	The space under the stairs is	Handrail on either side: yes
	blocked off: yes	• •
	Continuous handrails on	Handrail extends at top and
	half-landings: yes	bottom of stairs: no
	Distinctively textured and contras	tingly coloured strip at the top
	and bottom of the stairs: no	
		a stretch of spiral staircase in
	each tower, both North and Sou	
	Edge of stairs marked with a	Side protection skirting board of
	non-slip strip in a contrasting	12 cm on both sides: no, just on
	colour: yes	one side
	Steps have a riser: yes	All steps are the same height:
	Stone have posing: no	yes
	Steps have nosing: no The space under the stairs is	Handrail on either side: yes
	blocked off: yes	rialidiali oli ellilei side. yes
	Continuous handrails on	Handrail extends at top and
	half-landings: yes	bottom of stairs: no
	Distinctively textured and contras	
	and bottom of the stairs: no	angly coloured strip at the top
	Lift No. 1	
	Cab with audio signals: yes	Control buttons in contrasting
	,	colours: yes
	Keypad with numbers in relief:	Keypad with numbers in Braille:
	yes	yes
	Distinctively textured and contras	tingly coloured strip at entrance
to lift: no		·
	Lift No. 2 Towers	
	Cab with audio signals: yes	Control buttons in contrasting
		colours: yes
	Keypad with numbers in relief:	Keypad with numbers in Braille:
	yes	yes
	Distinctively textured and contras	tingly coloured strip at entrance
	(P.C)	



286 **MADRID FOR ALL** ACCESSIBLE TOURISM GUIDE

to lift: **no**





Lift No. 3 Observation deck

Cab with audio signals: **yes** Control buttons in contrasting

colours: yes

Keypad with numbers in relief: Keypad with numbers in Braille:

es ves

Distinctively textured and contrastingly coloured strip at entrance to lift: **no**

Emergency System

Audible alarm system in place in case of emergency: ves



ACCESSIBILITY - HEARING IMPAIRED

Exhibition rooms and audiovisual rooms		
Brochure with the content of the exhibition: yes	Brochure that outlines the recommended route for the visit: yes	
Audiovisual rooms with magnetic	Narration, dialogues and video sound	
induction loops: to be confirmed	are subtitled: depends on the event	
Communal WCs	•	
Door lock with visual aid to indicate either free or occupied: no	Cubicle doors with a gap underneath to see if there is someone inside: yes	
Lifts	•	
Visual signs indicating the floor and direction of movement, both inside and outside the cab: yes	Emergency button with a light to show that the emergency call has been received: yes	
Emergency System .		
Emergency alarm systems with visual alerts: no		





Fotografía: © Pablo Mesegar / IFEMA

IFEMA-FERIA DE MADRID

28042 Madrid

Telephone: 902 22 15 15

Web: www.ifema.es

Opening times: only open on days when a trade fair is taking place

Metro with lift: Campo de las Naciones

Accessible parking: own parking within the trade fair complex

Bus: 112, 122, 828 and a special bus service during trade fairs from Canillejas

Trade Fair Bus: during trade fairs, there are lowfloor buses in service and available to transfer visitors between pavilions and parking areas. They are equipped with a motorised platform as well as a space reserved for wheelchair users.

CUSTOMER SERVICE

- IFEMA has visitor services staff who know Spanish Sign Language (SSL).
- Manual wheelchairs are available for visitors' use by prior arrangement.
- Guide dogs and assistance dogs are permitted.

ACCESS

- There are **3** entrance doors around the building's perimeter. South Gate (Convention Centre-South), East Gate, and North Gate (Convention Centre-North). All **3** are accessible by people with reduced mobility.
- The main entrance is via the South Gate, through an automatic revolving door which can be slowed by pushing a button. This door is marked with the International Symbol for Access (ISA). There are a number of automatic, sliding glass doors, wit a width of 2 m on either side of the revolving door. They are marked with horizontal strips and a logo in a contrasting colour.
- Once inside, there are 2 access turnstiles to the pavilions. People with reduced mobility enter via an elongated control point next to the turnstiles.
- Moving walkways with a width of **99 cm** facilitate movement between pavilions.



CONGRESS AND TRADE FAIR FACILITIES



be created

The platform is not level with the floor

ACCESSIBILITY - PHYSICALLY DISABLED

Box Office: at the South Gate, level floor; height of 124 cm with a ledge at a height of 75 cm	Information Desk: height of counter, 116 cm	
Floor access: there are 33 lifts which connect the 3 floors of the complex open to the public. All have similar characteristics with the exception of the panoramic doors of the exterior lifts.		
Lifts	No. of lifts: 33 , connecting the ground floor, and floors 1 and 2	
Route: accessible up to the door	Height of call buttons: 100 cm	
Door width: 85 cm	Width and depth of cab: 148 and 147 cm	
Height of lift buttons: 92-120 cm	Height of handrail: 90 cm	
Bathrooms: There is one cubicle for wheelchair users clearly marked wit the ISA logo in each group of toilets (men and women) in the differer pavilions.		
Bathroom door: opens inwards with a width of 85 cm	Cubicle door: opens outwards with a width of 75 cm	
Clear turning circle inside (diameter):	Ø 150 cm	
Toilet:		
Seat height: 42 cm	Height of flush mechanism: 100 cm	
Width of approach: right hand side	Folding grab bar on the right hand	
90 cm , left hand side none, front 100 cm	side: 85 and 77 cm	
Fixed grab bar on the left hand side at a height of 85 cm	Distance between bars: 77 cm	
Basin: some basins come with a approach by wheelchair users	pedestal which hampers the front	
Height and clearance beneath the basin: 78 cm and 15 cm	Tap: pressure tap	
Height of the lower edge of the mirror: 110 cm	Height of bathroom fittings: 110 cm	
Auditorium South: on basement floor -2, accessible via lift. 600 person capacity.		
	s opposite the first row, and behind the	
Wheelchair users can access the plate	form via a vehicle ramp	
Auditorium North: on 1st floor, access		
Chairs are removable so a variety of different areas for wheelchair users can		







IFEMA-FERIA DE MADRID

Other amenities	Location	Access	Main characteristics
Cafeteria	In all pavilions	Accessible	Height of cash register counter: 92 cm Height of bar: 114 cm Height of table: 75 cm Height beneath table 72 cm Width beneath table: > 80 cm Depth beneath table: 36 cm Tables with central leg
Bazaar	Outside, next to pavilion	Accessible	0 0 0
Cloakroom and information desk	In the entranceway to each pavilion	Accessible	Height of counter: 90 and 100 cm
Mailing office	Ground floor next to pavilion 5	Accessible	0 0 0 0 0 0
Medical assistance	1st floor between pavilions 7 and 9	Accessible	0 0 0 0 0 0 0 0
National Police	Ground floor	Accessible	0 0 0 0
Convention rooms	Throughout the complex	Accessible	For some of them, there is a chairlift which is operated by staff

from customer service







ACCESSIBILITY - VISUALLY IMPAIRED

Information and Signs

Electronic information points: visitor information points have been set up at the South, North and Eat gates and at the entrance to each pavilion, with a practical, user-friendly programme which helps visitors to locate the different stands and service areas, as well as all other information that might be of interest.

Signs the same size: **yes**, average height of ≤ **175 cm** and a font size of ≥ **1.5 cm**

312C OI = 1.3 CIII	
Lettering in a colour which contrasts with the background: yes	Text and symbols: not in relief and not in Braille
Lifts	0 0
Cab with audio signals: no	Lift buttons in contrasting
Ţ.	colour: no
Keypad with numbers in relief:	Keypad with numbers in Braille:
VAS	ves



ACCESSIBILITY - HEARING IMPAIRED

Auditorium North

Not equipped with a magnetic induction loop.

Lifts

Visual signs indicating the floor and	Emergency button with a light to
direction of movement, both	show that the emergency call has
inside and outside the cab: yes	been received: no





MADRID ARENA

Casa de Campo Trade Fair Complex Avenida de Portugal 28011 Madrid

Telephone: 91 722 04 00

(Web: www.madrideyc.es

Opening times: open while events are being held

Metro without lift: Alto de Extremadura

Metro with lift: Lago

Bus: 31, 33, 36, 39 and 65

Accessible parking: own parking within the trade fair complex

CUSTOMER SERVICE

- Guide dogs and access dogs are permitted.
- None of the staff has any knowledge of Spanish Sign Language (SSL).

ACCESS

- Access to the main entrance of the building is via a down-sloping ramp, 12 m wide, 18.70 m long and with a suitable incline of 9.2%. The floor of the ramp is non-slip wood. There is no handrail.
- The building has a number of doors with the same characteristics around the perimeter, which lead directly to **Level 2**. These are double, glass swing doors with an opening width of **1.85 m**. In front of each door is a small ramp **72 cm** deep, the same width as the door and with a suitable incline of **9.2%**. The ramp is used to negotiate the difference in floor level between the outside and inside of the building.
- The doors are made of glass and are not marked with horizontal strips or a logo in a contrasting colour.
- The building can also be accessed via **Levels 0 and 1** by ascending or descending exterior vehicle ramps and using secondary doors. All entrances are accessible to wheelchair users.



CONGRESS AND TRADE FAIR FACILITIES



ACCESSIBILITY - PHYSICALLY DISABLED

Electronic de la Maria de Orde	(1	
	ors (Level 0 -pista-, level 1 and level 2)	
which are connected via 4 lifts with similar characteristics, stairs and escalators. One lift connects all three floors, the others just levels 0 and 1.		
Lifts	No. of lifts: 4	
	Height of call buttons: 110 cm	
Door width: 120 cm	Width and depth of cab:	
11 1 1 1 5 15 1 11 2 2 2 4 4 2	147 and 270 cm	
Height of lift buttons: 90-110 cm		
	or wheelchair users, one for each group	
	clearly marked with the ISA (Internatio-	
	here are 12 cubicles, and on level 0, 2	
cubicles.		
Bathroom door: opens inwards with		
a width of 92 cm	a width of 86 cm	
Clear turning circle inside (diameter):	Ø 150 cm	
Toilet:	•	
Seat height: 40 cm	Height of flush mechanism: 100 cm	
Width of approach: right hand side	Folding grab bar on the left hand	
none, left hand side 75 cm , front	side: 96 and 76 cm	
> 150 cm	•	
Fixed grab bar on the right hand side	Distance between bars: 76 cm	
at a height of 76 cm	•	
Basin:	•	
Height and clearance beneath the	Tap: pressure tap	
basin: 67 cm and 55 cm	•	
Height of the lower edge of the mirror	: Height of bathroom fittings: 107 cm	
83 cm	•	

Other amenities	Location	Access	Main characteristics
Areas specially reserved for wheelchair users	Level 2	Access on same level	There are 4 areas reserved for wheelchair users, each one with a capacity for 12 people (including wheelchairs) and their 12 companions. They are located in the four corners of level 2
Court	Level 0	Accessible via lift and ramp	To get court-side, there is a ramp, 2.5 m wide, 4.4 m long and a suitable incline of 7.1%







JADRID ARENA

Access to the Palacio de Cristal	Level 1 of Madrid Arena and ground floor of Palacio de Cristal	Accessible	Palacio Cristal is connected to Madrid Arena via an underground passage, more than 50 m long, approx. 6 m wide, with an incline of 2 %
Satellite Pavilion	Level 0	Accessible from the outside via a lift	Located next to Madrid Arena and connect to level 0. There are two specially adapted cubicles for wheelchair users in the communal toilets for men and women
Outdoor parking	Roofed parking behind the La Pipa pavilion	Accessible	There are two parking spaces reserved for wheelchair users, clearly marked with the ISA (International Symbol of Access) logo but only one has an adequate approach space for wheelchairs



ACCESSIBILITY - VISUALLY IMPAIRED

Information and Signs

Signs contain text in a colour that contrasts with the background and are at a height of > 2 m. The lettering is very big and are all in the same format. Texts and symbols are not in relief, nor in Braille.

Lifts

Cab with audio signals: no	Lift buttons in contrasting
	colour: yes
Keypad with numbers in relief:	Keypad with numbers in Braille:
yes	no



ACCESSIBILITY - HEARING IMPAIRED

Technical assistance for sound, Spanish Sign Language (SSL) interpreters, magnetic induction loops, medical services... are hired by the organisers of each event.

Lifts

Visual signs indicating the floor and Emergency button with a light to direction of movement, both show that the emergency call has inside and outside the cab: yes been received: yes

294



MADRID CAJA MÁGICA

Camino de Perales, s/n 28041 Madrid

Telephone: 91 722 04 00

Web: www.madrideyc.es

Opening times: from 8:00 to 20:00.

Metro with lift: San Fermín-Orcasur

Bus: 23 and 78

Accessible parking: public parking available next to the main entrance and within the trade fair complex.

VISITOR SERVICES

- Guide dogs and assistance dogs are permitted.
- None of the staff has any knowledge of Spanish Sign Language (SSL).

ACCESS

- The main entrance is through a sliding door which remains open during events, followed by a path with an incline of **9%**.
- There are no obstacles to impede access to any of the 3 stadiums in the Caja Mágica complex.
- Access to the Tennis Garden (16 tennis courts which can be separated into groups of eight or four, with room for public galleries which are connected to the Caja Mágica via a series of pedestrian walkways) is via a ramp with an incline of 6%.





ACCESSIBILITY - PHYSICALLY DISABLED

Floor access: Lifts No. of lifts: 10, connecting floors -2, -1, 0, 3 (floors open to the public) Route: accessible up to the door Door width: 89 cm Height of lift buttons: 92-122 cm Bathrooms: There are adapted toilets in the three stadiums, on all floors, including the changing rooms on floors -1 and -2. All are clearly marked with the ISA (International Symbol of Access) logo Bathroom door: opens outwards with a width of 85 cm Toilet: Seat height: 50 cm Width of approach: left hand side 70 cm, front 150 cm Folding grab bar on the left hand side at a height of 55 and 75 cm Basin: Height and clearance beneath the basin: 83 cm and 45 cm Height of bathroom fittings: 85 cm		
-1, 0, 3 (floors open to the public) Route: accessible up to the door Door width: 89 cm Height of lift buttons: 92-122 cm Bathrooms: There are adapted toilets in the three stadiums, on all floors, including the changing rooms on floors -1 and -2. All are clearly marked with the ISA (International Symbol of Access) logo Bathroom door: opens outwards with a width of 85 cm Toilet: Seat height: 50 cm Width of approach: left hand side 70 cm, front 150 cm Folding grab bar on the left hand side at a height of 55 and 75 cm Basin: Height and clearance beneath the basin: 83 cm and 45 cm	Floor access:	
Route: accessible up to the door Door width: 89 cm Height of lift buttons: 92-122 cm Height of lift buttons: 92-122 cm No handrail Bathrooms: There are adapted toilets in the three stadiums, on all floors, including the changing rooms on floors -1 and -2. All are clearly marked with the ISA (International Symbol of Access) logo Bathroom door: opens outwards with a width of 85 cm Toilet: Seat height: 50 cm Width of approach: left hand side 70 cm, front 150 cm Folding grab bar on the left hand side at a height of 55 and 75 cm Basin: Height and clearance beneath the basin: 83 cm and 45 cm Height of call buttons: 109 cm Width and depth of cab: No handrail Clear turning circle inside (diameter): Ø 150 cm Fixed grab bar on the right hand side: To cm For cm Tap: mixer tap	Lifts	
Door width: 89 cm Height of lift buttons: 92-122 cm Height of lift buttons: 92-122 cm No handrail Bathrooms: There are adapted toilets in the three stadiums, on all floors, including the changing rooms on floors -1 and -2. All are clearly marked with the ISA (International Symbol of Access) logo Bathroom door: opens outwards with a width of 85 cm Toilet: Seat height: 50 cm Width of approach: left hand side 70 cm, front 150 cm Folding grab bar on the left hand side at a height of 55 and 75 cm Basin: Height and clearance beneath the basin: 83 cm and 45 cm Width and depth of cab: 125 and 170 cm No handrail Clear turning circle inside (diameter): Ø 150 cm Fixed grab bar on the right hand side: 75 cm Tap: mixer tap	Deuter and a libbarous to the days	
Height of lift buttons: 92-122 cm Height of lift buttons: 92-122 cm No handrail Bathrooms: There are adapted toilets in the three stadiums, on all floors, including the changing rooms on floors -1 and -2. All are clearly marked with the ISA (International Symbol of Access) logo Bathroom door: opens outwards with a width of 85 cm Toilet: Seat height: 50 cm Width of approach: left hand side 70 cm, front 150 cm Folding grab bar on the left hand side at a height of 55 and 75 cm Basin: Height and clearance beneath the basin: 83 cm and 45 cm		
Height of lift buttons: 92-122 cm Bathrooms: There are adapted toilets in the three stadiums, on all floors, including the changing rooms on floors -1 and -2. All are clearly marked with the ISA (International Symbol of Access) logo Bathroom door: opens outwards with a width of 85 cm Toilet: Seat height: 50 cm Width of approach: left hand side 70 cm, front 150 cm Folding grab bar on the left hand side at a height of 55 and 75 cm Basin: Height and clearance beneath the basin: 83 cm and 45 cm No handrail Pleastown, on all floors, in the three stadiums, on all floors, including, on all floors, including the three stadiums, on all floors, including th		
Bathrooms: There are adapted toilets in the three stadiums, on all floors, including the changing rooms on floors -1 and -2. All are clearly marked with the ISA (International Symbol of Access) logo Bathroom door: opens outwards with a width of 85 cm Toilet: Seat height: 50 cm Width of approach: left hand side 70 cm, front 150 cm Folding grab bar on the left hand side at a height of 55 and 75 cm Basin: Height and clearance beneath the basin: 83 cm and 45 cm Height of flush mechanism: 114 cm Fixed grab bar on the right hand side: Distance between bars: 68 cm Tap: mixer tap		: 125 and 170 cm
including the changing rooms on floors -1 and -2. All are clearly marked with the ISA (International Symbol of Access) logo Bathroom door: opens outwards with a width of 85 cm Toilet: Seat height: 50 cm Width of approach: left hand side 70 cm, front 150 cm Folding grab bar on the left hand side at a height of 55 and 75 cm Basin: Height and clearance beneath the basin: 83 cm and 45 cm Clear turning circle inside (diameter): ### ### ### ### ### ### ### ### ### #	Height of lift buttons: 92-122 cm	No handrail
the ISA (International Symbol of Access) logo Bathroom door: opens outwards with a width of 85 cm Toilet: Seat height: 50 cm Width of approach: left hand side 70 cm, front 150 cm Folding grab bar on the left hand side at a height of 55 and 75 cm Basin: Height and clearance beneath the basin: 83 cm and 45 cm Clear turning circle inside (diameter): ### Height of flush mechanism: 114 cm Fixed grab bar on the right hand side: ### Toilet: Distance between bars: 68 cm Tap: mixer tap	Bathrooms: There are adapted toilets	in the three stadiums, on all floors,
the ISA (International Symbol of Access) logo Bathroom door: opens outwards with a width of 85 cm Toilet: Seat height: 50 cm Width of approach: left hand side 70 cm, front 150 cm Folding grab bar on the left hand side at a height of 55 and 75 cm Basin: Height and clearance beneath the basin: 83 cm and 45 cm Clear turning circle inside (diameter): ### Height of flush mechanism: 114 cm Fixed grab bar on the right hand side: ### Toilet: Distance between bars: 68 cm Tap: mixer tap	including the changing rooms on floors	s -1 and -2. All are clearly marked with
Bathroom door: opens outwards with a width of 85 cm Toilet: Seat height: 50 cm Width of approach: left hand side 70 cm, front 150 cm Folding grab bar on the left hand side at a height of 55 and 75 cm Basin: Height and clearance beneath the basin: 83 cm and 45 cm Clear turning circle inside (diameter): Ø 150 cm Fixed grab bar on the right hand side: 75 cm Distance between bars: 68 cm Tap: mixer tap		
a width of 85 cm Toilet: Seat height: 50 cm Width of approach: left hand side 70 cm, front 150 cm Folding grab bar on the left hand side at a height of 55 and 75 cm Basin: Height and clearance beneath the basin: 83 cm and 45 cm Ø 150 cm Fixed grab bar on the right hand side: 75 cm Distance between bars: 68 cm Tap: mixer tap		
Toilet: Seat height: 50 cm Width of approach: left hand side 70 cm, front 150 cm Folding grab bar on the left hand side at a height of 55 and 75 cm Basin: Height and clearance beneath the basin: 83 cm and 45 cm Height of flush mechanism: 114 cm Fixed grab bar on the right hand side: 75 cm Distance between bars: 68 cm Tap: mixer tap		
Seat height: 50 cm Width of approach: left hand side 70 cm, front 150 cm Folding grab bar on the left hand side at a height of 55 and 75 cm Basin: Height and clearance beneath the basin: 83 cm and 45 cm Height of flush mechanism: 114 cm Fixed grab bar on the right hand side: To cm Distance between bars: 68 cm Tap: mixer tap		• 130 CIII
Width of approach: left hand side 70 cm, front 150 cm Folding grab bar on the left hand side at a height of 55 and 75 cm Basin: Height and clearance beneath the basin: 83 cm and 45 cm Fixed grab bar on the right hand side: 75 cm Distance between bars: 68 cm Tap: mixer tap		
70 cm, front 150 cm Folding grab bar on the left hand side at a height of 55 and 75 cm Basin: Height and clearance beneath the basin: 83 cm and 45 cm 75 cm Distance between bars: 68 cm Tap: mixer tap		•
Folding grab bar on the left hand side at a height of 55 and 75 cm Basin: Height and clearance beneath the basin: 83 cm and 45 cm Distance between bars: 68 cm Tap: mixer tap	Width of approach: left hand side	Fixed grab bar on the right hand side:
at a height of 55 and 75 cm Basin: Height and clearance beneath the basin: 83 cm and 45 cm Tap: mixer tap	70 cm , front 150 cm	75 cm
at a height of 55 and 75 cm Basin: Height and clearance beneath the basin: 83 cm and 45 cm Tap: mixer tap	Folding grab bar on the left hand side	Distance between bars: 68 cm
Basin: Height and clearance beneath the basin: 83 cm and 45 cm Tap: mixer tap		• •
Height and clearance beneath the basin: 83 cm and 45 cm		0
basin: 83 cm and 45 cm		Tan: mixer tan
	<u> </u>	i iap. iii .voi tap
neight of the lower edge of the mirror. • neight of bathroom fittings: 85 cm		Loight of hothroom fittings: 05 am
		neight of pathroom fittings: 65 cm
102 cm :	102 cm	•

Other amenities	Location	Access	Main characteristics
Stadium 1	Floors -2, -1, 0 and 3	Accessible via lift	Areas reserved for wheelchair users: Ground floor; north and south zones Third floor; all the way around the building Access to the court via lift
Stadiums 2 and 3	Ground floor	Accessible	Areas reserved for wheelchair users on ground floor (court)
Multipurpose rooms and VIP area	Floors -1 and -2	Accessible via lift	
Outdoor parking	On public roads	Accessible	There are 6 parking spaces reserved for people with reduced mobility (PRM)
Indoor parking	Floor -2	Accessible via lift	There are 8 parking spaces reserved for people with reduced mobility (PRM)





ACCESSIBILITY - VISUALLY IMPAIRED

Information and Signs

Signs contain text in a colour that contrasts with the background and are at a height of 178 cm. The lettering is sufficient in size and are all in the same format. They use red, green and blue to differentiate the amenities and services of stadiums 1, 2 and 3

Lifts

Cab with audio signals: no Lift buttons in contrasting

colour: yes

Keypad with numbers in Braille: Keypad with numbers in relief:

yes

ves



ACCESSIBILITY - HEARING IMPAIRED

Technical assistance for sound, Spanish Sign Language (SSL) interpreters, magnetic induction loops, medical services... are hired by the organisers of each event.

Lifts

Visual signs indicating the floor and direction of movement, both

Emergency button with a light to show that the emergency call has

inside and outside the cab: yes been received: ves





PALACIO DE CRISTAL

Casa de Campo Trade Fair Complex Avenida de Portugal, e/o Avenida de Portugal, s/n 28011 Madrid

Telephone: 91 722 04 00

(Web: www.madrideyc.es

Opening times: open while events are being held

Metro without lift: Alto de Extremadura

Metro with lift: Lago

Bus: 31, 33, 36, 39 and 65

Accessible parking: own parking within the trade fair complex

CUSTOMER SERVICE

- Guide dogs and assistance dogs are permitted.
- None of the staff has any knowledge of Spanish Sign Language (SSL).

ACCESS

- The entrance has 3 steps, with an alternative ramp, 3.20 m wide, 9.40 m long and with a non-recommended incline of 8.6%, located to one side. There is no handrail, and the ends of ramp are not clearly marked with a distinctively textured or contrastingly coloured floor surface.
- The lobby of the complex is reached by way of 2 sets of a line of 5 doors. Each double glass door swings open, and has a width of 80 cm. The doors are marked with horizontal strips in a contrasting colour. The distance between the two sets of doors is 3.40 m.



CONGRESS AND TRADE FAIR FACILITIES



ACCESSIBILITY - PHYSICALLY DISABLED

Floor access: The building has 3 floors (top floor, mezzanine and ground floor), which are connected via lifts, stairs and escalators. The lobby is on another level, between mezzanine and the top floor. To reach the elevator which links the 3 floors, the wheelchair user must descend from the lobby to the mezzanine by way of a 2-section ramp 90 cm wide. The first section is 10.0 m long, and the second is 9.0 m long. Both sections have a non-recommended incline of 9.0%. The landing between the 2 sections is 1.20 m x 1,97 m. There is a double handrail on one side at a height of 70 cm and 90 cm high. The ground floor and mezzanine can also be accessed from the

street via secondary doors along a lev	vel route.
Lifts	No. of lifts: 2
Route: accessible via ramp,	Height of call buttons: 100-110 cm
described earlier	0
Door width: 90 cm	Width and depth of cab:
	115 and 187 cm
Height of lift buttons: 85-107 cm	
	ilets and these are integrated into the
men's and women's toilet facilities on e	each floor. The cubicle is clearly marked
with the ISA (International Symbol of A	
Bathroom door: opens outwards with	Cubicle door: sliding door with a
	width of 80 cm
Clear turning circle inside (diameter):	ð 150 cm
Toilet:	•
Seat height: 40 cm	Height of flush mechanism: 126 cm
Width of approach: left hand side	Fixed grab bar on the left hand side:
none, right hand side 76 cm , front	76 cm
150 cm	0 0 ○
Folding grab bar on the right hand	Distance between bars: 80 cm
side at a height of 59 cm and 76 cm	•
Basin:	•
Height and clearance beneath the	Tap: pressure tap
basin: 69 cm and 52 cm	0 0
Height of the lower edge of the mirror:	Height of bathroom fittings: 82 cm
120 cm	•



PALACIO	DE	CRISTAL	

Other amenities	Location	Access	Main characteristics
Access to the Madrid Arena	Ground floor of Palacio de Cristal and Level 1 of Madrid Arena		Palacio Cristal is connected to Madrid Arena via an underground passage, more than 50 m long, approx. 6 m wide, with an incline of 2%
Outdoor parking	Roofed parking behind the La Pipa pavilion		There are two parking spaces reserved for wheelchair users, clearly marked with the ISA (International Symbol of Access) logo but only one has an adequate approach space for wheelchairs



ACCESSIBILITY - VISUALLY IMPAIRED

Information and Signs

The complex only uses signs to indicate the emergency exits and the toilets and uses the corresponding official icons which contrast in colour with the background

in colour with the background.			
Lifts	0 0 0		
Cab with audio signals: yes	Lift buttons in contrasting colour: yes		
Keypad with numbers in relief: yes	Keypad with numbers in Braille:		
Main stairs	• •		
Edge of stairs marked with a non-slip strip in a contrasting colour: yes	Side protection skirting board of ≥ 12 cm on both sides: no		
· · ·	All steps are the same height: yes		
The space under the stairs is blocked off: yes	Handrail on either side: yes		
Continuous handrails on	Handrail extends at top and		
half-landings: yes	bottom of stairs: no		
Strip of surface of a different texture and contrasting colour at the top and bottom of the stairs: no			

ACCESSIBILITY - HEARING IMPAIRED

Lifts

Visual signs indicating the floor and direction of movement, both inside and outside the cab: yes

: Emergency button with a light to show that the emergency call has

been received: no









PALACIO DE DEPORTES

Avenida Felipe II s/n 28009 Madrid

Telephone: 91 444 99 49

Web: www.palaciodedeportes.com

Opening times: open while events are being

neio

Metro with lift: Goya

Metro without lift: O'Donnell

Bus: C, 2,15, 21, 28, 30, 43, 53, 63 and 142

Accessible parking: public parking available next to the main entrance and in the building's underground parking

CUTOMER SERVICE

- Guide dogs and assistance dogs are permitted.
- None of the staff has any knowledge of Spanish Sign Language (SSL).

ACCESS

- The building can be accessed from all four sides via a number of entranceways that are opened according to the event being held.
- The main entrance is by way of Gate C on Calle de Felipe II. The entrance is level, and has a special entrance lane in place for wheelchair users and their companions during events.
- Once inside, a ramp leads to the terrace of Sector 25, an area reserved for people with reduced mobility. The ramp is 5.0 m long, 1.60 m wide and has a non-recommended incline of 10.5%. There is a double handrail on both sides, fixed at heights of 55 cm and 85 cm. The floor surface of the ramp is slippery. The entrance door to the terrace is 80 cm wide, and is marked with the International Symbol of Access (ISA).
- From the parking area, you can make your way to the officials' box via an accessible route.



ACCESSIBILITY - PHYSICALLY DISABLED

Box Office: The ticket office is on Calle de Felipe II. There is a **2**-section access ramp, both sections of which are **14.0** m long, **1.30** m wide with a suitable incline of **6.9%**. There is a double handrail on either side, fixed at a height of **60** cm and **90** cm. The ticket window is **1.06** m high. Tickets can also be bought by telephone or over the Internet.

Floor access: all floors of the building are connected via stairs and lifts. All lifts have the same characteristics, excluding the outside ones, which are panoramic



Lifts at the Palacio de Deportes	No. of lifts: there are 4 groups of lifts
	located in the corners of the building
Route: accessible up to the door	Height of call buttons: 90-122 cm
Door width: 90 cm	Width and depth of cab:
	130 and 140 cm
Height of lift buttons: 93-120 cm	Height of handrail: 90 cm
Underground parking lifts	•
Route: accessible up to the door	Height of call buttons: 100 cm
Door width: 79 cm	Width and depth of cab:
	96 and 127 cm
Height of lift buttons: 90-122 cm	Height of handrail: 102 cm
Bathrooms: There are 4 adapted cubi	cles in Tower C, located in the corridor
en route to the lifts. All are clearly mai	rked with the ISA (International Symbol
of Access) logo.	
	Clear turning circle inside (diameter):
a width of 80 cm	Ø 150 cm
Toilet:	0
Seat height: 47 cm	Height of flush mechanism: 102 cm
Width of approach: left hand side	Fixed grab bar on the left hand side:
none, right hand side 85 cm , front	76 cm
85 cm	0
Folding grab bar on the right hand	Distance between bars: 65 cm
side at a height of 76 cm	•
Basin:	•
Height and clearance beneath the	Tap: mixer tap
basin: adjustable height and 60 cm	0 0
Height of the lower edge of the mirror:	Height of bathroom fittings: 100 cm
100 cm	

Other amenities	Location	Access	Main characteristics
Areas specially reserved for wheelchair users	Ground floor	ramp described in the access section	There are 6 accessible terraces reserved for wheelchair users in sectors 5, 11, 17 and 25. To get to hem, you must enter via Gates C or D. Reserved spaces are clearly marked on the floor with the International Symbol of Access (ISA)
Court	Floor -2	via lift	From floor -1 (changing rooms), the court can be accessed via a ramp with 2 sections measuring over 9 m long with 6% incline



302

CONGRESS AND TRADE FAIR FACILITIES



Changing rooms	Floor -1	Accessible	Direct access from the outside via a vehicle ramp. There are 6 adapted toilets and showers for wheelchair users.
Restaurant Oui Mad	Ground floor	Accessible	Accessed via Calle Jorge Juan
Underground parking	Floors -1 of the Palace and parking floors -1 and -2	Accessible	Parking can be accessed via Towers D (corner of Jorge Juan and Felipe II) and A (corner of Goya with Fuente del Berro). To get to the Tower D lifts from the street, you must go down the ramp described in the Box Office section. To get to the Tower A lifts from the street, 2 steps must first be negotiated. There are 8 parking spaces reserved for people with reduced mobility (4 on each floor) and clearly marked with the International Symbol of Access (ISA) logo



ACCESSIBILITY - VISUALLY IMPAIRED

Information and Signs

Signs contain text in a colour that contrasts with the background and are at a height of between 0 and 200 cm. The lettering is large and are all in the same format. Texts and symbols are not in relief or in Braille.

Lifts

Cab with audio signals: yes	Lift buttons in contrasting
	colour: yes
Keypad with numbers in relief:	Keypad with numbers in Braille:
yes	: yes



ACCESSIBILITY - HEARING IMPAIRED

Stadiums

Technical assistance for sound, Spanish Sign Language (SSL) interpreters, magnetic induction loops, medical services... are hired by the organisers of each event.

Lifts

Visual signs indicating the floor and	Emergency button with a light to
direction of movement, both	show that the emergency call has
inside and outside the cab: yes	been received: yes



MUNICIPAL CONGRESS CENTRE



(Campo de las Naciones) Avenida de la Capital de España, Madrid, 7 28042 Madrid

Telephone: 91 722 04 00

Web: www.madridespaciosycongresos.com

Opening times: open while events are being held

Metro with lift: Campo de las Naciones

Bus: 104. 112 and 122

Accessible parking: own parking within the congress centre

aress centre

CUSTOMER SERVICE

- Guide dogs and assistance dogs are permitted.
- None of the staff has any knowledge of Spanish Sign Language (SSL).

ACCESS

- The main entrance is at 7, Avenida de la Capital de España, Madrid. There are 5 steps with 2 alternative ramps.
- From the main entrance at South Gate, there are two sections of ramp, both 1.43 m wide, 3.48 m long and with a suitable incline of 6.9%. The landing between the 2 sections of ramp is 1.43 m wide and 1.80 m deep. It is located on the same level as the pedestrian entrance to the underground parking area. The ramp has a double handrail on one side, fixed at heights of 77 cm and 92 cm. There are various access doors, including a central revolving door and other double, outward-opening swing doors. Each side of the door is 1.07 m wide. After each alternative door, is another automatic sliding door. All doors are made of glass, and are marked with the company's logo in a non contrasting colour.
- There is another entrance in Calle de Estrasburgo, although whether this is open or not depends on the event being held. The entranceway has double, automatic sliding doors, made of glass and with no contrasting coloured markings. Once inside the door, there are some stairs but no ramp.
- From the North Gate in Calle de Amberes there are some stairs, with an alternative ramp which is 11 m long, 1.39 m wide, with a suitable incline of 6.9%. It has a double handrail on one side, fixed at heights of 77 cm and 92 cm.
- The cafe is reached from the street by way of Paseo de las Doce Estrellas. There are double, glass automatic sliding doors, and these are not marked with horizontal strips or a logo in a contrasting colour. Inside there are some stairs with an alternative ramp which is 7.9 m long, 1 m wide and with a non-recommended incline of 14%. There is a double handrail on one side, fixed at a height of **85 cm** and **1.07 m**. The floor surface of the ramp is slippery.



CONGRESS





ACCESSIBILITY - PHYSICALLY DISABLED

Floor access: the building comprises 7 basements floors, the ground floor,

the mezzanine floor and 4 upper floors. They are all connected via lifts with		
the same characteristics, stairs and escalators.		
Lifts	No. of lifts: there are 4 lift towers, each with two cabs. 2 of the lifts connect the parking with the rest of the underground levels	
Route: accessible up to the door	Height of call buttons: 112-123 cm	
Door width: 100 cm	Width and depth of cab: 169 and 220 cm	
Height of lift buttons: 65-144 cm	Height of handrail: 93 cm	
Bathrooms: There are 9 adapted cubicles for wheelchair users clearly marked with the ISA (International Symbol of Access) logo and located next to the block of toilets (men and women) on the different floors; they are separate. 1 on the 3 rd floor , 1 on the 2 nd floor , 1 on the 1 st floor , 1 on the ground floor, 2 on basement floor -2, 2 on basement floor -4, 1 on basement floor -6. Cubicle door: opens outwards with a Clear turning circle inside (diameter): width of 87 cm		
Toilet:		
Seat height: 50 cm	Height of flush mechanism: 107 cm	
Width of approach: left hand side none, right hand side 120 cm , front 120 cm	Folding grab bar on the right hand side: 59 and 70 cm	
Fixed grab bar on the right hand side at a height of 63 cm	Distance between bars: 70 cm	
Basin:	•	

Height and clearance beneath the Tap: mixer tap basin: 75 cm and 50 cm

Height of the lower edge of the mirror: Height of bathroom fittings: 120 cm 106 cm

Auditorium B or America: on basement floor -2, accessible via lift. 900 person capacity.

Spaces reserved for wheel chair users opposite the back row of the Stalls Wheelchair users can access the platform via a lift with restricted use

Auditorium A or Europa: on the ground floor, accessible via lift. 1900 person capacity

Spaces reserved for wheelchair users opposite the back row of the Stalls. They are clearly marked on the floor.

Wheel chair users can access the platform via a lift with restricted use





MUNICIPAL CONGRESS CENTRE



Other amenities	Location	Access	Main characteristics
Cafe	Ground floor, access from the street via lifts, as described earlier		Height of cash register counter: 70 cm Height of bar: 112 cm Height of table: 71 cm Height beneath table 69 cm Width beneath table: 70 cm Depth beneath table: 28 cm Tables with central leg Has a toilet cubicle adapted for wheelchair users
Multipurpose hall and adjoining areas used for exhibitions	3 rd floor	Accessible via lift and escalator	
Cloakroom and information office	At the entrance of Auditorium A, on the ground floor	Accessible	Height of counter: 70 cm
Convention Halls	2 nd floor	Accessible	A number of different sized halls
Underground parking	Floors -1 to -7	Accessible via 2 ramps (outdoor and indoor) and lift	Parking can be accessed for the street via ramp, described earlier. Indoors, prior to reaching the lift, you must first go down a ramp, 4.41 m long, 1.60 m and an incline of 6.9%. There is a handrail on both side at a height of 1 m. There are two lifts which connect all the floors. wide via Towers D (corner of Jorge Juan and Felipe II) and A (corner of Goya with Fuente del Berro). There are 2 parking spaces reserved for people with reduced mobility on each floor, clearly marked with the International Symbol of Access (ISA) logo on both the floor and wall.





ACCESSIBILITY - VISUALLY IMPAIRED

Information and Signs
Signs are in the same format throughout all the facilities. There are information boards with plans showing where you are and the different routes available.

Signs the same size: **yes**, average height of ≤ 175 cm and a font

Text and symbols: not in relief
and not in Braille
Lift buttons in contrasting
colour: yes
Keypad with numbers in Braille:
no



ACCESSIBILITY - HEARING IMPAIRED

Auditoriums

There are simultaneous translation cabins via infrared.

Technical assistance for sound, Spanish Sign Language (SSL) interpreters, magnetic induction loops, medical services... are hired by the organisers of each event.

Lifts

Visual signs indicating the floor and	Emergency button with a light to
direction of movement, both	show that the emergency call has
inside and outside the cab: yes	been received: yes















SHOPPING CENTRES	309
Establishments visited	
1. ABC Serrano Shopping Centre	311
2. Mercado de Fuencarral	
Establishments, details of which supplied from second	dary sources
3. Alcalá Norte	317
4. Arturo Soria Plaza	317
5. El Corte Inglés Shopping Centres (Arapiles, Callao,	318
Campo de las Naciones, Nuevos Ministerios, Goya,	
La Vaguada, Méndez Álvaro, Preciados, Princesa,	
Sanchinarro, Serrano and Vista Alegre)	
6. FNAC	
7. La Albufera	319
8. La esquina del Bernabéu	319
9. Madrid 2 La Vaguada	320
10. Madrid Sur	320
11. Moda Shopping	320
12. Palacio de Hielo	321
13. Príncipe Pío	321
14. Valdebernardo	321








ROUTE 05

ABC SERRANO SHOPPING CENTRE



ABC SERRANO SHOPPING CENTRE

Calle de Serrano, 61 and Paseo de la Castellana, 34 28006 Madrid

Telephone: 91 577 50 31

(Web: www.abcserrano.com

Opening times: Monday to Saturday from 10:00 to 21:00; Sundays and public holidays (with special authorisation to open), from 10:00 to 20:00.

Metro without lift: Núñez de Balboa, Rubén Darío and Serrano

Bus: 5, 9, 14, 19, 27, 45, 51, 74 and 150

Accessible parking: Underground parking (its own)

CUSTOMER SERVICE

- None of the customer service personnel at this site are familiar with Spanish Sign Language (SSL).
- Guide dogs and assistance dogs are permitted
- Information points with plans of the building showing entrances, restrooms, elevators, escalators and a shop directory are located inside both entrances.

ACCESS

- The shopping centre has **2** entranceways, one on Calle de Serrano, and the other on Paseo de la Castellana.
- The entranceways have a ramp, **60 cm** deep, more than **90 cm** wide and with an incline of **10.05%**.
- There are automatic revolving doors, and these can be slowed down by pressing a button marked with the International Symbol of Access (ISA). Next to the revolving door is an automatic swing door, which opens outwards and is more than 80 cm wide.
- There a three sets of ramps to navigate the three sets of steps. These are 1 m wide, between 5 m and 7 m long and with a non-recommended incline of 10.5%. The ramps have handrails on both sides and a non-slip floor surface.

310_





ACCESSIBILITY - PHYSICALLY DISABLED

Information desk: inside the building, accessible with a height of 113 cm	Height of the shop directory: 120-175 cm	
	ors of underground parking and another	
	a Castellana entrance, you access the	
ground floor, and from Calle de Serran		
Lifts	No. of lifts: 10, connect all floors and	
	all have the same characteristics	
Route: accessible up to the door	Height of call buttons: 136 cm	
of the lift	•	
Width of door: 80 cm	Width and depth of cab:	
	126 and 126 cm	
Height of the lift buttons: 40-120 cm		
Adapted: there are 2 specially adapted unisex cubicles, one located on the		
	the 3 rd floor . They are clearly marked	
with the ISA logo, and to use them, the key must be requested from the secu-		
rity or maintenance staff.		
Door: Sliding door with a width of	Clear turning circle inside (diameter):	
80 cm	Ø 150 cm	
Toilet: automatic flush with sensor		
Height of seat: 48 cm	Height of flush mechanism: 104 cm	
Approach area: right hand side none,		
left hand side 120 cm, front 90 cm	at a height of 82 cm	
Folding grab bar on the left hand side		
at a height of 70-82 cm	• Biotaires Setties: Baile. 10 oil	
Basin: automatic tap and soap disp	encer with concer	
Height and clearance beneath the	Tap: automatic	
basin: adjustable and 55 cm	•	
Height of the lower edge of the mirror:	Height of bathroom fittings: 90 cm	
80 cm , angled towards the basin	0	

Other amenities	Location	•	Main characteristics
Restaurant area	4 th floor	Accessible via lift	The ABC terrace Restaurant La Biblioteca Restaurant Pedro Larumbe
		via lift	There are 8 parking spaces for people with reduced mobility indicated by the disabled parking sign (ISA) on the floor, two on each floor







ACCESSIBILITY - VISUALLY IMPAIRED -

	tion and Signs	
Signs the same size: yes , average height of ≤ 160 cm and a font size of ≥ 1.5 cm		
		Text and symbols: not in relief and not in Braille
Lifts		•
Cab with		Lift buttons in contrasting colour: no
Keypad	with numbers in relief:	Keypad with numbers in Braille:



ACCESSIBILITY - HEARING IMPAIRED -

Lifts

/isual signs indicating the floor and	Emergency button with a light to
lirection of movement, both	show that the emergency call has
nside and outside the cab: yes	been received: yes





MERCADO DE FUENCARRAL

Calle Fuencarral, 45 28004 Madrid

Telephone: 91 521 41 52

Web: www.mdf.es

Opening times: Monday to Saturday from 11:00 to

21:00.

Metro without lift: Gran Vía and Tribunal

Bus: 3, 40 and 149

Accessible parking: Plaza Tribunal

The Mercado de Fuencarral Shopping Centre, with its modern and stylish atmosphere, has been popular with edgy, young urbanites for the last 11 years. Its 3 floors and 55 shops bring together the most contemporary and innovative fashion, accessories, hair design, toys and games, gifts and home decoration ideas, together with vibrant music stores, an art gallery, sofa club and restaurant, right in the centre of Madrid.

CUSTOMER SERVICE

- None of the customer service personnel are familiar with Spanish Sign Language (SSL).
- Guide dogs and assistance dogs are permitted.
- A directory of shops can be found next to the public toilets on the basement floor -1.

ACCESS

- The shopping centre has **3** entrances; **2** in Calle Fuencarral which have a stairway lowered by **2** cm, and a third in Plaza de Fuencarral. The latter is not accessible as once through the door, there is a flight of interior stairs to negotiate.
- The entrance doors open swing open inwards, and stay open during business hours. The glass doors are **80 cm** wide but are not indicated by contrasting coloured strips. There is an open area prior to and after the doors which allow wheelchair users to turn around.
- Once inside, there are 2 steps which can be negotiated by a metal ramp with anti-skid strips. The ramp is 99 cm long, 85 cm wide, and has a non-recommended incline of 28.6%. It does not have handrails.







ACCESSIBILITY - PHYSICALLY DISABLED

Information desk: there is none	Height of the shop directory:
	loors of shops. From any of the ground and the first floor are accessible via the
Lifts	No. of lifts: 1, connects all floors
Route: accessible up to the door of the lift	Height of call buttons: 106 cm
Width of door: 80 cm	Width and depth of cab: 99 and 120 cm
Height of the lift buttons: 110-120 cm	Height of handrail: 83 cm
	d unisex cubicle located on basement
floor -1. It is clearly marked with the IS	A logo (International Symbol of Access)
on both the bathroom and cubicle do	ors. The door to the adapted cubicle is
	from the security or maintenance staff.
Door: Inward opening with a width of 74 cm	Clear turning circle inside (diameter): Ø 150 cm
Toilet: flushes using a pressure sys	stem .
Height of seat: 42 cm	Height of flush mechanism: 73 cm
Approach area: right hand side	Folding grab bar on the right hand
120 cm, left hand side 50 cm, front 90 cm	side at a height of 64-80 cm
Folding grab bar on the left hand side at a height of 64-80 cm	0
Basin: folding grab bar on the left h	and side
Height and clearance beneath the basin: 71 cm and 45 cm	Tap: pressure system
Height of the lower edge of the mirror: 92 cm , not angled towards the basin	Height of bathroom fittings: 119 cm





Other amenities	Location		Main characteristics
Restaurant area		via lift	Access and clearance greater than 100 cm. Height of bar: ≥ 1.10 m Low tables available which allow wheelchair users to get close



ACCESSIBILITY - VISUALLY IMPAIRED

	ge height of ≤ 170 cm and a font	
	size of ≥ 1.5 cm	
	trasts with the background: yes	Text and symbols: not in relief and not in Braille
	Lifts	•
	Cab with audio signals: no	Lift buttons in contrasting colour: no
	Keypad with numbers in relief: yes	Keypad with numbers in Braille: yes



ACCESSIBILITY - HEARING IMPAIRED

l ifte

Visual signs indicating the floor and	Emerg
direction of movement, both	show
inside and outside the cab: yes	been i

Emergency button with a light to show that the emergency call has been received: via interphone, although no visual aid







OTHERS SHOPPING CENTRES

ALCALÁ NORTE	
91 406 13 48	www.ccalcalanorte.com
Calle de Alcalá, 414	Mon to Sat 10:00-22:00
Ciudad Lineal (without lift)	109, 38, 4, 48, 70, 77 and 105

ACCESS: ramp with an incline of 10%. Handrail on either side. Navigating four **15 cm** steps. Automatic opening double door.

FLOOR ACCESS: four floors connect by two sets of ramps with an incline of **10%**. Handrails. Fully accessible lift.

PARKING: 7 reserved spaces

TOILETS: located on the ground floor. Wide and spacious. Fixed grab bar and

space for transfer.

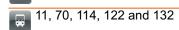
ARTURO SORIA PLAZA

91 759 97 18

www.arturosoriaplaza.es

Calle de Arturo Soria, 126

Mon to Sat 10:00-21:00 Sun 09:00-14:00



ACCESS: level entranceway. Automatic opening double door.

FLOOR ACCESS: connected via 2 fully accessible lifts. 5 floors connected via flights of stairs containing 21 steps with a height of 17 cm per floor and a handrail. Ramps with an incline of 10% with handrails.

PARKING: 4 reserved spaces

TOILETS: 2 located on the 1st floor. Doorway 66 cm. Wide and spacious. Folding grab bars and space for transfer.



OTHERS SHOPPING CENTRES

EL CORTE INGLÉS SHOPPING CENTRES







Some of the Corte Inglés shopping centres guarantee certain amenities for people with disabilities. They are the following:

- ACCESS: level entranceway or with ramp
- FLOOR ACCESS: accessible via lift.
- TOILETS: accessible and adapted with space for transfer.
- PARKING: reserved spaces
- SPECIALLY ADAPTED SHOPPING TROLLEYS

The Corte Inglés shopping centres which comply with these requisites are the following:

ARAPILES ☐ Calle de Arapiles, 10-12 ☐ Quevedo (without lift) ☐ 16, 61, 149, 122 and 132

CALLAO Plaza de Callao, 2 Callao (with lift) 1, 2, 43, 74, 146, 133, 75, 44 and 147

CAMPO DE LAS NACIONES

Avenida de los Andes, 50

104, 112 and 122

NUEVOS MINISTERIOS

Paseo de la Castellana, 71, 85

Nuevos Ministerios (with lift)

5, 14, 27, 40, 42, 147, 149 and 150

GOYA Calle de Goya, 76 y 87 Goya (with lift) 15, 21, 29, 30, 2, 43, 53, 61 and 146

LA VAGUADA Avenida de Monforte de Lemos, 36 Barrio del Pilar (without lift) 83, 128, 132 and 134 (a wheelchair lending service)

MENDEZ ÁLVARO

Calle de la Retama, 8

Méndez Álvaro (without lift)

■ 8, 102 and 148

PRECIADOS
Calle de Preciados, 1, 2, 3 y 9
Sol (with lift)

5, 15, 20, 51, 52, 53, 150, 3, 50, 75, 146, 133, 1, 2, 46, 74 and 147

PRINCESA

Calle de la Princesa, 41, 47 y 56

Argüelles (with lift)

■ 1, 2, 21, 44 and 133

SANCHINARRO Calle de Margarita de Parma, 1 Light railway line 1
María Tudor (with lift) 172 L, 172 SF and 173. Display counters are of adequate height. Accessible changing range. Hagring impaired (papers mic lift)

quate height. Accessible changing rooms. Hearing impaired (panoramic lift).

SERRANO Calle de Serrano, 47 and 52 Serrano (without lift)

1, 9, 19, 51, 74, 21 and 53

VISTA ALEGRE

Avenida Plaza de toros, s/n

Vista Alegre (without lift)

17, 34 and 35







OTHERS SHOPPING CENTRES

FNAC (C) 91 759 97 18 (D) www.fnac.es Calle de Preciados, 28 (E) Mon to Sat 10:00-21:30 Sun 12:00-21:30 (E) Callao (with lift) 1, 2, 44, 46, 74, 75, 133, 146 and 147

ACCESS: level entranceway. Manual door, heavy.

FLOOR ACCESS: seven floors connected by two sets of ramps with an incline of 10%. Handrails. Fully accessible lift. Request use of lift from security staff.

PARKING: no public parking available

TOILETS: top floor. Wide and spacious. Toilet with grab bars and space for transfer. Request access from security staff.

LA ALBUFERA

(5) 91 381 43 26

www.ccalbufera.es

Avenida de la Albufera, 153

Mon to Sat 10:00 - 22:00

Portazgo (without lift)

54, 58, 103, 136

ACCESS: (recommended access via Avenida de la Albufera) level entranceway. Double automatic doors.

FLOOR ACCESS: five floors connected by flights of stairs of **28** steps with a height of **17 cm** with handrails on either side. There are also escalators. Fully accessible lift.

PARKING: no reserved parking spaces

TOILETS: 2 on ground floor. Wide and spacious. Toilet with fixed and folding grab bars and space for transfer.

LA ESQUINA DEL BERNABÉU

91 759 97 18

www.laesquinadelbernabeu.com

Avenida de Concha Espina, 1

Mon to Sat 10:00 - 21:00

Santiago Bernabéu (without lift)

14, 27, 40, 43, 12, 147 and 150

ACCESS: ramp with a slight slope with handrails used to navigate different sets of steps. Double automatic doors.

FLOOR ACCESS: three floors connected by flights of stairs of 22 steps with a height of 18 cm. 2 fully accessible lifts.

PARKING: no reserved parking spaces

TOILETS: Wide and spacious. Toilet with folding grab bar and space for transfer.



OTHERS SHOPPING CENTRES

MADRID 2 – LA VAGUADA	
91 730 10 00	www.enlavaguada.com
Avenida de Monforte de Lemos, 36	Mon to Sat 10:00 - 22:00
Barrio del Pilar ((without lift)	83, 128, 132 and 134

ACCESS: 4 level entranceways. Wide automatic doors.

FLOOR ACCESS: six floors connected via ramps with slight slope and handrails.

There is a fully accessible lift.

PARKING: There are reserved parking spaces

TOILETS: 2 unisex toilets on each floor. Wide and spacious. Toilet with folding

grab bars and space for transfer.

MADRID SUR	
91 507 97 10	Avenida de Pablo Neruda, 91-97
Mon to Sat 10:00 - 22:00	57, 136 and 144

ACCESS: (recommended entry via Calle de San Diego) level entranceway and double automatic doors.

FLOOR ACCESS: three floors connected via ramps or via 5 fully accessible lift.

PARKING: There are reserved parking spaces

TOILETS: Wide and spacious. With fixed grab bars and space for transfer.

MODA SHOPPING	
91 581 15 25	www.modashopping.com
Avenida del General Perón, 40	Mon to Sat 08:00-22:00
Santiago Bernabéu (without lift)	5, 14, 27, 40, 43, 120, 126, 147 and 150

ACCESS: level entranceway that nearest to Torre Picasso. Double doors, manually opened.

FLOOR ACCESS: four floors connected by flights of stairs with 32 steps with a height of 15 cm. With handrails. 4 lifts with a door width of 80 cm and a cab measuring 110 x 109 cm

PARKING: There are no reserved parking spaces

TOILETS: tight access. Toilet has no grab bars nor space for transfer.







OTHERS SHOPPING CENTRES

PALACIO DE HIELO	
902 20 29 30	www.palaciodehielo.com
Calle de Silvano, 77 (Avenida de Machupichu)	Bars and cafes: Mon to Sat 13:00- 22:00. Restaurants: 13:00-16:30 and 20:30-23:00. Bowling: Sun to Thu 11:00-24:00 Fri and public holidays 23:00-03:00. Mon to Sat 10:00-22:00
Canillas (without lift)	73, 112, 120, 122 and 153

ACCESS: level main entranceway.

FLOOR ACCESS: seven floors connected via lift

PARKING: There are 8 reserved parking spaces on each floor

TOILETS: on each floor. Wide and spacious. Toilet has both fixed and flexible

grab bars as well as space for transfer.

PRINCIPE PÍO	
91 758 00 40	www.ccprincipepio.com
Paseo de la Florida, s/n	Mon to Sat 10:00-22:00 Sun & Pub. Hol. 11:00-22:00 Recreatio- nal activities: Mon-Thu and Sun 10:00-01:00 Fri-Sat 10:00-03:00
Principe Pío (without lift)	25, 33, 39, 41, 46, 75, 138

ACCESS: level entranceway. Wide, manually opened doors.

FLOOR ACCESS: three floors connected by flights of stairs of 23 steps with a

height of **17 cm**. A number of fully accessible lifts. **PARKING**: A number of reserved parking spaces

TOILETS: Wide and spacious. Toilet with flexible grab bars as well as space for

transfer

VALDEBERNARDO	
91 751 04 23	www.modashopping.com
Bulevar José Prat, 35	Mon to Fri 08:00-22:00
Valdebernardo (with lift)	8 and 71

ACCESS: level entranceway. Double manually opened doors.

FLOOR ACCESS: three floors connected via escalator and a ramp with an incline of 12% and handrails on either side. One fully accessible lift.


PARKING: 4 reserved parking spaces in underground parking

TOILETS: 2. Wide and spacious. With fixed grab bars.











RECREATIONAL ACTIVITIES	323
1. City Tour Madrid Tourist Bus	. 325
2. Teleférico Madrid	
3. Zoo Acuarium Madrid	. 335





CITYTOUR MADRID TOURIST BUS INFO CENTRE AND TICKET SALES

Calle Felipe IV, s/n
(Between the Prado Museum and the Ritz Hotel)
28014 Madrid

Telephone: 91 751 72 28 Fax: 91 751 72 29

Web: www.madridcitytour.es

Bus Times:

High season (March to October): from 09:00 to 22:00. Low season (November to February): from 10:00 to 18:00

Ticket Sales: aboard the buses, at the Madrid City Tour Information and Ticket Sales Centre (Calle Felipe IV), at Juliá Travel (Plaza de España, 7), www.madridcitytour.es, www.alsa.es, www.juliatravel.com, at hotels, via online travel agencies, etc.

CUSTOMER SERVICE

- Guide dogs and assistance dogs are permitted.
- At the official ticket sales desk, brochures that describe the tour in Spanish Braille are available as are magnetic induction loops (the brochures must be returned and are not for sale and ID must be left as a security deposit).
- None of the customer service staff has any knowledge of Spanish Sign Language (SSL).

GUIDED TOURS

- During the tour, visitors are provided earphones to learn about the history of the monuments and about the streets that they are walking through.
- Audio guides are available in 14 languages: Spanish, English, Portuguese, German, Italian, French, Japanese, Russian, etc.
- Children's audio guides are also available in Spanish and English.
- Visitors can depart from any of the designated Madrid City Tour stops.
- The Madrid City Tour ticket allows visitors to get on and off the bus as many times as they like, or change to another route, and can be used as many times as visitors like throughout the day and within Madrid City Tour operating hours.
- The bus has two floors, the upper floor acts as a panoramic viewing platform (open-top during the summer months with a canvas roof in place during the winter).
- All buses are staffed by a guide/customer care representative.
- Free Wi-Fi on all buses.
- Buses: There are two models of bus: "UNVI" and "AYATS", both share similar characteristics, although one has an additional 5 cm overhead clearance when the roof/canvas is in place.



TOURIST ROUTES

Route 1 (approx. length 80 mins): Under Felipe III and Felipe IV, the city was gentrified and grew, and with the arrival of the Bourbon dynasty came new architectural and cultural tendencies. It was during their reign that we see the construction of the Royal Palace, the Paseo del Prado and the Puerta de Alcalá.

The tour follows the Gran Vía, the city's major thoroughfare that dates back to the first half of the 20th Century, unique for its rich architectural diversity, and the Belle Epoque, that saw the building of the Madrid Casino and the Palace Hotel.

(*) There is an extended tour with two daily departures (morning and afternoon) which takes Route 1 visitors as far as Madrid Río and the Faro de la Moncloa. Departing from the Prado Museum.

(**) From 6 June to 15 September, there is a night tour available with no stops and it departs at 22:00 from the Prado Museum.

Route 2 (approx. length 65 mins): The 19th Century was a period of great growth for Madrid with the construction of the Barrio de Salamanca, a residential district that was originally home to the growing bourgeoisie, and where today visitors can find stores and boutiques from top Spanish and international designers. It marked the construction of the Paseo de la Castellana, where the city converts from stately town houses to high-rises of great intrinsic architectural value and which today makes Madrid one of the most cosmopolitan, attractive and modern cities in Europe.

(*) There is an extended tour with two daily departures (morning and afternoon) which takes Route 2 visitors as far as the Las Ventas Bullring and Cuatro Torres.



ACCESSIBILITY - PHYSICALLY DISABLED

Ticket sales kiosk. Located in middle : Ticket sales counter. Height of of pavement in Calle Felipe IV, without counter 130 - 135 cm due to the impeding lateral clearance. The pavement has a 6.9% incline.

slope of the street. Wheelchair users are unable to approach from the front.

It provides 10 guides in Braille as well as 6 portable magnetic induction loops.

Access: Wheelchair users can get on both models of bus using the rear door by way of an automatic ramp. The ramp is 101 cm in length 1.02 m wide with a variable incline of between 10.5 % and 14 % depending on the height of the pavement. The doorway has a clearance width of 1.20 m

Users can ask for the ramp to be unfolded by pressing on a button located on the outside of the bus (next to the door) or from inside the bus in the area reserved for wheelchair users.

The vehicle is equipped with a "kneeling" system to assist people with reduced mobility (PRM) when getting on and off the bus. The step to get onto the bus can vary in height from 23 cm to 30 cm.

Area reserved for wheelchair users: yes, clearly indicated with the international accessibility sign (ISA). In both models, wheelchair users travel facing the back of the bus.

MADRID FOR ALL





CITYTOUR MADRID TOURIST BUS

UNVI: the space is 74 cm wide by 130 cm deep with a lateral approach area of 87 cm. It is equipped with a back support for the wheelchair, a seatbelt, a horizontal grab bar on the left hand side at a height of 81 cm.

AYATS: the space is **75 cm** wide by **120 cm** deep with a lateral approach area of 120 cm. It is equipped with a back support for the wheelchair, a seatbelt, a horizontal grab bar on the left hand side at a height of 71 cm.

Grab bars: there are vertical and overhead grab bars along the whole length of the bus.

Stop request buttons: within arms reach of passengers when seated at a minimum height of 78 - 80 cm and a maximum height of 1.20 - 1.43 m.

Access to upper deck: via 2 spiral staircases – the one at the front for going up, the one at the rear for coming down. Steps are between 20 cm and 25 cm high with a depth of between 24 and 26 cm.

Other services: There are no toilet facilities. There are no seats reserved for people with reduced mobility (PRM).



ACCESSIBILITY - VISUALLY IMPAIRED

Information: An information brochure is available and it outlines routes, highlighting stops and operating times. It is available in Spanish and English. There is also a brochure that describes the stops, and this is available in Spanish, English, French, Italian, German, Portuguese, Russian and Japanese.

A message about upcoming stops and any connections with the other route come out over the PA system according to the language selected.

Grab bars and overhead bars: they are in contrasting vellow, and are easy to identify by the visually impaired.

There is no reserved seating for people with guide dogs.

Main etaire

Maii Staii S	
	Side protection skirting board of
non-slip strip in a contrasting	≥ 12 cm on both sides: only
colour: yes	on one side
Steps have a riser: yes	All steps are the same height:
	yes
Steps have nosing: no	•
	Handrail on either side: yes
blocked off: yes	•
	Handrail extends at top and
half-landings: yes	bottom of stairs: no
Distinctively textured and contrastingly coloured strip at the top	
and bottom of the stairs: no	







ACCESIBILIDAD AUDITIVA

Information: there are no screens indicating upcoming stops and any connections with the other route.

Technical Assistance: all buses are equipped with a magnetic induction loop and these can be collected from the official ticket sales kiosk.







TELEFÉRICO, MADRID GRUPO PARQUES REUNIDOS, S.A.

Casa de Campo, s/n 28011 Madrid

Telephone: 91 523 97 93

Opening times: The Cable car is constantly operational, in other words, in a matter of seconds, you can climb into one of the cable cars. The last cable cars depart from each station 15 minutes prior to the official closing time. Too see the official opening and closing times, please check the web page as times vary according to the time of year

Web: www.teleferico.com

Metro with lift: Argüelles, Lines 3, 4 and 6
Rosales, Batán y Lago, line 10 Casa de
Campo

Bus: Rosales: 21 and 74 and Casa de Campo: 33

Accessible Parking: Public parking is available at both stations – until maximum capacity is reached

GENERAL INFORMATION

- The Cable car is an ingenious and environmentally friendly means of overhead transport that links the city centre with Madrid's main greenbelt areas, the Casa de Campo.
- The ride (single or return) can be taken in either direction from the Pintor Rosales and Casa de Campo cable car stations. The cable car provides spectacular, unparallel views of Madrid.
- The cable car uses a dual-cable system. There are a total of **80 cable** cars, each one can hold up to a maximum of five people, travelling a distance of **2,457 metres**, reaching a maximum height of **40 metres**. Inside the car, children's pushchairs or wheelchairs must be folded.
- The motor station stands at **627 metres** above sea level and the tension station at **651 metres**. It can transport a maximum of **1,200 passengers** per hour, travelling at a speed of **3.5** metres per second, taking just **11 minutes** to go from one station to the next.

328 <u>MADRID FOR ALL</u> <u>ACCESSIBLE TOURISM GUIDE</u> 329



- Neither of the stations is accessible, although both have specially adapted toilet facilities. The most feasible way to access the cable car is via the Casa de Campo as there is an accessible route without steps from the parking area and the street to the station whereas at Pintor Rosales, there are individual steps that need to be navigated.
- The "Casa de Campo" station hosts both restaurants and the cable car observation deck, but these are not accessible, as stairs must be navigated to get up to the first floor.
- Cable car: the door is partly made of glass, outward opening with a clearance width of 60 cm. At the centre cable car is a vertical grab bar that goes from the floor to the ceiling.
- To enter the cable car, there is a **30 cm** high step.

CUSTOMER CARE AND OTHER USEFUL INFORMATION

- Customer care personnel speak Spanish Sign Language (SSL).
- Assistance dogs are allowed.
- Requests to carry out any specially adapted organized activities should be made beforehand via the general information number or via email.
- There is an emergency evacuation plan in place that takes into consideration individuals with disabilities.

ACCESS AND CUSTOMER CARE AREA: "PINTOR ROSALES" (STATION NOT ACCESSIBLE DUE TO STAIRS AT THE **ENTRANCEWAY)**

- The entrance to the station is level with the street with a clearance width of 2 m.
- The main entrance to the station has a number of **13 cm** high steps, with no alternative ramp access so visitors are advised to enter via the station "exit", where there are only three steps of the same characteristics.
- There is a double, outward opening glass door with a clearance width of 96 cm. They are not marked with double horizontal stripes or the logo in contrasting colours but remain open during opening hours.
- There is an accessible route that takes passengers straight to the customer care desk.
- At the customer care desk, there is sufficient room for wheelchairs to freely manoeuvre, the flooring is all the same type and there are no objects jutting out that could cause injury.
- The ticket counter is located in the ground floor foyer and is accessible.
- The ticket counter has safety glass and is not equipped with a magnetic induc-
- The ticket counter is at a height of **98 cm**, and is not adapted for wheelchair users.





ACCESS AND CUSTOMER CARE AREA: "CASA DE CAMPO" (FEASIBLE, ACCESS IS LEVEL WITH THE STREET BUT PUBLIC AREAS, SUCH AS RESTAURANTS AND THE OBSER-**VATION DECK ARE NOT ACCESSIBLE DUE TO THE STAIRS** AND THERE IS NO OTHER ACCESSIBLE ROUTE TO REACH THEM)

- There are pavements leading straight to the entrance. From the parking area, there is a compact-dirt path leading to the station. The path has a maximum clearance width of 2 m, is 300 m long with a slope that varies from a 3.5 % to a **6.9** % incline.
- There is a double, outward opening glass door with a clearance width of 96 cm. They are not marked with double horizontal stripes or the logo in contrasting colours but remain open during opening hours.
- There is an accessible route that takes passengers straight to the customer care desk.
- At the customer care desk, there is sufficient room for wheelchairs to freely manoeuvre, the flooring is all the same type and there are no objects jutting out that could cause injury.
- The ticket counter is located on the 1st floor of the station building but PRMs are attended to at the information and photography desk in the ground floor foyer and is accessible.
- The ticket counter doubles as the buffet cash desk, located on the first floor and is not equipped with a magnetic induction loop.
- The PRM ticket counter and the photo sales desk have a height of **98 cm** and are not adapted for wheelchair users.



ACCESSIBILITY - PHYSICALLY DISABLED

Adapted Activity

Wheelchair users can access the cable cars with the help of cable car staff as long as they can be transferred to another seat given that wheelchairs only fit if folded up. Wheelchairs can also be left with customer care staff while on the cable car.

Can the adapted activity be carried out Has the equipment used been by PRMs: yes, with the help of staff or specially adapted to be used by the PRM's helper, and taking into account the information contained above.

people with reduced mobility (PRM): no, but users can enter the cabins at their own pace, and once settled in, the cabin then automatically connects to the cable and departs.

330





ROUTE



Advisor de Marco de la destada de la	° =
	Total number of adapted toilets: 2,
cubicle at "Casa de Campo"	an adapted toilet cubicle for each sex
Location: next to building entrance	Ground floor - accessible
Bathroom door: outward opening with	Cubicle door: inward opening with a
a clearance width of 98 cm	width of 94 cm
Clear turning circle inside (diameter):	Ø 150 cm
Toilet	
Seat height: 45 cm	Height of flush mechanism: 90 cm
Approach area: left hand side 185 cm	Grab bar on the right hand side:
and front 117 cm	none
Folding grab bar on the left hand side:	50 – 70 cm
Basin	•
Height and clearance beneath the	Tap: mixer tap easy to use
basin: 79 cm and 20 cm	• • • • • • • • • • • • • • • • • • •
Height of the lower edge of the mirror:	Min. and max. height of bathroom
	fittings: 90 cm
	-

Other amenities	Location	Access	Main characteristics
Parking - Pintor Rosales	Outdoor	Not accessible given the steep slope and the numerous steps that must first be navigated to get to the station	Type of surface: asphalt and compact dirt, graded and non-slip Number of parking spaces reserved for people with reduced mobility (PRM): 0 Length and width of parking space: 220 cm and 450 cm Do parking spaces have a lateral approach area of 120 cm: no Lateral approach area clearly marked on floor: no
Parking - Casa de Campo	Outdoor	Accessible	There is a 300 m compact dirt path running from the parking area to the station with a slope that varies from a 3.5 % to a 6.9 % incline. Type of surface: asphalt and compact dirt, graded and non-slip Number of parking spaces reserved for people with reduced mobility (PRM): 0 Length and width of parking space: 220 cm and 450 cm

			Do parking spaces have a lateral approach area of 120 cm: no Lateral approach area clearly marked on floor: No
Cafeteria / restaurant – Casa de Campo	1st floor	accessible due to stairs	Braille menu: No Height of cafeteria bar: 112 cm Height of buffet bar: 90 cm Height of table: 71 cm Height beneath table 70 cm Width beneath table: 63 cm Depth beneath table: 70 cm
Souvenir store – Casa de Campo	Ground floor		Type of counter: a single height Sufficient room for wheelchairs to freely manoeuvre: Yes





ACCESSIBILITY - VISUALLY IMPAIRED -

Adapted Activity

Visually impaired visitors have no problem getting on or off the cable car. An audio guide is available in three languages and practically describes the whole of the trip.

Can the adapted activity be carried out by the visually impaired: **yes**, with the help of the visually impaired: **no** by staff or their helper.

Has any equipment used been adapted so that it can be used

Information provided and Signage

There is an information brochure available about adapted activities. It is available in a number of languages.

Signs the same size: yes, average height of 170 cm and a font size of 3 cm

Lettering in a colour which Text and symbols: not in relief contrasts with the background: and not in Braille yes

Comments: Signage is scarce at both stations, with obligatory toilet, entrance and emergency exits the only ones to be signposted.





Main stairs (indoors at the Cas	a de Campo station)
	Side protection skirting board of
non-slip strip in a contrasting	≥ 12 cm on both sides: only
colour: no	on one side
Steps have a riser: yes	All steps are the same height:
	yes
Steps have nosing: no	0
The space under the stairs is	Handrail on either side: yes
blocked off: yes	•
Continuous handrails on	Handrail extends at top and
half-landings: no	bottom of stairs: no
Distinctively textured and contras	tingly coloured strip at the top
and bottom of the stairs: no	
Emergency System	
Audible alarm system in place in	case of emergency: ves



ACCESSIBILITY - HEARING IMPAIRED

Adapted Activity

Hearing-impaired visitors have no problem getting on or off the cable car.

Emergency alarm systems with visual alerts: no

There are no written materials availab	le describing the trip.
Can the adapted activity be carried	Has any equipment used been
out by the hearing impaired: yes,	adapted so that it can be used by the
with the help of staff or their helper	hearing impaired: no
Communal WCs	•
Door lock with visual aid to indicate	Cubicle doors with a gap underneath
either free or occupied: no	to see if there is someone inside: no
Emorgonov ovetom	







ZOO ACUARIUM MADRID



ZOO ACUARIUM MADRID

Casa de Campo, s/n 28011 Madrid

Telephone: 902 345 014

Web: www.zoomadrid.com

Opening times: In Winter, every day from 10:30 to

In summer, every day from 10:30 to 20:30

Metro with lift: Príncipe Pío, Lines 10 & 6 and

GENERAL INFORMATION

It dates back to 1774 when Carlos III ordered the construction of an animal park along the Cuesta Moyano. At the end of the 18th Century, the facilities were moved to the corner of the Buen Retiro Park. In 1884, it became the property of Luis Cabañas and then in 1967, Madrid City Hall sent out a call for tenders for the construction of a zoo in the Casa de Campo. Madrid Zoo is all on one level. Moving between the different sections is feasible using alternative ramps, with the exception of the aquarium, which is accessible via a lift.

Bus: 33

CUSTOMER CARE

- Customer care staff do not know Spanish Sign Language (SSL), with the exception of one member of staff who is the speech therapist at the Zoo.
- Assistance dogs are permitted.
- The guided tours are specially adapted for People with Reduced Mobility (PRM).
- Wheelchairs are loaned to People with Reduced Mobility (PRM).
- Electric buggies can be rented for getting around the park for two or four people.
- There is an emergency evacuation plan in place that takes into consideration individuals with disabilities.

GUIDED TOURS

- Guided tours are available for groups of people with disabilities upon prior
- Requests to carry out any specially adapted activities should be made via the following telephone number 902 345 014.



ACCESS AND CUSTOMER CARE AREA

- The entrance to the Zoo / Aquarium is level with the street with a clearance width of > 2 m.
- The main entranceway is accessible and is all on one level.
- There are 5 identical outward opening iron doors with a clearance width of **90 cm**. They remain open for the duration of the opening hours.
- Behind each door is a ticket counter comprising a small window made of reinforced glass that is not equipped with a magnetic induction loop o facilitate communication for people using hearing aids.
- The ticket counter is at a height of **1.06 m**, and is not adapted for wheelchair users.
- Visitors than have to make their way along a walkway, and when they get to the end, they are given their ticket. The special entranceway for wheelchair users has a clearance width of **1.65 m**, while the rest of the visitors must go through the turnstiles.



ACCESSIBILITY - PHYSICALLY DISABLED

Tours around the park	
Pedestrian paths	
Surface of the path: cobbled and cement paving slabs	Type of surfacing: uniform and slip proof
Lateral curb and height: both sides 9 cm and 20 cm	Lateral curb along the length of the paths: yes
Handrails on raised walkways: no raised walkways	Drainage system in place to avoid puddles forming: yes
Max and min. elevation of paths: max. 6.9 % min. 3.5 % incline	Average transversal elevation of paths: ≤ 2 %
Clearance width of the paths: ≥ 2.5 m	Diameter of areas for changing direction: ≥ 1.5 m
Is there a path that can be used by	Specify type of vehicle: electric
vehicles: yes, rental buggies can use	buggy for two or four people
pedestrian paths	•
Rest areas	
Rest area with benches and tables: yes	Location of rest areas: along the whole route
Type of route: accessible	Urban furniture: fixed tables and benches with no back support or armrests, fountains and wastepaper baskets
Tables can be approached from the front by wheelchair users: yes , but only at the ends	Rest areas encroach on pedestrian paths: no







ZOO ACUARIUM MADRID

Toilet

There are five specially adapted toilet cubicles for wheelchair users, one at the entrance, one next to the feline enclosure, one near the gorilla enclosure, one in the dolphinarium and another next to the Kibanda restaurant. They are marked with the International Accessibility Symbol (ISA) and are reached along an accessible route

The specially adapted toilets are cubicles, although the position of the grab bars are different. The most suitably adapted toilet is the one in the Kibanda restaurant

restaurant.	
Toilet kibanda Restaurant	Total number of adapted toilets: 1
Is it marked with the ISA logo: no	0
Door: outward opening with a	Clear turning circle inside (diameter):
clearance width of 90 cm	Ø 150 cm
Type of doorknob: handle	Bolt can be opened from the outside:
	none
Type of lighting: sensor activated	Inside is there an emergency alarm
	button to call for assistance: no
Basin	o 0 0
Location: within the cubicle	Tap: mixer tap easy to use
Clearance height beneath the	Clearance depth beneath basin:
basin: 77 cm	18 cm with base
Height of the lower edge of the mirror:	
86 cm, not angled	fittings: 108 cm and 125 cm
Toilet	
Approach area: left hand side	Seat height: 39 cm
≥ 90 cm and front 150 cm	0 0
Type and height of flush mechanism:	Folding grab bar on the right hand
with receptacle at height of 74 cm	side: 60 – 77 cm
Folding grab bar on the left hand side:	Distance between bars: 82 cm
60 – 77 cm	0 0

Other amenities	Location	Access	Main characteristics
Observatory	On tour of the facilities	Accessible	Description: A facility with many windows, used to observe vultures and other birds of prey. Route to the attraction: accessible Spaces reserved for people with reduced mobility (PRM): there are two spaces with two low-lying windows that allow for lateral views from a wheelchair, at a height of 80 cm, and with a width of 1.60 m and a horizontal floor.







338

			Products to assist people with
			sensorial disabilities: no
Restaurant	American		Braille menu: No
Kibanda	Fauna Zone	ramp	Height of bar: 113 cm
	(towards end	(described	Height of table: 75 cm
	of the tour)	earlier)	Height beneath table 66 cm
			Width beneath table: 99 cm
			Depth beneath table: 70 cm
Souvenir	In the	Accessible	Type of counter: a single height
store	Aquarium		Height of counter: 75 cm
			Sufficient room for wheelchairs to
			freely manoeuvre: yes
Dolphinarium	On tour of	Accessible	Description: an open-air
	the facilities		amphitheatre with stands.
			Route to the attraction: accessible
			Spaces reserved for people with
			reduced mobility (PRM): there are
			four spaces located near the
			entrance, clearly marked with a
			SIA, 90 cm wide and a depth of
			1.25 m – the floor is horizontal.
			Products to assist people with
			sensorial disabilities: no
Sea lion	On the tour	Accessible	Description: an open-air
exhibition	of the		amphitheatre with stands.
	facilities		Route to the attraction: accessible
			Spaces reserved for people with
			reduced mobility (PRM): there are
			four spaces located near the
			entrance, clearly marked with a
			SIA, 90 cm wide and a depth of
			1.25 m – the floor is horizontal.
			Products to assist people with
			sensory disabilities: no
Aquarium	On tour of	Accessible	Description: access to the
7 14 000110111	the facilities	, , , , , , , , , , , , , , , , , , , ,	aquarium through a double swing
			door, each with a clearance width
			of 95 cm
			Route to the attraction: accessible
			Height of glass fronts: 20 cm and
			70 cm
			Height of information boards:
			70 – 90 cm and 2.5 m.
			Spaces reserved for people with
			reduced mobility (PRM) in the main
			hall: no , they are given a space in
			the front row of the stands.
			Products to assist people with
			sensorial disabilities: no
			CONSTITUTION INCOME





ACCESSIBILITY - VISUALLY IMPAIRED -

Tours around the park	
Pedestrian paths	•
Surface of the path: cobbled and cement paving slabs	Type of surfacing: uniform and slip proof
Lateral curb and height: both sides 9 cm and 20 cm	Lateral curb along the length of the paths: yes
Handrails on raised walkways: no raised walkways	Drainage system in place to avoid puddles forming: yes
Max and min. elevation of paths: max. 6.9 % min. 3.5 % incline	Average transversal elevation of paths: ≤ 2 %
Is there a path that can be used	Specify type of vehicle: electric
by vehicles: yes , rental buggies can use pedestrian paths	buggy for two or four people
Are there accessible references for	the visually impaired
Guiding borders to mark the	Podotactile floors to warn of
route: no	unevenness: no
Plans in relief with information in Braille: no	Other resources available to the visually impaired: no
Information provided and Sign	age
	available that describes the diffe-
Signs the same size: yes , average font size of 14 cm	ge height of 60 and 120 cm and a
Lettering in a colour which	Text and symbols: not in relief
contrasts with the background:	and not in Braille
yes	0 0





ACCESSIBILITY - HEARING IMPAIRED

Information and Guidance

Signage providing information and Signage easily identifiable: **yes**

directions: yes

Brochure containing the suggested route of the tour and location of the different attractions: yes, these are handed out at the ticket counter

Communal WCs

Door lock with visual aid to indicate either free or occupied: **yes**Cubicle doors with a gap underneath to see if there is someone inside: **yes**

340 MADRID FOR ALL







RESTAURANTS



RESTAURANTS	341
Establishments visited	
1. Baby Beef Rubaiyat y Porto Rubaiyat	343
2. San Antón Market	349
3. San Miguel Market	355
4. Restaurant Cinco Jotas	357
5. Restaurant Bokado	359
6. Restaurant El Corte Inglés Plaza Callao	363
7. Restaurant El Corte Inglés Calle Goya 85-87 "La Máquina"	365
8. Restaurant El Corte Inglés Calle Goya 76	367
9. Restaurant El Corte Inglés Calle Preciados	
10. Restaurant Garbo	
11. Restaurant Ginos Calle Fuencarral	373
12. Restaurant Singularis Museo Reina Sofía	
13. Restaurant The Wok Calle Virgen de los Peligros	
14. Restaurant VIPS Calle Alcalá	
15. Restaurant VIPS Calle Fuencarral	
16. Restaurant VIPS Calle Génova	
17. Restaurant VIPS Plaza Cánovas del Castillo	
18. Starbucks Coffee Calle Fuencarral	
19. Starbucks Coffee Calle Infantas	
20. TapasBar Restaurant	39 [,]
Establecimientos obtenidos de fuentes secundarias	
20. Alborán	
21. Aynaelda	
22. Colonial Norte	
23. El Gran Barril	
24. Grupo Vips (Ginos, Vips, Tío Pepe, The Wok, Tgi friday's)	
25. McDonald's	
26. Public	
27. Samarkanda	39!







EEF RUBAIYAT AND PORTO RUBAIYAT



BABY BEEF RUBAIYAT Y PORTO RUBAIYAT

Calle Juan Ramón Jiménez, 37 28036 Madrid

Telephone: 91 359 10 00

Web: www.rubaiyat.es

Opening times: Monday to Sunday from 13:30 to

16:00 and from 21:00 to midnight.

Non-accessible Metro: Cuzco, Line 10

Bus: 5, 11, 27, 40, 147,150 and N20

TYPE OF CUISINE

Brazilian cuisine specialising in meats, fish and seafood.

GENERAL INFORMATION

- One of the most popular restaurants in Brazil opens its doors to Madrid hoping to become the city's culinary reference for meat. The Rubaiyat Madrid Restaurant continues in the footsteps of its sister restaurants on the other side of the Atlantic with wonderfully spacious, open-plan premises that are well lit and can hold up to 160 diners.
- The restaurant has two dining rooms. The "Baby Beef Rubaiyat", specialising in meats is on the ground floor. "Porto Rubaiyat", specialising in fish and seafood is on floor -1. Both floors can be accessed via lift or stairs.

CUSTOMER CARE AND OTHER USEFUL INFORMATION

- Gluten-free menus available.
- Diabetics' menu available.
- Vegetarian menu not available.
- Menu in Braille not available.
- Customer care staff do not know Spanish Sign Language (SSL).
- Assistance dogs allowed.
- There is no emergency evacuation plan in place that takes into account individuals with disabilities.



ACCESS

- The entranceway to the restaurant is level with the street. It has a clearance width of > 1.20 m.
- At the main entrance to the restaurant, there are four steps but there is an alternative ramp available.
- The ramp is 6 m long with a 10.5% incline. It has a clearance with of 1 m with a handrail on one side that does not extend past either end of the ramp. It does not have a side-protection skirting board and neither ends of the ramp have a distinctively textured and contrastingly coloured strip to warn of the change in gradient.
- The restaurant is accessed through two sets of double, glass outward-opening doors. Each individual door has a clearance width of **73 cm**. Each door has the restaurant logo in red. The distance between the sets of doors is **1.40 m**.
- There is an accessible route that takes diners straight to the bar and reception area.



ACCESSIBILITY - PHYSICALLY DISABLED

Restaurant / Terrace		
Location and access:		
The bar is located on the ground floor and is accessible via the ramp		
described under the heading ACCES	S	
Changes in floor level: no	Minimum manoeuvring space: > 120 cm	
Type of floor: uniform and non-slip	Carpeted floor: no	
Dual level bar: no	Height of non-adapted bar: 110 cm	
Bar with benches: yes, removable	Max. and min. height of the benches: 80 cm	
Baby Beef Rubaiyat and Porto Rub	paiyat Dining Room	
	Location and access:	
	is located on the ground floor and is	
Location and access: The Baby Beef Rubaiyat dining room accessible via the main entrance. The	e Porto Rabaiyat dining room is located	
Location and access: The Baby Beef Rubaiyat dining room accessible via the main entrance. The on floor -1 and is accessible via the li	e Porto Rabaiyat dining room is located	
Location and access: The Baby Beef Rubaiyat dining room accessible via the main entrance. The	e Porto Rabaiyat dining room is located	
Location and access: The Baby Beef Rubaiyat dining room accessible via the main entrance. The on floor -1 and is accessible via the li	e Porto Rabaiyat dining room is located ft Minimum manoeuvring space: > 120 cm Carpeted floor: no and does not	
Location and access: The Baby Beef Rubaiyat dining room accessible via the main entrance. The on floor -1 and is accessible via the li Changes in floor level: no Type of floor: uniform and non-slip	e Porto Rabaiyat dining room is located ft Minimum manoeuvring space: > 120 cm Carpeted floor: no and does not impede the movement of wheelchairs	
Location and access: The Baby Beef Rubaiyat dining room accessible via the main entrance. The on floor -1 and is accessible via the li Changes in floor level: no Type of floor: uniform and non-slip Type of tables: moveable, round or	e Porto Rabaiyat dining room is located ft Minimum manoeuvring space: > 120 cm Carpeted floor: no and does not impede the movement of wheelchairs Wheelchair approach area of tables:	
Location and access: The Baby Beef Rubaiyat dining room accessible via the main entrance. The on floor -1 and is accessible via the li Changes in floor level: no Type of floor: uniform and non-slip	e Porto Rabaiyat dining room is located ft Minimum manoeuvring space: > 120 cm Carpeted floor: no and does not impede the movement of wheelchairs	
Location and access: The Baby Beef Rubaiyat dining room accessible via the main entrance. The on floor -1 and is accessible via the li Changes in floor level: no Type of floor: uniform and non-slip Type of tables: moveable, round or	e Porto Rabaiyat dining room is located ft Minimum manoeuvring space: > 120 cm Carpeted floor: no and does not impede the movement of wheelchairs Wheelchair approach area of tables: from the front, but only with the	
Location and access: The Baby Beef Rubaiyat dining room accessible via the main entrance. The on floor -1 and is accessible via the li Changes in floor level: no Type of floor: uniform and non-slip Type of tables: moveable, round or square with a central leg	e Porto Rabaiyat dining room is located ft Minimum manoeuvring space: > 120 cm Carpeted floor: no and does not impede the movement of wheelchairs Wheelchair approach area of tables: from the front, but only with the square tables	



Self-service bar	9 0 0
Accessible	Wheelchair approach area of tables:
	front
Lift no. 1 Panoramic	•
Floors served: ground floor and floor -1	Accessible up to the door
Height of call buttons: 118 cm	Width of door: 80 cm
Width and depth of cab: 86 cm and	Min. and max. height of the lift
130 cm	buttons: 94 cm
Height of handrail: 93 cm	Mirror opposite the door: no, lift is panoramic
Adapted toilets	No. of adapted toilets: 3
There are three adapted cubicles for w characteristics, one on the ground floo are indicated by the International Sym- accessible.	r, the remaining two on floor -1. They
The adapted cubicle on the ground flo	or is independent while those on
floor -1 are part of the men's and wom	en's toilets. The cubicle on the ground
floor is the most spacious one.	
Location: ground floor and floor -1 and	are indicated by the ISA symbol
Accessible from the ground floor	
Toilet door: none	Cubicle door: swing door with a width of 85 cm
Clear turning circle inside (diameter):	ð 125 cm
Toilet:	•
Seat height: 49 cm	Height of flush mechanism: 103 cm
Approach area: right hand side	Folding grab bar on the right hand
125 cm and front 100 cm	side at a height of 83 cm
L-shaped grab bar on the left hand side: 83 cm	Distance between bars: 71 cm
Basin:	0 0
Height and clearance beneath the basin: 76 cm and 38 cm	Tap: mixer tap
Height of the lower edge of the mirror:	Height of bathroom fittings: 130 cm

and 135 cm



MADRID FOR ALL _______ ACCESSIBLE TOURISM GUIDE ______ 345

none





Other amenities	Location	Access	Main characteristics
		accessible	Restaurant parking is located in another building at Calle Juan Hurtado de Mendoza. A car valet service is available.
Terrace		accessible as there are steps	Suitable space for manoeuvring wheelchairs: no, can only be reached via stairs. Round and square tables with a central leg



ACCESSIBILITY - VISUALLY IMPAIRED

Location and accessibility:

The bar is located on the ground floor just past the main door.

There is an accessible route that takes diners straight to the bar.

	There is all accessible route that	takes differs straight to the bar.
	Door in a contrasting colour: no	
		contrasting colour: yes
	Changes in level: no	Type of floor: uniform and
	•	on-slip
Ī	Carpeted: no, and it does not	Protruding objects: none
	impede movement by the	• •
	visually impaired	0 0 0
Ī	Uniform lighting: yes	Bar with spotlights: yes
	Changes in level: no Carpeted: no, and it does not impede movement by the visually impaired	Type of floor: uniform and on-slip Protruding objects: none

Dining room

Location and accessibility:

The Baby Beef Rubaiyat dining room is located on the ground floor and is accessible via the main entrance. The Porto Rabaiyat dining room is located on floor -1 and is accessible via the lift or stairs.

Stall 5.	
Door in a contrasting colour: no	
	contrasting colour: yes
Changes in level: no	Type of floor: uniform and
-	non-slip





BABY BEEF RUBAIYAT AND PORTO RUBAIYAT

Carpeted: no, and it does not impede movement by the visually impaired
Uniform lighting: yes
Information and signs
Signs the same size: yes, at an average height of 165 cm

Handrail extends past top and

Signs the same size: yes, at an average height of 165 cm Lettering in a colour which Text and symbols: not in relief contrasts with the background: and not in Braille yes **Main stairs** Edge of stairs marked with a Side protection skirting board of 12 cm on both sides: ves non-slip strip in a contrasting colour: **no** Steps have a riser: yes All steps are the same height: yes Steps have nosing: no The space under the stairs is Handrail on either side: **no**, just blocked off: none on one side

half-landings: **no** bottom of stairs: **no**Distinctively textured and contrastingly coloured strip at the top and bottom of the stairs: **no**

Emergency System

Continuous handrails on

Audible alarm system in place in case of emergency: yes







ACCESSIBILITY - HEARING IMPAIRED

Restaurant Dining Room	
Round tables available: yes	Written information about daily menu: yes
Communal WCs	
Door lock with visual aid to indicate either free or occupied: no	Cubicle doors with a gap underneath to see if there is someone inside: no
Lifts	
Visual signs indicating the floor and direction of movement, both inside and outside the cab: none	Emergency button with a light to show that the emergency call has been received: none
Emergency system	
Emergency alarm systems with visual	alerts: no











SAN ANTÓN MARKET

- Calle Augusto Figueroa, 24 28004 Madrid
- **Telephone:** 91 330 07 30
- Web: www.mercadodesananton.com
- Opening times: Every day from 10:00 to midnight
- Accessible metro station: none
 - Non-accessible metro station: Chueca, Line 5
- Accessible parking: Underground parking beneath

CUSTOMER CARE AND OTHER USEFUL INFORMATION

- Gluten-free menus available.
- Diabetics' menu available.
- Vegetarian menu available.
- Diners are advised to notify the restaurant beforehand to request gluten-free, diabetics' or vegetarian menus by calling 91 330 02 94.
- Menu in Braille not available.
- Customer care staff know the Spanish Sign Language (SSL).
- Assistance dogs allowed.

ACCESS

- The entrance to the market is level with the street, on a slope with a 6.9% incline and a clearance width of 2.30 m.
- The accessible entrance is via the supermarket on Calle Augusto Figueroa, on the corner of Calle Libertad or straight from the parking area. It is clearly marked with the International Symbol of Access (ISA).
- This entrance has a clearance width of 3 m.
- The supermarket, like the rest of the establishments (food stalls, restaurants, exhibition spaces, multi-use venues and restaurant/terraces) is accessible via the lift.







ACCESSIBILITY - PHYSICALLY DISABLED

Restaurant / Terrace	
Location and access:	
The bar is located on the 3rd floor and	is accessible via the lift
Changes in floor level: no	Minimum manoeuvring space:
	120 cm
Type of floor: uniform and non-slip	Carpeted floor: no
Dual level bar: no	Height of non-adapted bar: 109 cm
Bar with benches: no	

Comments: the market's restaurant/terrace is equipped with a single adapted toilet cubicle for both sexes.

Dining room and Terrace

Location and access:

The dining room and terrace is located on the 2nd floor, the same as the restaurant, and is accessible via the lift

tadrant, and it acceptate the the	
Changes in floor level: no	Minimum manoeuvring space:
	: 120 cm
Type of floor: uniform and non-slip	Carpeted floor: no
Type of tables: moveable, round and	Wheelchair approach area of tables:
square tables with a central leg	from the front
Height of table: 78 cm	Height, depth and width of frontal
	approach area: 76 cm, 75 cm and
	34 cm

Comments: from the main foyer of the restaurant, diners can access both the dining room and the terrace and there are no steps. Furniture on the terrace comprises tables, and low stools in the shape of a cube - 40 cm x 40 cm. The minimum manoeuvring space is 120 cm.

Goods and restaurant stands

Location and access:

The goods stands are located on the ground floor and are accessible via the lift. The restaurant stands are located on the first floor and are accessible via the lift

uie iii.	
Changes in floor level: no	Minimum manoeuvring space:
	120 cm
Type of floor: uniform and non-slip	Carpeted floor: no
	Height of non-adapted bar: 119 cm
Height of adapted bar: 100 cm	Can only be approached from the
	side
Bar with benches: yes, and they are	Max and min height of the benches:
moveable	80 cm
Comments: the furniture from all estab	lishments in the market share similar
characteristics.	



ROUTE



Manoeuvring	0 0 0
Changes in floor level: no	Minimum manoeuvring space:
	120 cm
	Carpeted floor: no
Type of tables: none, only on the 1st fl	
110 cm and at one end there is a large	
table with four legs with a height of 114	4 cm
Lifts	Total number of lifts: 1
Floors served: all floors	Accessible up to the door
Height of call buttons: 120 cm	Width of door: 90 cm
Width and depth of cab: 157 and	Min. and max. height of the call
140 cm	buttons: 90 cm and 103 cm
Height of handrail: 92 cm	Mirror opposite the door: no
Adapted toilets	No. of adapted toilets: 4
Two on the ground floor next to the	On the 1st floor accessible via the lift
goods stands, and two on the 1st	• •
floor next to the restaurant stands	9 6 6
Toilet door: inward opening with a	Cubicle door: inward opening with a
width of 105 cm . Always open	width of 77 cm
Clear turning circle inside (diameter):	Ø 150 cm
Toilet:	•
Seat height: 39 cm	Height of flush mechanism: 90 cm
Approach area: left hand side 101 cm	
and front 140 cm	at a height of 79 cm
Fixed grab bar on the left hand side	Distance between bars: 74 cm
at a height of 79 cm	0 0
Basin:	0
Height and clearance beneath the	Tap: pressure tap, easy to use
basin: 76 cm and 45 cm	0 0
Height of the lower edge of the mirror:	
98 cm	108 cm and 150 cm





Other amenities	Location	Access	Main characteristics
Parking	Basement floors -1 and -2 accessed via Calle Libertad	Accessible via parking lift	Type of floor: cement, uniform and non-slip There are 2 parking space reserved for people with reduced mobility (PRM), indicated by the International Symbol of Access (ISA) on the ground. Length and width of parking space: 2.60 m and 4.90 m Do parking spaces have a lateral approach area of 130 cm: yes Lateral approach area clearly marked on floor: yes
Sala Trapezio – exhibition and multi	Floor 2	Accessible via lift	Glass door. It has a clearance width of 90 cm. Always open. Sufficient room for wheelchairs to freely manoeuvre: yes



ROUTE



ACCESSIBILITY - VISUALLY IMPAIRED ---

Restaurant, Bar - Terrace		
Location and accessibility:		
Located on the 2nd floor. From the	ne accessible market entrance.	
	to the bar, terrace and restaurant	
is accessible via the lift	to the bar, terrade and rectadrant	
Door in a contrasting colour: no	Glass door with frames in a	
Boot in a contracting colour. He	contrasting colour: no	
Changes in level: no	Type of floor: uniform and	
changes in level. He	non-slip	
Carpeted: no	Protruding objects: none	
Uniform lighting: no	Bar with spotlights: yes	
Information and signs	Dai With opoliights: yes	
	n average height of 160 cm and a	
font size of 2 - 5 cm	a volugo hoight of 100 oill and a	
Lettering in a colour which	Text and symbols: not in relief	
contrasts with the background:	and not in Braille	
yes	and not in Brains	
Main stairs	•	
Edge of stairs marked with a	Side protection skirting board of	
non-slip strip in a contrasting	>12 cm on both sides: yes	
colour: no	i = ciii cii scai ciacci ycc	
Steps have a riser: yes	All steps are the same height:	
,	yes	
Steps have nosing: no	•	
The space under the stairs is	Handrail on either side: yes	
blocked off: yes	•	
Continuous handrails on	Handrail extends past top and	
half-landings: no	bottom of stairs: no	
Distinctively textured and contras	stingly coloured strip at the top	
and bottom of the stairs: no		
Lifts		
Cab with audio signals: yes, just	Control buttons in contrasting	
those inside the cab	colours: yes	
Keypad with numbers in relief:		
yes	yes	
Distinctively textured and contrastingly coloured strip at entrance		
to lift: no		
Emergency System		
Audible alarm system in place in	case of emergency: yes	





ACCESSIBILITY - HEARING IMPAIRED

Restaurant Dining Room		
Round tables available: yes	Written information about daily menu: yes	
Communal WCs		
Door lock with visual aid to indicate either free or occupied: no	Cubicle doors with a gap underneath to see if there is someone inside: no	
Lifts		
Visual signs indicating the floor and direction of movement, both inside and outside the cab: yes	Emergency button with a light to show that the emergency call has been received: yes	
Emergency system		
Emergency alarm systems with visual alerts: yes		







SAN MIGUEL MARKET

Plaza de San Miguel, s/n 28005 Madrid

Telephone: 91 542 49 36

Opening times: Monday, Tuesday, Wednesday and Sunday, from 10:00 to midnight.
Thursday, Friday and Saturday, from 10:00 to 2:00.
24 and 31 December from 10:00 to 15:00.

Web: www.mercadodesanmiguel.es

Metro with lift: Sol Metro without lift: Ópera

Bus: 3 and 148

Accessible parking: Underground parking in Plaza Mayor

- Food market.
- Smoking is not permitted.

ACCESS

- The accessible entrance for wheelchair users is the market's main entrance in Plaza San Miguel. It has a ramp 1.10 m long, 2.0 m wide and with a non-recommended incline of 17.6%.
- It has double automatic sliding glass doors, and is marked with the market's logo in a contrasting colour. The ramp takes you directly to the door.
- The remaining **5** entrances have stairs, and are equipped with central or side handrails.

354 <u>MADRID FOR ALL</u> <u>ACCESSIBLE TOURISM GUIDE</u> 355





ACCESSIBILITY - PHYSICALLY DISABLED

Bars and market stands: on ground	Seating area: on ground floor,
floor, accessible	accessible
Height of the bar: 110 cm	Height of the table: 105 cm (high
	tables with stools)
	Width beneath table: 120 cm
Height beneath table: 100 cm	vidin beneain table. 120 cm
Depth beneath table: 40 cm	0
Adapted toilets	No. of adapted toilets: 1
On basement floor -1, accessible	Door: sliding door with a width of
via lift	80 cm
Clearly marked with the International	Clear turning circle inside (diameter):
Symbol of Access (ISA)	Ø 150 cm
Toilet:	
1011001	11 11 6 6 7 1 1 1 2 00
	Height of flush mechanism: 90 cm
Approach area: left hand side 65 cm,	Folding grab bar on the right hand
right hand side 62 cm, front ≥ 150 cm	side at a height of 75 cm
Folding grab bar on the left hand side	
at a height of 75 cm	•
Basin:	0
	Ton: miver ten
Height and clearance beneath the	Tap: mixer tap
basin: 64 cm and 25 cm	•
Height of the lower edge of the mirror:	: Height of bathroom fittings: 100 cm
100 cm	•



ACCESSIBILITY - VISUALLY IMPAIRED

Menu not available in Braille



ACCESSIBILITY - HEARING IMPAIRED

Round tables not available







■ RESTAURANT MESÓN CINCO JOTAS

- Plaza Santa Ana, 1 28012 Madrid
- **Telephone:** 91 728 10 80
- Opening times: Open every day from 08:00 to 01:00
- **Web:** www.mesoncincojotas.com
- Metro with lift: Sol
- **Bus:** 3, 5, 6, 9, 15, 20, 26, 32, 51, 52, 53, 57, 65 and
- Accessible parking: Parking Plaza Santa Ana

- Spanish Cuisine
- Smoking area provided.

ACCESS

- There is an outdoor ramp at the door. The ramp is **1.60 m** wide, **1.05 m** long with a suitable incline of **10.5%**. The ends are not marked by a distinctively textured and colour-contrasted floor surface.
- The double, glass entry doors opens outwards and have a width of **1.60 m**. It is not marked with horizontal strips or a logo in a contrasting colour.





ACCESSIBILITY - PHYSICALLY DISABLED

Bars: on ground floor, accessible	Dining room: on ground floor, accessible
Height of the bar: 116 cm	Height of the table: 76 cm
Height beneath table: 70 cm	: Width beneath table: 80 cm
Depth beneath table: 35 cm (table wi	th central leg)
Adapted toilets	No. of adapted toilets: 1
On ground floor , accessible	Door: inward opening with a width of 80 cm
Clear turning circle inside (diameter):	Ø 150 cm
Toilet:	•
Seat height: 43 cm	Height of flush mechanism: 80 cm
Approach area: front > 120 cm – as toilet is located between two walls	Fixed grab bar on the right hand side at a height of 80 cm
Fixed grab bar on the left hand side at a height of 80 cm	Distance between bars: 64 cm
Basin:	•
Height and clearance beneath the basin: 70 cm (adjustable) and 60 cm	Tap: mixer tap
Height of the lower edge of the mirror 100 cm	Height of bathroom fittings: 140 cm



ACCESSIBILITY - VISUALLY IMPAIRED

Menu not available in Braille



ACCESIBILIDAD AUDITIVA

Round tables not available







RESTAURANT BOKADO

Avenida Juan de Herrera, 2

Telephone: 91 549 00 41

Web: www.bokadogrupo.com

Opening times: Bar: Tuesday to Saturday from 9:00 to 19:00. Restaurant: Tuesday to Saturday from 13:30 to 18:00. Sundays from 9:00 to 15:00 (both) and closed Monday.

Accessible metro station: Ciudad Universitaria,

Lille

Accessible parking: Ciudad Universitaria underground parking

TIPO DE COCINA

Basque.

CUSTOMER CARE AND OTHER USEFUL INFORMATION

- Gluten-free menu available with prior notice.
- Diabetic menu available with prior notice.
- Vegetarian menu available with prior notice.
- Menu in Braille not available.
- Customer care staff know the Spanish Sign Language (SSL).
- Assistance dogs allowed.

ACCESS

- The entranceway to the restaurant is level with the street. It has a clearance width of **2 m**.
- The main entrance to the restaurant has a wrought iron gate that opens outwards and is always open during opening hours and has a clearance width of 1.90 m. To reach the main door, diners have to cross the garden via a 200 m, asphalt path with a clearance width of over 1.20 m and a 3.5% incline at certain points.
- The restaurant can be reached through the restaurant or cafeteria doors, both of which share similar characteristics. Two sets of double outward-opening glass doors with a clearance width of **77 cm**. The doors used to access the cafeteria are marked with green and red circles to indicate the entrance and exit respectively.
- Between the double sets of doors is a doormat that is securely affixed to the floor.
- There is an accessible route that takes diners to the bar.









POUTE 07

ACCESSIBILITY - PHYSICALLY DISABLED

	Res	taura	nt / T	'errace
--	-----	-------	--------	---------

Location and access:

The bar is located on the ground floor of the National Costume Museum and

Changes in floor level: no	Minimum manoeuvring space: 120 cm
Type of floor: uniform and non-slip	Carpeted floor: no
Dual level bar: no	Height of non-adapted bar: 116 cm
5	
Bar with benches: yes , removable	Max. and min. height of the benches:
	: 72 cm

Dining Room

Location and access:

The bar is located on the ground floor of the National Costume Museum and is accessible. The restaurant dining room is accessed from directly within the cafeteria via the doors that exit the restaurant

cafeteria via the doors that exit the restaurant		
Changes in floor level: no	Minimum manoeuvring space: 120 cm	
Type of floor: uniform and non-slip	Carpeted floor: no	
Type of tables: moveable, round with a central leg and square tables with four legs	Wheelchair approach area of tables: front	
Height of table: 74 cm	Height, depth and width of frontal approach area: 72 cm, 46 cm and 80 cm	
Adapted toilets	No. of adapted toilets: 4	
Between the cafeteria and the restaurant	On the ground floor - accessible	
Toilet door: outward opening with a width of 77 cm	Cubicle door: inward opening with a width of 76 cm	
Clear turning circle inside (diameter): Ø 150 cm		
Toilet:	0	
Seat height: 40 cm	Height of flush mechanism: 74 cm	
Approach area: right hand side	Folding grab bar on the right hand	
83 cm and front 140 cm	side at a height of 60 - 75 cm	
Grab bar on the left hand side: none		
Basin:	•	
Height and clearance beneath the basin: 80 cm and 75 cm	Tap: pressure tap, difficult to use as requires a twisting action of the wrist	
Height of the lower edge of the mirror: 90 cm	Height of bathroom fittings: 60 cm	

Other	Location	Access	Main characteristics amenities
	Ground floor, next to the main entrance		Suitable space for manoeuvring wheelchairs: yes Height of bar: 116 cm Height of table: 74 cm Height beneath table: 72 cm





ACCESSIBILITY - VISUALLY IMPAIRED

Bar

Location and accessibility:

The bar is located on the ground floor next to the restaurant.

There is an accessible route that takes diners straight to the bar

Door in a contrasting colour: Glass door with frames in a

Door in a contrasting colour:	Glass door with frames
there are none, and the toilet	contrasting colour: yes
doors are not in a contrasting	•
colour	•

Changes in level: no	Type of floor: uniform and non-slip
Carpeted: no	Protruding objects: none

Uniform lighting: no	Bar with spotlights: yes
Comments: the bar is open-plan	with no doors or fittings to impe-
de movement. The walls of the ba	ar are made of glass and the sig-
	1

nage on the partitions is scarce and is not in a contrasting colour. Information provided and Signposting

Signs the same size: **yes**, with an average height of **170 cm** and a font size of **3 cm**

Lettering in a colour which	Text and symbols: not in relief
contrasts with the background:	and not in Braille
yes	•

Emergency System

Audible alarm system in place in case of emergency: yes





ACCESSIBILITY - HEARING IMPAIRED

	oct	auront	Dining	Room
л	63 16	auranı	Dillilling	NUUIII

Round tables available: **yes** Written information about daily menu:

yes

Communal WCs

Door lock with visual aid to indicate either free or occupied: **no** Cubicle control to see if the cubic to

Cubicle doors with a gap underneath to see if there is someone inside: **no**

Emergency system

Emergency alarm systems with visual alerts: no







RESTAURANT EL CORTE INGLÉS PLAZA CALLAO



RESTAURANT EL CORTE INGLÉS PLAZA CALLAO

- Plaza de Callao, 2 28013 Madrid
- **Telephone:** 901 12 21 22
- Opening times: Monday a Saturday, from 10:00 to 22:00. Sundays and on authorised public holidays, from 11:00 to 21:00

ROUTE

- Metro with lift: Callao
- **Bus:** 1, 2, 3, 5, 9, 15, 20, 40, 44, 46, 51, 52, 53, 74, 75, 133, 146, 147, 148, 149, 150 and 202
- Accessible parking: Public parking in Plaza del Carmen and Plaza de Santa María Soledad Torres Acosta
- Traditional cuisine with a modern touch
- Smoking area provided

ACCESS

- The are 2 entrances: 1 on Calle del Carmen and the other in Plaza de Callao. Both entrances have 4 double glass doors which open outwards to a width of 1.56 m. They are not marked with horizontal strips or a logo in a contrasting colour.
- When using the Calle del Carmen entrance, after going through the door, there is a ramp (1.49 m long, 1.49 m wide and with a on-recommended incline of 17%).
- When using the Plaza de Callao entrance, after going through the door, there is a ramp (1.0 m wide, 4.60 m long and with a non-recommended incline of 17%) leads downwards.
- Both ramps have a handrail on one side, although this does not extend past the ends of the ramp. The ramp has a non-slip floor surface, but the ends are not identified by distinctive texture or contrasting colour.
- The restaurant is on the 9th floor, and is reached via a fully accessible lift.





ACCESSIBILITY - PHYSICALLY DISABLED

Bar: on 9 th floor, accessible	Dining room: on 9th floor, accessible
Height of the bar: 118 cm	Height of the table: 77 cm
Height beneath table: 74 cm	Width beneath table: 60 cm
Depth beneath table: 34 cm (table wit	h central leg)
Adapted toilets	No. of adapted toilets: 4 individual cubicles
On floors 2, 3, 5 and 6 , accessible via lift	Door: inward opening with a width of 92 cm
Clear turning circle inside (diameter):	Ø 150 cm
Toilet:	A
Seat height: 40 cm	Height of flush mechanism: 90 cm
Approach area: right hand side 75 cm left hand side 75 cm , front > 120 cm	
Folding grab bar on the left hand side at a height of 80 cm	Distance between bars: 57 cm
Basin:	0
Height and clearance beneath the basin: 87 cm (adjustable) and 36 cm	Tap: difficult to use
Height of the lower edge of the mirror: 90 cm	



ACCESSIBILITY - VISUALLY IMPAIRED

Menu available in Braille



ACCESSIBILITY - HEARING IMPAIRED

Round tables are available







RESTAURANT EL CORTE INGLÉS CALLE GOYA 85-87 "LA MÁQUINA"

Calle de Goya, 85 28009 Madrid

Telephone: 91 432 93 00

Fax: 91 431 32 31

Opening times: Monday to Saturday, from 10:00 to 22:00. Sundays and on authorised public holidays, from 11:00 to 21:00.

Metro with lift: Goya

Bus: 15, 21, 26, 29, 30, 43, 53, 61, 63 and 146.

Accessible parking: Underground parking at El Corte Inglés

- Signature cuisine
- Smoking area provided.

ACCESS

- The department store has two entranceways at 85, Calle Goya. The accessible entrance is the one closest to number 87, as the other has three **18 cm** steps.
- The entrance is level with the store floor. There are two sets of automatic sliding glass doors with a clearance width of **1.70 m**.
- The restaurant is located on the 6th floor, was formerly the "Txoco" (Martín Berasategui) but is now called the "LA MAQUINA". The restaurant is perfectly accessible via the lift.





ACCESSIBILITY - PHYSICALLY DISABLED

Bar: on 6 th floor, accessible	Dining room: on 6th floor, accessible
Height of the bar: 110 cm	Height of the table: 76 cm
Height beneath table: 72 cm	Width beneath table: 60 cm
Depth beneath table: 35 cm (table wi	th central leg)
Adapted toilets	No. of adapted toilets: 1
On 6 th floor within the restaurant, accessible. There are also adapted toilets on floors S-S and 2	Door: inward opening with a width of 100 cm
Clear turning circle inside (diameter):	Ø 140 cm
Toilet:	
Seat height: 49 cm	Height of flush mechanism: 100 cm
Approach area: right hand side 97 cm	
left hand side 95 cm , front 138 cm	side at a height of 79 cm
Folding grab bar on the left hand side at a height of 79 cm	Distance between bars: 79 cm
Basin:	•
Height and clearance beneath the	Tap: mixer tap
basin: 90 cm and 60 cm	•
Height of the lower edge of the mirror	Height of bathroom fittings: 100 cm
130 cm, angled towards the sink	•

Other amenities	Location	Access	Main characteristics
. 3		Accessible via lift	There are 2 parking space for people with reduced mobility (PRM) , indicated by the disabled parking sign (SIA)



ACCESSIBILITY - VISUALLY IMPAIRED

Menu not available in Braille



ACCESSIBILITY - HEARING IMPAIRED

MADRID FOR ALL

Round tables are not available





RESTAURANT EL CORTE INGLÉS CALLE GOYA 76



RESTAURANT EL CORTE INGLÉS CALLE GOYA 76

Calle de Goya, 76 28009 Madrid

Telephone: 91 432 93 00 **Fax:** 91 431 32 31

Opening times: Monday to Saturday, from 10:00 to 22:00. Sundays and on authorised public holidays, from 11:00 to 21:00

ROUTE

Metro with lift: Goya

Bus: 15, 21, 26, 29, 30, 43, 53, 61, 63 and 146

Accessible parking: Underground parking at

El Corte Inglés

- Mediterranean and seasonal cuisine
- Smoking area is provided.

ACCESS

- The shopping centre has **4** entrances, the accessible entrance being at 76, Calle Goya.
- The entrance is level with the store floor. There are two sets of double, automatic, sliding glass doors with a clearance width of **1.65 m**. Both doors are correctly marked.
- The restaurant is on the **7**th **floor**, and is perfectly accessible via the lift.

ACCESSIBLE TOURISM GUIDE 367





ACCESSIBILITY - PHYSICALLY DISABLED

Dow on 7th floor coccesible	Dining rooms on 7th floor cocceible
Bar: on 7th floor, accessible	Dining room: on 7th floor, accessible
Height of the bar: 111 cm	Height of the table: 75 cm
Height beneath table: 69 cm	: Width beneath table: 67 cm
Depth beneath table: 80 cm (table wi	
Adapted toilets	No. of adapted toilets: 1
On 7th floor, accessible. There are also adapted toilets on floors 1, 2, 3, 4, 5 and 6	Door: sliding with a width of 85 cm
Clear turning circle inside (diameter):	Ø 150 cm
Toilet:	
Seat height: 48 cm	Height of flush mechanism: 97 cm
Approach area: right hand side none,	Fixed grab bar on the right hand side
left hand side 114 cm, front 130 cm	at a height of 80 cm
Folding grab bar on the left hand side at a height of 130 cm	
Basin:	•
Height and clearance beneath the	Tap: mixer tap
basin: 70 cm and 55 cm	•
Height of the lower edge of the mirror:	Height of bathroom fittings:
120 cm, angled towards the sink	100-110 cm

Other	Location	Access	Main
amenities			characteristics
J		via lift	There are 20 parking space for people with reduced mobility (PRM), indicated by the disabled parking sign (ISA)



ACCESSIBILITY - VISUALLY IMPAIRED

Menu not available in Braille



ACCESSIBILITY - HEARING IMPAIRED

Round tables are available







RESTAURANT EL CORTE INGLÉS CALLE PRECIADOS

- Calle de Preciados, 3 28013 Madrid
- **Telephone:** 901 12 21 22
- Opening times: Monday to Saturday, from 10:00 to 22:00. Sundays and on authorised public holidays, from 11:00 to 21:00.
- Metro with lift: Sol
- **Bus:** 1, 2, 3, 40, 46, 51, 74, 148, 149 and 202
- Accessible parking: Public parking in the shopping centre

- Traditional cooking with a modern twist
- Smoking area provided

ACCESS

- There is no change in street level to impede access on the corner of Calle de Preciados and Calle de Tetuán.
- There are 2 set of sliding glass doors which open to a width of 1.50 m and are properly indicated.
- The restaurant is on the **7**th **floor**, and is accessible via the lift. The entranceway to the restaurant is **5** m wide, with a level floor surface.

368 <u>MADRID FOR ALL</u> <u>ACCESSIBLE TOURISM GUIDE</u> 369





ACCESSIBILITY - PHYSICALLY DISABLED

Bar: on 7 th floor, accessible	Dining room: on 7 th floor , accessible
	Height of the table: 76 cm
	Width beneath table: 80 cm
Depth beneath table: 25 cm (table with	n central leg)
	No. of adapted toilets: 1 (unisex)
On 7 th floor, accessible. There are also adapted toilets on floors 1, 2, 3, 4, 5 and 6	Door: sliding with a width of 88 cm
Clear turning circle inside (diameter):	Ø 150 cm
Toilet:	•
Seat height: 45 cm	Height of flush mechanism: 80 cm
Approach area: right hand side 70 cm , left hand side 80 cm , front > 120 cm	
Folding grab bar on the left hand side at a height of 60-78 cm	Distance between bars: 80 cm
Basin:	0 0
Height and clearance beneath the basin: 70 cm and 30 cm	Tap: mixer tap
Height of the lower edge of the mirror: 100 cm , angled towards the sink	Height of bathroom fittings: 140 cm



ACCESSIBILITY - VISUALLY IMPAIRED

Menu not available in Braille



ACCESSIBILITY – HEARING IMPAIRED

Round tables are available







RESTAURANT GARBO

- Plaza del Carmen, 4, On the corner with Calle de las Tres Cruces 28013 Madrid
- **Telephone:** 91 523 26 10
- Opening times: Open every day from 13:00 to midnight.
- Metro with lift: Sol
- **Bus:** 1, 2, 46, 74, 75, 133, 146, 148 and 202
 - Accessible parking: Public parking in Plaza
 - del Carmen

- Italian Cuisine
- Smoking area provided

ACCESS

- There are 2 entrance doors; one with a step of 17 cm, and the other with a step of 10 cm.
- Both are glass doors that open outwards with a width of **85 cm**. The door with the **17 cm** step is the only one marked with contrastingly coloured horizontal steps.





ACCESSIBILITY - PHYSICALLY DISABLED

Bar: on the ground floor, accessible	Dining room: on the ground floor,
,	accessible
Height of the bar: 104 cm	Height of the table: 77 cm
Height beneath table: 73 cm	Width beneath table: 70 cm
Depth beneath table: 30 cm (table wi	
·	
Adapted toilets	No. of adapted toilets: 1 cubicle for
	each sex
On the ground floor	Door: outward opening with a width
.	of 95 cm
	•
Clear turning circle inside (diameter):	Ø 150 cm
Toilet:	•
Seat height: 40 cm	Height of flush mechanism: 80 cm
Approach area: right hand side 30 cm	No grab bar on the right hand side
left hand side 105 cm, front > 120 cm	
Folding grab bar on the left hand side	at a height of 62-78 cm
Basin:	
Height and clearance beneath the	Tap: mixer tap
basin: 68 cm with no space beneath	
	° I lainht af hathus an fittings. 00 and
Height of the lower edge of the mirror	neight of pathroom fittings: 80 cm
70 cm	•



ACCESSIBILITY - VISUALLY IMPAIRED

Menu not available in Braille




ACCESSIBILITY - HEARING IMPAIRED

Round tables are available







RESTAURANT GINOS

- Calle Fuencarral, 101 28004 Madrid.
- **Telephone:** 91 275 23 05
- Web: www.grupovips.com
- Metro without lift: Chueca and Bilbao
- **Bus:** 3 and 149
- Accessible parking: Underground parking at 101,
 - Calle Fuencarral

- Italian cuisine.
- Smoking area provided.

ACCESS

- The entrance is shared with that of the VIPS restaurant.
- There is a step of **5 cm** in front of the entrance door.
- The entrance door is an automatic sliding glass door with a width of **1.50 m**. After the door, there is a 1.16 m wide security arch. It is not marked with horizontal strips or a logo in a contrasting colour.
- There path to the dining room is accessible.





ACCESSIBILITY - PHYSICALLY DISABLED

Dining room: on the ground floor, ac	cessible
Height of the table: 75 cm	Height beneath table: 73 cm
Width beneath table: > 60 cm	Depth beneath table: ≥ 54 cm , with
and 120 cm	central leg
Adapted toilets	No. of adapted toilets: 1, it is the same as that of the VIPS and Star bucks. The key must be requested. Door is clearly marked with the International Symbol of Access (ISA)
On the ground floor , accessible	Door: inward opening with a width of 87 cm . Door is locked with a bolt
Clear turning circle inside (diameter):	Ø 150 cm
Toilet:	
Seat height: 37 cm	Height of flush mechanism: 74 cm
Approach area: right hand side none, left hand side none, because just 20 cm from the toilet is a fixed grab bar which hampers the approach, front > 260 cm	No grab bar on the right hand side of the toilet
Fixed grab bar 20 cm to the left hand	side of the toilet at a height of 50 cm
Basin:	•
Height and clearance beneath the basin: 74 cm and 39 cm	Tap: mixer tap
Height of the lower edge of the mirror: 100 cm	Height of bathroom fittings: 90 and 100 cm



ACCESSIBILITY - VISUALLY IMPAIRED

Menu not available in Braille



ACCESSIBILITY - HEARING IMPAIRED

Round tables are available







RESTAURANT "SINGULARIS" MUSEO REINA SOFÍA

- Calle de Argumosa, 43 28012 Madrid
- **Telephone:** 91 467 02 02
- Opening times: Open every day from 13:00 to 16:00.
- Metro with lift: Atocha Renfe
- **Bus:** 6, 8, 10, 14, 19, 24, 26, 27, 32, 34, 36, 37, 41, 45, 47, 54, 57, 59, 60, 78, 85, 86, 102, 116, 118, 119, 141, 148, 247, E3 and Circular.
- Accessible parking: Public parking in Atocha Station, Plaza del Emperador Carlos V and Plaza de Sánchez Bustillo

- Signature cuisine
- Smoking area not provided

ACCESS

■ The entranceway has two sets of double, swinging glass doors which open to a width of **95 cm**, and which are marked with the restaurant's logo in a contrasting colour. The distance between the doors is **2.37 m**. The floor surface is level.





ACCESSIBILITY - PHYSICALLY DISABLED

Bar: on ground floor, accessible	Dining room: on the ground floor,
	accessible
Height of the bar: 113 cm	Height of the table: 74 cm
Height beneath table: 71 cm	Width beneath table: 85 cm
Depth beneath table: 38 cm (tables w	ith central leg)
Adapted toilets	No. of adapted toilets: 2 cubicles,
	1 for each sex
On the ground floor, accessible	Door: inward opening with a width
	of 78 cm
Clear turning circle inside (diameter):	Ø 150 cm
Toilet:	•
Seat height: 41 cm	Height of flush mechanism: 93 cm
Approach area: right hand side	Folding grab bar on the right hand
90 cm, left hand side none, front	side at a height of 56-73 cm
> 120 cm	
Fixed grab bar on the left hand side	Distance between bars: 67 cm
at a height of 77 cm	•
Basin:	•
Height and clearance beneath the	Tap: mixer tap
basin: 71 cm and 33 cm	
Height of the lower edge of the mirror:	Height of bathroom fittings: 92 cm
94 cm	3



ACCESSIBILITY - VISUALLY IMPAIRED

Menu available in Braille



ACCESSIBILITY - HEARING IMPAIRED

Round tables are available





RESTAURANT THE WOK

- Calle Virgen de los Peligros, 1 **28013** Madrid
- **Telephone:** 91 275 81 25
- Web: www.grupovips.com Metro without lift: Sevilla
- **Bus:** 5, 9, 15, 20, 46, 51, 52, 53 and 150
- Accessible parking: Underground parking in Calle Sevilla Banco de España

- Asian Cuisine
- Smoking area is not provided

ACCESS

■ The entranceway has a **3 cm** lip. The manual glass door opens inwards and is marked with orange circles. It opens to a width of 1.54 m, and remains open during public opening hours.





ACCESSIBILITY - PHYSICALLY DISABLED

Dining room: on the ground floor, ac	cessible
Height of the table: 74 cm	Height beneath table: 70 cm
Width beneath table: 70 cm	Depth beneath table: ≥ 29 cm
Adapted toilets	No. of adapted toilets: 1, clearly marked with the International Symbol of Access (ISA) on the cubicle door
On the ground floor, accessible	Door: inward opening with a width of 85 cm
Clear turning circle inside (diameter):	Ø 150 cm
Toilet:	0
Seat height: 44 cm	Height of flush mechanism: 100 cm
Approach area: right hand side 130 cm, left hand side none, front ≥ 130 cm	Folding grab bar on the right hand side at a height of 60-80 cm
No grab bar on the left hand side	0
Basin:	0
Height and clearance beneath the basin: 67 cm and 33 cm	Tap: mixer tap
Floor to ceiling mirror	Height of bathroom fittings: 96 cm



ACCESSIBILITY - VISUALLY IMPAIRED

Menu not available in Braille



ACCESSIBILITY – HEARING IMPAIRED

Round tables are not available







RESTAURANT VIPS CALLE ALCALÁ

- Calle de Alcalá, 80 28009 Madrid
- **Telephone:** 91 275 15 37
- Opening times: Sunday to Thursday, from 9:00 to midnight. Saturdays, from 9:00 to 1:00.
- **Web:** www.grupovips.com
- Metro with lift: Goya
- **Bus:** 15, 146 and 152

- Cafe / Restaurant
- Smoking area provided

ACCESS

- The floor in the entranceway is in the form of a ramp 1.80 m wide, 1.88 m long and with a suitable incline of 6.9%. There is no handrail, and the ends are not indicated by a distinctively textured or contrastingly coloured floor surface.
- The double glass swing doors open to a width of **80 cm**. They are not marked with horizontal strips or a logo in a contrasting colour.





ACCESSIBILITY - PHYSICALLY DISABLED

No bar	Dining room: on the ground floor,
	accessible
Height of the table: 76 cm	Height beneath table: 74 cm
Width beneath table: 60 cm	Depth beneath table: 30 cm (tables
Width bolloath table. 65 6m	with central leg)
Adapted toilets	No. of adapted toilets: 1
On the ground floor, accessible	Door: inward opening with a width of
	84 cm
Clear turning circle inside (diameter):	Ø 150 cm
Toilet:	
Seat height: 40 cm	Height of flush mechanism: 78 cm
Approach area: right hand side none,	Fixed grab bar on the right hand side
left hand side 160 cm, front 90 cm	at a height of 52 cm
No grab bar on the left hand side	· ·
Basin:	:
Height and clearance beneath the	Tap: mixer tap
basin: 68 cm and 20 cm	
Height of the lower edge of the mirror:	* Height of hathroom fittings:
103 cm	: 80-100 cm



ACCESSIBILITY - VISUALLY IMPAIRED

Menu not available in Braille



Round tables are available





AURANT VIPS CALLE FUENCARRAL





RESTAURANT VIPS CALLE FUENCARRAL

- Calle Fuencarral, 101 28004 Madrid
- **Telephone:** 91 275 23 05
- **Web:** www.grupovips.com
- Metro without lift: Chueca and Bilbao
- **Bus:** 3 and 149
- Accessible parking: Underground parking at 101, Calle Fuencarral

- Cafe / Restaurant.
- Smoking area provided.

ACCESS

- There is a **5 cm** step in front of the entrance door.
- There is an automatic sliding glass door. It opens to a width of more than 1.50 m. The door is followed by a security arch 1.16 m wide. It is not marked with horizontal strips or a logo in a contrasting colour.
- There is an accessible path to the dining room.





ACCESSIBILITY - PHYSICALLY DISABLED

Bar: on ground floor , not accessible as there are chairs fixed to the ground Height of the bar: 92 cm	
Height of the table: 76 cm	Height beneath table: 73 cm
Width beneath table: > 60 cm	Depth beneath table: ≥ 26 cm, with central leg
Adapted toilets	No. of adapted toilets: 1, it is the same as that of the VIPS and Starbucks. The key must be requested. Door is clearly marked with the International Symbol of Access (ISA)
On the ground floor, accessible	Door: inward opening with a width of 87 cm , closes with a bolt
Clear turning circle inside (diameter):	Ø 150 cm
Toilet:	
Seat height: 37 cm	Height of flush mechanism: 74 cm
Approach area: right hand side none, left hand side none, because just 20 cm from the toilet is a fixed grab bar which hampers the approach, front > 260 cm	the toilet
Fixed grab bar 20 cm to the left hand	side of the toilet at a height of 50 cm
Basin:	•
Height and clearance beneath the basin: 74 and 39 cm	Tap: mixer tap
Height of the lower edge of the mirror 100 cm	Height of bathroom fittings:



ACCESSIBILITY - VISUALLY IMPAIRED

Menu not available in Braille



ACCESSIBILITY - HEARING IMPAIRED

Round tables are available







VIPS CALLE GÉNOVA

- Calle de Génova, 27 28004 Madrid
- **Telephone:** 91 275 91 41
- Opening times: Sunday to Thursday, from 9:00 to midnight. Saturdays, from 9:00 to 1:00
- Web: www.grupovips.com
- Metro without lift: Colón
- **Bus:** 5, 14, 15, 21, 27, 45 and 53
- Accessible parking: Public parking in Paseo de Recoletos

- Cafe / Restaurant.
- Smoking area provided.

ACCESS

- There is a **5 cm** step in front of the entrance door.
- There is an automatic sliding glass door. It opens to a width of more than **1.50 m**. It is not marked with horizontal strips or a logo in a contrasting colour.





ACCESSIBILITY - PHYSICALLY DISABLED

No bar	Dining room: on the ground floor,
	accessible
Height of the table: 76 cm	Height beneath table: 74 cm
Width beneath table: 70 cm	Depth beneath table: 60 cm (table
Width beneath table. 70 cm	
	with central leg)
Adapted toilets	No. of adapted toilets: 1
On the ground floor, accessible	Door: inward opening with a width
_	of 86 cm
Clear turning circle inside (diameter):	Ø 130 cm
Toilet:	
Seat height: 40 cm	Height of flush mechanism: 60 cm
Approach area: right hand side none,	Fixed grab bar to the right hand side:
left hand side none, front 100 cm	51 cm
Folding grab bar on the right hand	Distance between bars: they are on
side: 70-90 cm	the same wall
Basin:	•
Height and clearance beneath the	Tap: mixer tap
basin: 70 cm and 45 cm	iap. iiixci tap
	* * * * * * * * * * * * * * * * * * *
· ·	: Height of bathroom fittings: 140 cm
75 cm	•



ACCESSIBILITY - VISUALLY IMPAIRED

Menu not available in Braille



ACCESSIBILITY - HEARING IMPAIRED

2 round tables are available







RESTAURANT VIPS PLAZA CÁNOVAS DEL CASTILLO

- Plaza de Cánovas del Castillo, 5 28014 Madrid
- **Telephone:** 91 501 70 84
- Opening times: Open every day
- **Web:** www.grupovips.com
- Metro with lift: Atocha Renfe
- Metro without lift: Banco de España
- **Bus:** 9, 10, 14, 19, 27, 34, 37 and 45
- Accessible parking: Parking in Paseo de Recoletos

- Cafe / Restaurant.
- Smoking area provided.

ACCESS

- There is a **9 cm** step in front of the entrance door.
- The entrance has double width, glass swing doors on both sides. The doors are not marked with horizontal strips or a logo in a contrasting colour.
- They open to a width of **1.50 m**.





ACCESSIBILITY - PHYSICALLY DISABLED

Bar: on ground floor, not accessible	Dining room: on the ground floor,
as there are chairs fixed to the groun	d accessible
Height of the bar: 80 cm	Height of the table: 76 cm
Height beneath table: 74 cm	: Width beneath table: 70 cm
Depth beneath table: 60 cm, (table w	vith central leg)
Adapted toilets	No. of adapted toilets: 1
On the ground floor, accessible	Door: inward opening with a width of
	: 85 cm
Clear turning circle inside (diameter):	: Ø 150 cm
Toilet: the fixed grab bar hind	ers the approach to the toilet via
	ore the approach to the tenet that
wheelchair	
_	Height of flush mechanism: 70 cm
wheelchair	Height of flush mechanism: 70 cm
wheelchair Seat height: 40 cm	Height of flush mechanism: 70 cm n, No grab bar to the right hand side
wheelchair Seat height: 40 cm Approach area: right hand side 30 cr	Height of flush mechanism: 70 cm n, No grab bar to the right hand side
wheelchair Seat height: 40 cm Approach area: right hand side 30 cr left hand side 90 cm and front 50 cm	Height of flush mechanism: 70 cm n, No grab bar to the right hand side
wheelchair Seat height: 40 cm Approach area: right hand side 30 cr left hand side 90 cm and front 50 cm Fixed grab bar on the left hand side a	Height of flush mechanism: 70 cm n, No grab bar to the right hand side
wheelchair Seat height: 40 cm Approach area: right hand side 30 cm left hand side 90 cm and front 50 cm Fixed grab bar on the left hand side a Basin:	Height of flush mechanism: 70 cm n, No grab bar to the right hand side at a height of 51 cm
wheelchair Seat height: 40 cm Approach area: right hand side 30 cm left hand side 90 cm and front 50 cm Fixed grab bar on the left hand side a Basin: Height and clearance beneath the basin: 70 cm and 15 cm	Height of flush mechanism: 70 cm n, No grab bar to the right hand side at a height of 51 cm Tap: difficult to use
wheelchair Seat height: 40 cm Approach area: right hand side 30 cm left hand side 90 cm and front 50 cm Fixed grab bar on the left hand side a Basin: Height and clearance beneath the basin: 70 cm and 15 cm	Height of flush mechanism: 70 cm n, No grab bar to the right hand side at a height of 51 cm



ACCESSIBILITY - VISUALLY IMPAIRED

Menu not available in Braille



Round tables are not available







STARBUCKS COFFEE CALLE FUENCARRAL

Calle Fuencarral, 101 28004 Madrid

Telephone: 91 275 23 05

Web: www.grupovips.com

Metro without lift: Chueca and Bilbao

Bus: 3 and 149

Accessible parking: Underground parking at 101, Calle Fuencarral

- Cafe.
- Smoking area is not provided.

ACCESS

- Entrance to the cafe is by way of a glass swing door, which has an **18 cm** step. The door is marked with a non-contrasting horizontal strip.
- Access is also possible through the entrance of the VIPS restaurant. This is an automatic sliding door with a 5 cm step, opening to a width of more than 1.50 m.
- Starbucks can be reached via VIPS along a level corridor which is **1.16 m** wide.





ACCESSIBILITY - PHYSICALLY DISABLED

Bar: on ground floor , not accessible as there are chairs fixed to the ground Height of the bar: 87 cm	
Height of the table: 73 cm	Height beneath table: 71 cm
Width beneath table: 60 cm	Depth beneath table: ≥ 27 cm, with central leg
Adapted toilets	No. of adapted toilets: 1, it is the same as that of the VIPS and Starbucks. The key must be requested. Door is clearly marked with the International Symbol of Access (ISA)
On the ground floor, accessible	Door: inward opening with a width of 87 cm , closes with a bolt
Clear turning circle inside (diameter):	Ø 150 cm
Toilet:	•
Seat height: 37 cm	Height of flush mechanism: 74 cm
Approach area: right hand side none, left hand side none, because just 20 cm from the toilet is a fixed grab bar which hampers the approach, front > 260 cm	No grab bar to the right hand side of the toilet
Fixed grab bar 20 cm to the left hand	side of the toilet at a height of 50 cm
Basin:	•
Height and clearance beneath the basin: 74 cm and 39 cm	Tap: mixer tap
Height of the lower edge of the mirror: 100 cm	Height of bathroom fittings: 90 and 100 cm



ACCESSIBILITY - VISUALLY IMPAIRED

Menu not available in Braille



ACCESSIBILITY - HEARING IMPAIRED

Round tables are available







STARBUCKS COFFEE CALLE INFANTAS

- Calle Infantas, 40 28020 Madrid
- **Telephone:** 91 275 99 92
- **Web:** www.grupovips.com
- Metro without lift: Chueca and Banco de España
- **Bus:** 1, 2, 3, 5, 20, 40, 51, 52, 53, 74, 146 and 149
- Accessible parking: Underground parking in Plaza del Rey

- Cafe.
- Smoking area is not provided.

ACCESS

- There is an access ramp 2.28 m long, 1.42 m wide and with an negotiable incline of 14%.
- There is an automatic sliding glass door which opens to a width of **1.12 m**. It is not marked with horizontal strips or a logo in a contrasting colour.

388 <u>MADRID FOR ALL</u> <u>ACCESSIBLE TOURISM GUIDE</u> 389





ACCESSIBILITY - PHYSICALLY DISABLED

Bar: on ground floor, accessible	
Height of the bar: 86 cm	Dining room: on the ground floor
ŭ	and on basement floor -1,
	accessible via a chair lift
Height of the table: 72 am	· COURT COUR
Height of the table: 73 cm	Height beneath table: 71 cm
Width beneath table: > 60 cm	Depth beneath table: ≥ 26 cm, with
	central leg
Adapted toilets	No. of adapted toilets: 1
On basement floor -1, accessible via	Door: inward opening with a width of
chair lift	84 cm
Clear turning circle inside (diameter):	
	ers the approach to the toilet via
	is the approach to the tollet via
wheelchair	•
Seat height: 40 cm	Height of flush mechanism: 78 cm
Approach area: right hand side 45 cm ,	Grab bar to the right hand side of the
left hand side 68 cm and front	toilet at a height of 67-87 cm
> 138 cm	3
No grab bar to the left hand side of the toilet	
Basin:	; tollet
	*
Height and clearance beneath the	Tap: mixer tap
basin: 79 cm and 20 cm	
•	
basin: 79 cm and 20 cm	



ACCESSIBILITY - VISUALLY IMPAIRED

Menu not available in Braille



ACCESSIBILITY - HEARING IMPAIRED

Round tables are available







RESTAURANT TAPASBAR

- Calle del Prado, 2 28014 Madrid
- **Telephone:** 91 420 19 79
- Opening times: Monday to Friday, from 7:30 to midnight. Saturdays, Sundays and public holidays, from 8:00 to 01:00.
- Web: www.tapasbar.es
- Metro with lift: Sol
- **Bus:** 3, 5, 6, 9, 15, 20, 26, 32, 51, 52, 53, 57, 65 and 150
- Accessible parking: Parking in Plaza de Santa Ana

- Spanish Cuisine.
- Smoking area is not provided.

ACCESS

- The accessible entranceway is on the corner of Calle del Prado and Plaza de Santa Ana, via a ramp 30 cm long, 75 cm wide and with a suitable incline of 6%, which is used to navigate a 6 cm step.
- There are automatic sliding glass entrance doors, which open to a width of 1.02 m. They are marked with the restaurant's logo in a non-contrasting colour.





ACCESSIBILITY - PHYSICALLY DISABLED

Bar: on ground floor, accessible	Dining room: on the ground floor , accessible
Height of the bar: 114 cm	Height of the table: 76 cm
Height beneath table: 72 cm	Width beneath table: 80 cm
Depth beneath table: 32 cm (Table wi	
Adapted toilets	No. of adapted toilets: 1
On the ground floor, accessible	Door: sliding door with a width of 81 cm
Clear turning circle inside (diameter): Ø 150 cm	
Toilet:	•
Seat height: 40 cm	Height of flush mechanism: 75 cm
Approach area: right hand side 220 cm , left hand side none, front	Folding grab bar to the right hand side: 76 cm
> 120 cm	• •
Fixed grab bar on the left hand: 76 cn	Distance between bars: 87 cm
Basin:	•
Height and clearance beneath the basin: 86 cm and 50 cm	Tap: mixer tap
Height of the lower edge of the mirror 90 cm	: Height of bathroom fittings: 140 cm



ACCESSIBILITY – VISUALLY IMPAIRED

Menu not available in Braille



ACCESSIBILITY - HEARING IMPAIRED

Round tables are not available



ALBORÁN	
ALBONAN	•
91 399 21 50	www.alboran-rest.com
Calle de Ponzano, 41	Closed Sunday night
Alonso Cano (with lift)	3, 5, 12, 37, 45 and 149
ACCESS: a 3 cm lip. Manually opened door with a width of 84 cm. Accessible.	

TOILETS: men's cubicle accessible. Sufficient transfer area but to grab bars.

AYNAELDA	
91 710 10 51	www.aynaelda.com
Calle de los Yébenes, 38	Closed Sunday night
Laguna (with lift)	25, 31, 55 and 138
ACCESS: with a ramp. Alternative route via parking lift	
TOILETS: on 1st floor. With alternative lift. Suitably accessible.	

COLONIAL NORTE	
91 540 18 48	www.colonialnorte.net
Paseo de la Florida, s/n (Príncipe Pío Shopping Centre)	Closed Sunday night
Príncipe Pío (without a lift)	25, 33, 39, 41, 46, 75 and 138
ACCESS: Accessible. Door width 110 cm. Accessible. Lift with a 79 cm door and	

ACCESS: Accessible. Door width 110 cm. Accessible. Lift with a 79 cm door and a 100 x 200 cm cab.

TOILETS: Doors 77 cm. Transfer space. Fixed and folding grab bars.



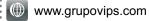
OTHERS RESTAURANTS

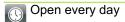
ACCESS: There is a 12 cm step. Accessible interior.

TOILETS: Accessible with an **80 cm** wide sliding door. With transfer space and fixed and folding grab bars. Located on **floor** -1. With an alternative lift to avoid stairs with an **80 cm** door and a **97 x 118 cm** cab.

RESTAURANTS GRUPO VIPS

902 423 423





Some establishments from Grupo VIPS guarantee certain accessibility measures, namely the following:

- ACCESSIBILITY: generally without steps; should there by steps, an alternative ramp is available. Accessible mostly throughout.
- BATHROOMS: on an accessible floor, via a lift or on the same level. Almost none of the toilets have an adequate approach area of over 80 cm, as there is a fixed grab bar located 50 cm from each of the toilets

GINOS, TÍO PEPE Y VIPS VELÁZQUEZ Calle de Velázquez, 136 Avenida de América or República Argentina (without lift) 9, 12, 16, 19, 51 and C

THE WOK ALONSO CANO
☐ Calle de Alonso Cano, 49 ☐ Alonso Cano (with lift) ☐ 5, 43, 149 and C

VIPS AZCA Calle de Orense, 16 Nuevos Ministerios (sin ascensor)

■ 25, 31, 55 y 138

VIPS BEATRIZ Calle de José Ortega y Gasset, 29 Núñez de Balboa

(without lift) 🗐 1, 9, 19, 51 and 74

VIPS ORENSE
☐ Calle de Orense, 16 ☐ Nuevos Ministerios (without lift)

■ 5 and 149

FRIDAYS GRAN VÍA Gran Vía, 76 Plaza de España (without lift)

■ 1, 2, 46, 74 and 202

OTHERS RESTAURANTS



PUBLIC	
91 701 01 76	www.restaurantepublic.com
Calle del Desengaño, 11	Open every day
Gran Vía (without a lift)	1, 2, 3, 46, 74, 146 and 202
ACCESS: ramp with a 29 % incline. Door width 95 cm. Accessible.	
TOILETS: sliding doors with a width of 72 and 85 cm. With space to turn around	
and a folding grab bar.	

SAMARKANDA	
91 530 97 46	www.restaurantesamarkanda.com
Glorieta del Emperador Carlos V, s/n (former Atocha station)	Open every day
Atocha Renfe (with lift)	6, 10, 14, 19, 26, 27, 32, 34, 36, 37, 41, 45, 59, 85, 86, 102 and 119
ACCESS: in Atocha station. With a ramp over 9 m . With a steeper than recommended incline.	
TOILETS: wide and spacious	

394 <u>MADRID FOR ALL</u> <u>ACCESSIBLE TOURISM GUIDE</u> 395













MADRID-BARAJAS AIRPORT (SOURCE: AENA)

You can ask AENA, the Spanish airports group, for assistance in ensuring that your airport arrival is prepared and that your journey is problem-free. AENA's customer care service for people with reduced mobility can be contacted by telephone on **902 404 704**. More information available at **www.aena.es**.

METRO NETWORK (SOURCE: MADRID METRO)

In the last few years, a great deal of wide-reaching measures have been implemented, both on trains and at stations on Madrid's metro (underground train) network.

Approximately 60% of the network is accessible by lift, and there are other forms of communication and security provided for the disabled traveller.


As far as the trains and carriages are concerned, approximately 50% of the fleet complies with the recently approved rules of accessibility of the Community of Madrid.

These and other new improvements will be phased in during the refurbishment and enlargement of the public transport infrastructure.

Telephone: 902 44 44 03

More information available at: www.metromadrid.es







PINAR DE CHAMARTÍN

2 LAS ROSAS / CUATRO CAMINOS

3 VILLAVERDE ALTO

ARGÜELLES
/ PINAR DE CHAMARTÍN

ALAMEDA DE OSUNA / CASA DE CAMPO

HOSPITAL DEL HENARES

NUEVOS MINISTERIOS / AEROPUERTO

MIRASIERRA / ARGANDA DEL REY

PLAZA ELÍPTICA
 / LA FORTUNA

R ÓPERA / PRÍNCIPE PÍO

METROSUR

100 HOSPITAL INFANTA SOFÍA / PUERTA DEL SUR

Metro Ligero

1 PINAR DE CHAMARTÍN

COLONIA JARDÍN
/ ESTACIÓN DE ARAVACA

COLONIA JARDÍN
/ PUERTA DE BOADILLA

Casa de Campo

2 🐠

ESTACIÓN DE ARAVACA

Avenida de Europa

Campus de Somosagua

Dos Castillas

Pozuelo Geste

Somosaguas Centro

olonia de los Ángeles

Somosaquas Sur

Prado de la Vega

Ciudad de la Imagen

Cocheras

Retamares

Monteprincipe

Cantabria

Ventorro del Cano

Ferial de Boadilla 🗐

Boadilla Centro

Infante Don Luis

PUERTA DE BOADILLA () 🖳 🕾

Nuevo Munda

Siglo XXI

3 ◆◆

Parque Oeste

Univ. Rey Alcorcór Central Juan Carlos

Pradillo

Prado del Espino

José Isbert 📑 Ciudad del Cine

Prado del Rey

Bélgica

CIRCULAR



Cambio de tren

Parking

Terminales aeropuerto

Suplemento de aeropuerto

Estación de Cercanías-Renfe

Oficina de información al cliente

Oficina Tarjeta Transporte Público

■ Terminal de autobús interurbano

Cabeceras líneas Autobús

Estación de ferrocarril

Metropolitano

MONCLOA (

PRÍNCIPE R

Alto de

Lucero

Lagun

Carpetana

mpalme

Eugenia de Montijo

Vista Alegre

Aluche 🕙 🔁 📻

■ OPORTO

Ratár

CASA DE CAMPO

COLONIA JARDÍN

Ciudad

Intercambiadores

2 Cambio tarifario

Metro Ligero

Terminal de autobús interregional

TRANSPORT

Transbordo corto entre líneas

Transbordo largo entre líneas

stación con horario restringido





🖪 La Moraleja

La Grania

Ronda de la

LAS TABLAS

Tres Olivos

PLAZA DE CASTILLA

CUATRO

BILBAO

TRIBUNAL

GRAN VÍA

002

SOL

6 EMBAJADORES

LEGAZPI

Delicia

Hospital 12 de Octubre

San Fermin-Orcasu

Ciudad de los Ángeles

Villaverde Baio-Cruce - F

San Cristóbal

VILLAVERDE ALTO

Arganzuela-Planetario

Lavapiés

Sevilla

Santiag: Bernabé:

NUEVOS MINISTERIOS

ALONSO MARTÍNEZ

Banco - E de España

Antón Martín

Atocha

PACÍFICO

Begoña

<mark>● □ □ □</mark>

GREGORIO MARAÑÓN

•

9

MTDACTEDDA (

Tetuán

Estrecho •

2

CANAL

Barrio del Pilar

OPITIS (

Lacoma

Avda. de la Ilustración

Peñagrande

Valdezarza

GUZMÁN EL BUENO

Islas Filipinas

PLAZA DE ESPAÑA

ÓPERA

Puerta de Toledo

Pan Bendito

San Francisco

La Peseta

B1 () LA FORTUNA

Carabanchel Alto

Pirámides 7 Palos de Usera

R

Antonio Machado

Francos Rodríguez

ARGÜELLES

10

Cruz del Ravo

República Argentina

NÚÑEZ DE BALBOA

Velázguez

PRÍNCIPE DE VERGARA

Retiro

Atocha Renfe

Puente de Vallecas

Miguel Hernández 🔁

Sierra de Guadalupe 🕙 🖸

Nueva Numancia

Portazgo

Alto del Acenal

Villa de Vallecas

Congosto

La Gavia

Las Suertes

O VALDECARROS



Hortaleza

Parque de Santa María

Arturo Soria

Alfonso XIII

DIEGO DE LEÓN

MANUEL BECERRA

VENTAS

La Elic

Alsacia

Avda. de du uadalajara

LAS ROSAS

O'Donnell

SÁINZ DE BARANDA

Estrella

Artilleros

Pavones

Valdebernardo

icálvaro

B3

an Ciprian

Parque de Valdebernardo

Puerta de Arganda 6) E

Rivas Futura 🚯 🔁

La Poveda

arganda del Rey 🕸 🛭

Rivas-Urbanizaciones

Rivas Vaciamadrid 🖴 🔁 🚍

< Metro •

La Almudena

Avda. de la Paz

AVDA. DE AMÉRICA 🔁 💨

Cartagena

Parque de las Avenida





AEROPUERTO

Baraias

Aeropuert T1-T2-T3

6

ALAMEDA DE OSUNA

El Capricho

Canillejas

Torre Arias

Suanzes

Cludad Lineal

García Nobleias

Estadio Olimpico

Barrio del Puerto

Simancas

San Blac

Las Musas

La Rambla

Jarama

lenares

HOSPITAL DEL HENARES

PUEBLO





ACCESSIBLE STATIONS WITH LIFTS AND RAMPS

Line 1 Alto del Arenal Atocha Renfe Bambú Congosto Cuatro Caminos Chamartín Ialesia La Gavia Las Suertes Miguel Hernández Pacífico Pinar de Chamartín Plaza de Castilla Sierra de Guadalupe Sol (Andén 1) Valdecarros Villa de Vallecas

Line 2 Canal **Cuatro Caminos** Gova La Elipa Sol

Line 3 Almendrales Argüelles Callao Ciudad de los Ángeles Cruce de Villaverde **Delicias** Embajadores Hospital 12 de Octubre Lavapiés Legazpi Moncloa Palos de la Frontera Plaza de España San Cristóbal San Fermín-Orcasur Sol Ventura Rodríguez Villaverde Alto

Line 4 Araüelles Canillas Goya Hortaleza Manoteras Mar de Cristal Parque de Santa María Pinar de Chamartín San Lorenzo

Line 5 Alameda de Osuna Aluche Callao Casa de Campo

El Capricho Eugenia de Montijo Pirámides Pueblo Nuevo

Line 6

Arganzuela-Planetario Argüelles Carpetana Ciudad Universitaria Conde de Casal Cuatro Caminos Guzmán el Bueno Laguna Legazpi Lucero Moncloa **Nuevos Ministerios**

Príncipe Pío Sainz de Baranda Usera Line 7

Alonso Cano Antonio Machado Avenida de la Ilustración Barrio del Puerto Canal Coslada Central Estadio Olímpico Francos Rodríguez Gregorio Marañón Guzmán el Bueno Henares Hospital del Henares Islas Filipinas Jarama La Rambla Lacoma Peñagrande Pitis Pueblo Nuevo San Fernando Valdezarza

Line 8 Aeropuerto T1-T2-T3 Aeropuerto T-4 Barajas Campo de las Naciones Colombia Mar de Cristal **Nuevos Ministerios** Pinar del Rey

Line 9 Arganda del Rey Colombia La Poveda Plaza de Castilla Puerta de Arganda Rivas Futura

Rivas-Urbanizaciones Rivas-Vaciamadrid Sainz de Baranda San Cipriano Valdebernardo Vicálvaro

Aviación Española

Line 10

Batán Baunatal Casa de Campo Colonia Jardín Cuatro Vientos Chamartín Gregorio Marañón Hospital del Norte Joaquín Vilumbrales La Grania La Moraleia Lago Las Tablas Manuel de Falla Marqués de la Valdavia Montecarmelo **Nuevos Ministerios** Plaza de Castilla Plaza de España Príncipe Pío

Ramal Ópera - Príncipe Príncipe Pío

Ronda de la Comunica-

Puerta del Sur

Tres Olivos

ción

Reves Católicos

Line 11 Abrantes Carabanchel Alto La Fortuna La Peseta Pan Bendito Plaza Elíptica San Francisco

Line 12 Alcorcón Central Alonso de Mendoza Arroyo Culebro Casa del Reloi Conservatorio El Bercial El Carrascal El Casar Fuenlabrada Central Getafe Central Hospital de Fuenlabrada Hospital de Móstoles Hospital Severo Ochoa

Juan de la Cierva Julián Besteiro Leganés Central Loranca Los Espartales Manuela Malasaña Móstoles Central Parque de los Estados Parque Europa Parque Lisboa Parque Oeste Pradillo Puerta del Sur San Nicasio Universidad Rev Juan Carlos

Light Railway - 1 Álvarez de Villaamil Antonio Saura Blasco Ibáñez Fuente de la Mora Las Tablas María Tudor Palas de Rev Pinar de Chamartín Virgen del Cortijo

Light Railway -2 Avenida de Éuropa Bélgica Berna Campus de Somosaguas Colonia de los Ángeles Colonia Jardín Dos Castillas Estación de Aravaca Pozuelo Oeste Prado de la Vega Prado del Rev Somosaguas Centro Somosaguas Sur

Light Railway -3 Boadilla Centro Cantabria Ciudad de la Imagen Ciudad del Cine Colonia Jardín Cocheras Ferial de Boadilla Infante Don Luís José Isbert Montepríncipe Nuevo Mundo Prado del Espino Puerta de Boadilla Retamares Sialo XXI Ventorro del Cano







MUNICIPAL BUS NETWORK (E.M.T). (SOURCE: MUNICIPAL TRANSPORT CORPORATION – E.M.T.)

All of the EMT fleet are low-floor buses, equipped with a tilt facility and ramp for wheelchair users. There is a button on the outside of the bus for activating the access ramp and grab bars to facilitate entry and exit of the vehicle. A variety of innovative measures to facilitate universal accessibility are continually being implemented, and these applies as much to the training of personnel as to the design of bus-stops and vehicles. The following is a list of the main accessibility features:

- enlargement of the central platform to facilitate the use of wheelchairs and baby carriages
- reserved seating for people with reduced mobility
- Braille-embossed stop request buttons
- audible information messages, played on buses and aimed at the visually impaired, which indicate next stop and line interchanges
- audible messages, played at bus-stops, which indicate the line and destination of the approaching bus
- non-slip and non-reflecting bus floors
- specially widened bus chairs

Telephone: 902 50 78 50

More information available at: www.emtmadrid.es







EUROTAXI (SOURCE: MUNICIPAL TAXI OFFICE)

A service providing specially equipped vehicles suitable for all manner of passengers, which preferentially serve the needs of the physically disabled and visually impaired. Their rates are identical to those of all other taxis.

Telephone: 91 547 86 00 / 91 547 82 00 / 902 47 82 00 /

010

More information available at: www.madrid.es

LONG DISTANCE AND SUBURBAN TRAINS (SOURCE: RENFE)

LONG DISTANCE TRAIN

As well as with the modern high speed trains (AVE), many others are also equipped with places reserved for people with disabilities. In the case of a growing number of stations and trains, they are being refurbished to better fulfil the needs of people with disabilities. Simply request the RENFE customer care service for people with disabilities.

MADRID SUBURBAN TRAIN NETWORK

Lines C3 and C4 of the Madrid Suburban Train Network (Cercanías) are equipped with modern Civia trains, with special accessibility features such as adapted access and toilets, reserved places for people with reduced mobility, as well as audio and visual notifications. The larger stations with a number of lines passing through them have also implemented specialised improvements such as guide strips along the passageways which are used to guide the



visually impaired, a network of lifts, etc. especially the stations at Sol, Nuevos Ministerios, Atocha and Chamartín.

For more information, please contact ATENDO, the special service for people with disabilities on **902 24 05 05**; **91 774 40 40 www.adif.es www.renfe.com**

ADAPTED VEHICLE RENTALS

GRUPO LAMBEA

Puente Guadarrama, 2 28944 Fuenlabrada

Telephone: 902 47 47 48 / 902 47 47 50

Fax: 91 690 22 24 www.lambecar.com

ENCAMINO

Telephone: 91 521 59 10

Mobile: 600 385 604

encamino@encamino.es

www.encamino.es

VIAJES 2000 - ACCESSIBLE TRIPS

Paseo de la Castellana, 228-230

28046 Madrid

Telephone: 91 323 25 23

Customer Service: 902 10 72 43

Fax 91 314 03 07

accesibles.viajes@once.es www.viajes2000accesibles.es



ACCESSIBLE PUBLIC PARKING



Route 1

PARKING IN PLAZA CIBELES

There are 4 parking spaces reserved for people with reduced mobility (PRM) on basement level -1. They can be reached via a lift from Paseo de Recoletos.

PARKING IN CALLE SEVILLA

There are 18 parking spaces reserved for people with reduced mobility (PRM) on basement level -1. They can be reached via 2 lifts; one in Calle Sevilla, and the other in Calle de Alcalá.



Route 2

PARKING IN PLAZA DESCALZAS

There are 8 parking spaces reserved for people with reduced mobility (PRM) on basement level -1. They can be reached via a lift from Plaza de las Descalzas.





Route 3

PARKING IN PLAZA SANTA MARIA SOLEDAD TORRES ACOSTA

There are 12 parking spaces reserved for people with reduced mobility (PRM) on basement levels -1 and -2. They can be reached via a lift from the square itself.

PARKING IN PLAZA DE ESPAÑA

There are 30 parking spaces reserved for people with reduced mobility (PRM) on basement levels -1, -2 and -3. They can be reached via a lift from the square that connects basement level -1. Once there, there is another lift that connects basement levels -2 and -3.

PARKING CALLE ISABEL LA CATÓLICA

There are 4 parking spaces reserved for people with reduced mobility (PRM); one on basement level -1, and two on basement level -2. They can be reached via the lift located at no. 12, Calle Isabel La Católica, that connects basement level -2.





Route 4

PARKING IN PLAZA MAYOR

There are 14 parking spaces reserved for people with reduced mobility (PRM) on basement level -1. They can be reached via a chairlift, followed by a ramp at No. 35, Calle Mayor, through the archway.

PARKING IN PLAZA JACINTO BENAVENTE

There are 10 parking spaces reserved for people with reduced mobility (PRM) on basement levels -1, -2 and -3. They can be reached via a lift in the square itself that connects all levels

PARKING IN PLAZA DE LAS CORTES

There are 3 parking spaces reserved for people with reduced mobility (PRM) on basement level -1. They can be reached via a lift in the square itself that connects all levels.

PARKING IN PLAZA SANTA ANA

There are 4 parking spaces reserved for people with reduced mobility (PRM) on basement level -1. They can be reached via a lift in the square itself that connects the street to basement level -1.





Route 6

PARKING IN PLAZA DEL REY

There are 8 parking spaces reserved for people with reduced mobility (PRM) spread across the 4 levels of underground parking. They can be reached via a lift located at No. 8, Plaza del Rey, and connects all levels.

PARKING IN PLAZA VÁZQUEZ DE MELLA

There are 3 parking spaces reserved for people with reduced mobility (PRM) on basement level -1. They can be reached via a lift located at No. 4, Plaza Vázquez de Mella, and connects all levels.

PARKING IN PLAZA TRIBUNAL

There are 2 parking spaces reserved for people with reduced mobility (PRM) on basement level -1. They can be reached via a lift that connects all levels.



CARE-GIVER SERVICES

DIAPASÓN ASISTENCIAL

Calle Juan Ramón Jiménez 4-8 28036 Madrid

Telephone: 916335105

MADRID NORTE – HOME ASSISTANCE

Telephone: 91 344 96 11 / 91 519 93 43

EFORSAN – HOME ASSISTANCE

Telephone: 915347501

CUIDAR BIEN A LOS MAYORES S.L.

Calle San Maximiliano 47, No. 3

28017 Madrid

Telephone: 91 3611268

PERSONALIA

Calle Albacete, 3, 3rd floor

28027 Madrid

Telephone: 902 095 310 Ext.: 01831

GRUPO AEAD

Calle Gonzalez Sola, 4 Telephone: 913238570



HIRING AND PURCHASING OF SPECIALISED CARE SERVICES

LA CACHAVA

Calle Alicante, 16 28903 - Getafe (Madrid)

Telephone / Fax: 91 682 56 91

HIDELASA

Avenida de América, 35

28002 Madrid

Telephone: 912 990 800 - fax. 912 990 445

MUNDO DEPENDENCIA

Calle Maudes 15 (Glorieta Cuatro Caminos)

28003 Madrid

Telephone: 915547905

Avenida Menéndez Pelayo, 44

28007 Madrid

Telephone: 915021325

Calle Cartagena, 7

28028 Madrid

Telephone: 917131188

Paseo Castilla, 14

28921 – Alcorcón (Madrid)

Telephone: 916428542

410 <u>MADRID FOR ALL</u> <u>ACCESSIBLE TOURISM GUIDE</u> 411



Avenida López de Figueroa, 35 Alcalá de Henares (Madrid) Telephone: 918805566

S.C.I-LA BOUTIQUE DE LA SALUD

Avenida de España, 51 Majadahonda Shopping Centre, Establishment 20 28220 Madrid

Telephone: 916346637

MOVIELEVA S.L.

Calle Velázquez 59, 3rd floor 28001 Madrid

Telephone: 914354668

VÍA LIBRE

Calle Don Ramón de la Cruz, 38 28001 Madrid

Telephone: 911213006

ORTOPEDIA PLAZA

Calle Toledo, 60 28005 Madrid

Telephone: 913653836

ORTOCENTER, S.L - ORTHOPAEDIC CENTRE

Calle Blasco de Garay, 13

28015 Madrid

Telephone: 915492585



REPAIR WORKSHOPS AND TECHNICAL ASSISTANCE

MOVIELEVA S.L.

Calle Velázquez 59, 3rd floor 28001 Madrid

Telephone: 914354668

CLINICS AND HOSPITALS SPECIALISED IN TREATING PEOPLE WITH DISABILITIES

SANITAS CLINIC - LA MORALEJA

Avenida Francisco Pi y Maragall, 81 San Chinarro, Madrid Telephone: 915858021

MAPFRE QUAVITAE

Calle Francisco de Rojas, 8 28010 Madrid

Telephone: 902456585

GUADARRAMA HOSPITAL – PATIENT CARE UNIT

Paseo Molino del Rey, 2 28440 Guadarrama (Madrid) Telephone: 91 856 20 00

Fax 91 856 20 57



LESCER – CENTRE FOR THE TREATMENT OF BRAIN DAMAGE

Avenida Fuentelarreina, 12 28035 Madrid Telephone / Fax 91 739 81 42

CEADAC - NATIONAL CENTRE FOR THE TREAT-MENT OF BRAIN INJURIES

Calle Río Bullaque, 1 - 28034 Madrid

Telephone: 34 917 355 190

Fax 34 917 364 670

FREMAP - MAJADAHONDA

Carretera Pozuelo (M-515) 61

28220 Majadahonda

Telephone: 916 26 58 63

EMERGENCY TELEPHONE NUMBERS FOR MADRID

MAIN EMERGENCY NUMBER: 112

AMBULANCES,

EMERGENCY MEDICAL HEALTHCARE:

SAMUR – CIVIL PROTECTION: 092

INSALUD EMERGENCIES: 061

RED CROSS EMERGENCIES: 91 522 22 22

web: www.cruzroja.es

RED CROSS INTOXICATIONS: 91 562 04 20

web: www.mju.es/toxicologia/



RED CROSS AMBULANCES: 91 335 45 45

web: www.cruzroja.es
24 HOUR PHARMACIES

www.canaldefarmacia.com or call 098

MADRID POLICE

NATIONAL POLICE FORCE: 091 web: www.mir.es/policia

MUNICIPAL POLICE: 092

GUARDIA CIVIL: 062 web: www.guardiacivil.org

MADRID FIRE BRIGADE

MADRID AND MÓSTOLES: 080 COMMUNITY OF MADRID: 085

MADRID CITY HALL INFORMATION LINE: 010

COMMUNITY OF MADRID INFORMATION LINE: 012

ENTITIES RELATED TO ACCESSIBLE TOURISM

PREDIF - SPANISH REPRESENTATIVE PLATFORM FOR THE PHYSICALLY DISABLED

Avenida Doctor García Tapia, 129. Establishment 5.

28030 Madrid

Telephone: 91 371 52 94

Fax 91 301 61 20 www.madrid.org

414 <u>MADRID FOR ALL</u> 415



Since 2002, PREDIF has been developing an Accessible Tourism Programme, the main aim of which is to assist with the normalization of tourism for people with disabilities. Along these same lines, it has been working to improve accessibility within the tourism infrastructure, publishing accurate and useful information for people with disabilities about tourism resources, training personnel from the tourism sector on customer care for people with special needs. PREDIF has been collaborating with the Madrid Tourist Board since 2004 in the publishing of this guide (Editions 1 through 6)

MADRID FOR ALI

TURISMO @ POLIBEA

Ronda de la Avutarda, 3 28043 Madrid

Telephone: 91 759 53 72

Fax 91 759 53 72

turismo@polibea.com

www.polibeaturismo.com

VIAJES 2000 - ACCESSIBLE

Paseo de la Castellana, 228-230

28046 Madrid

Telephone: 91 323 25 23

Customer care line: 902 10 72 43

Fax 91 314 03 07

accesibles.viajes@once.es www.viajes2000accesibles.es



UNIVERSAL ACCESSIBILITY: "The conditions which environments or surroundings, procedures, goods, products and services, as well as objects, instruments, tools and devices must meet in order to be comprehensible, functional and practical for all people in the safest, most convenient and self-sufficient and natural way possible. It presupposes the idea of 'Design for All' and is understood to be without prejudice to any reasonable adjustments that might have to be made." LAW 51/2003, Section 2.C¹

DESIGN FOR ALL: "An activity which, from its very inception, ensures that the concept and design of environments or surroundings, procedures, materials, products, services, objects, instruments, devices and tools, whatever their format, can be used by as many people as possible." LAW 51/2003, Section 2.C

BARRIERS: Referring to barriers, obstacles or obstructions, either temporary or permanent, which hinder or impede the freedom of movement, access, circulation, the carrying out tasks and the interaction of a person with their immediate environment or with other people. Any obstacle which impedes or limits personal self-sufficiency. (ONCE²)

IMPAIRMENTS: The direct external symptoms of the consequences of illness, which manifest themselves both in

¹LAW 51/2003, of December 2, on equal opportunities, non-discrimination and universal accessibility for people with disabilities. Section 2.C.

²ONCE, National Organisation for the Blind.



the body's organs and in their functions. Psychological consequences are included in this definition. (ICIDH 1980³)

DISABILITY: The objectification of the impairment of a person with a direct effect on their capacity to perform activities considered normal for their particular characteristics (age, gender, etc.). The disability could be of a permanent or transitory nature depending on its specific cause. (ICIDH 1980)

HANDICAP: The associated problems caused to a person through the consequences of an illness, manifested through the deficiency and / or disability, and which affect that person in the performance of their role in society. The handicap fosters a disadvantageous situation which limits or impedes the person's personal development on an equal footing with others in the community in which they live. (ICIDH 1980)

The terms Impairments, Disabilities and Handicaps continue to be used but do not correspond to the most recent classification made by the WHO, in its International Classification of Functioning, Disability and Health (ICF), published in 2001. The previously cited terms were eliminated from this classification.



According to the ICF, "The functioning and the disability of a person is the result of the dynamic interaction between their health characteristics (illnesses, disorders, injuries, trauma) and contextual factors which include individual life situations and environmental factors. The characteristics of their surroundings, the social context and individual or collective attitudes either act as a facilitator for them, or as an obstacle."

HEARING DISABILITY: Deafness as a disability refers to the loss or abnormality of an anatomical or physiological function of the auditory system, the direct consequence of which is a hearing disability, which by extension, implies a lack of access to the spoken language.

Depending on the age of the sufferer at which the hearing loss occurs, and on its type and severity, the consequences on the sufferers' communicative and linguistic development may vary, and will have a bearing on any auditory prosthesis and / or type of rehabilitative treatment required so that the sufferer of the hearing disability can develop their cognitive, communicative and linguistic capacity and abilities in the easiest and most natural way. FIAPAS⁴.

³ ICIDH, International Classification of Impairments, Disabilities and Handicaps published by the WHO (World Health Organisation) on a trial basis in 1980.

⁴ FIAPAS, Spanish Confederation of Families of the Deaf



PHYSICAL DISABILITY: A marked decrease in the ability to move one or several parts of the body. It could refer to reduced mobility, lack of coordination, muscle tone or balance disorders. Consequences include a limited ability to move, limited powers of reach or elevation, lack of balance and / or reduced manual dexterity. (PREDIF⁵)

VISUAL DISABILITY: Blindness is considered to be a total absence or minimal perception of light, which impedes one's ability to function.

People with visual deficiency are those who, though they have suffered a significant decrease in their eye-sight, still have sufficient vision to see light, using it to guide them and for functional purposes (meeting of experts in Uppsala, Sweden).

The concept of people with visual deficiency refers to those who, with the best visual correction possible, can see or distinguish, albeit with great difficulty, objects that are in very close proximity. Some can read print when it is of a sufficient size and clarity, but, in general, only with considerable effort and with the help of special aids.



In other circles, it is defined as the ability to identify objects located immediately ahead (central vision loss) or rather detect them when they are located to the side, either above or below their line of vision (peripheral vision loss) (ONCE).

MENTAL DISABILITY: According to the AAMR's definition, people with mental disabilities are those who can be characterized as possessing a mental functionality significantly lower than the average, who are limited in two or more of the following adaptation skills: communication, self-care, home life, social skills, use of the community, self-determination, health and safety, functioning academic level, recreational activities and work. (AAMR⁶)

TRANSFER: A term used to define the act when a wheel-chair users attempts to move from the chair to another place, such as a bed, toilet or vice versa. (PREDIF)

⁵ PREDIF - Spanish Representative Platform for the Physically Disabled

⁶ AAMR: American Association on Mental Retardation



PLAZA MAYOR TOURIST CENTER

Plaza Mayor 27, 28012 Madrid Tel: +34 91 454 44 10

Metro: Sol/Ópera turismo@esmadrid.com +info: www.esmadrid.com/en